

How Borland's Three New Holiday Packs Will Fill Your Stocking Without Emptying Your Piggybank.

Three special packs with dazzling discounts that will help get you into a Holiday mood. You can get some of Turbo, most of Turbo, or all of Turbo-including the two newest members of the Turbo family, Turbo GameWorks™ and Turbo Editor Toolbox™ You also get our unmatched 60day money-back guarantee, quality products that aren't copy-protected. TURBO NEW PACK You get the two exciting new members of the Turbo Pascal family, • TURBO GAMEWORKS, Chess, Bridge, and Go-Moku, complete with source code and a 200page manual. • TURBO EDITOR TOOLBOX, all the building blocks to make your own editors and word processors, complete with source code and a 200-page manual. TURBO HOLIDAY PACK You get all three of the Turbo family classics for only \$125.00 (about a 30% discount). Turbo Pascal 3.0 and Turbo Tutor and Turbo Data-Base Toolbox-all for just \$125.00. TURBO PASCAL combines the fastest Pascal compiler with an integrated develop-

Our new Turbo GameWorks offers games you can play and replay without Turbo Pascal or revise and rewrite with Turbo Pascal 3.0. We give you the source code, the manual, the diskettes and the competitive edge. Chess, Bridge and Go-Moku. State-of-the-art games that let you be player, referee, and rules committee all at once because you have the Turbo Pascal source code. Learn exactly how the games are made-so you can go off and make your own. And Turbo GameWorks is the only quality

TURBO GAMEWORKS

TURBO EDITOR **TOOLBOX**

buy the Turbo New Pack.)

game you can buy that is not copy-protected.

Sold separately, only \$69.95. (Just \$47.50 if you

\$69.95.

Build your own word processor-for only \$69.95! You get ready-to-compile source code, a fullfeatured word processor that looks and acts like WordStar™, and a 200-page manual that tells you how to integrate the editor procedures and functions into your programs. With Turbo Editor Toolbox you can have the best of all word processors. You can make WordStar behave like Multi-Mate. Support windows just like Microsoft's Word. And do it as fast as

WordPerfect does it. Incorporate your new 'hybrids'' into your programs to achieve incredible control and power. Sold separately, only \$69.95. (If you buy the Turbo New Pack, the price drops to just \$47.50.)

NOT ROPYARIOTEGIED

to-run installation program that lets you forget about

Access, Turbo Sort, and GINST, which generates a ready-

adapting your software to specific terminals. TURBO HOLIDAY JUMBO PACK

source code for all program examples on diskette.

 TURBO DATABASE TOOLBOX offers three problemsolving modules for your Turbo Pascal programs: Turbo

This is it-the whole thing, the entire Turbo family including its two newest members. You get:

- Turbo Pascal
- Turbo Graphix Toolbox
- Turbo Tutor
- Turbo DataBase Toolbox
- Turbo GameWorks NEW!

ment environment.

TURBO TUTOR teaches you step-by-step

how to use Turbo Pascal with commented

Turbo Editor Toolbox

and you pay only \$245.00 for all six! Which means that you're getting everything at only about \$40 a piece. Quite a holiday deal. (And if you already own one or several members of the Turbo family, be creative-nothing can stop you from buying the Jumbo Pack, picking out the ones you already have and giving the rest as holiday gifts to family and friends. At these prices you can afford to give to others and to yourself.) Speaking of Holidays, this offer lasts until March 31, 1986. (At Borland, we like to make the Holidays last.)



4585 Scotts Valley Drive, Scotts Valley CA 95066 Phone (408) 438-8400 Telex 172373

Copyright 1985 Borland International BI-1017

Turbo Pascal and Turbo Tinor are registered trademarks and Turbo DataBase Toobbox, Turbo Graphix Toolbox, Turbo Editor Toolbox, Turbo GameWorks, and MicroStar are trademarks of Borland International, Inc. WordStar is a trademark of MicroFoo International Corp. Midt-Mate is a trademark of Midtimate International Corp. Microsoft is a registered trademark and Word is a trademark of Microsoft Corp. WordFerfect is a trademark of Satellite Software International.

	H Decl	S	
Holiday G	iff Pack	-I-CTM	OTEOTED.
Honday	gamewa		
Turbo Co & Turbo Eo	lift Pack SameWo Litor Too	1100).	order by
& Turbo Eo	Call (800) 556-2283 for	or the dealer nearest years) 742-1133.	Quantity
& Turbo Eo Available at better dealers nationwi Credit Card	de. Call (800) 255-8008, CA (C	+ Holiday Pack	\$125.00 — \$95.00 —
		- Into tra	\$109.90
holiday packs include an upgrade pon for both options so you get BCD 8087 support for \$39.95 (regularly		Pascal w/8087	\$109.90
8087 support to 5,00). 5,00). refully describe your computer system!	*Gift Pack Offers Last	Pascal w/8087 tare	\$54.95 ——— \$54.95 ———
		Turbo Grapriix	\$34.95 \$69.95
use: — PC-DOS — CPIM-86	1986	Turbo Editor	\$69.95
a computer's name and		These prices include	ers add \$ 10 per pro-
The disk size I use is: 3½° □ 5¼° □		cities. All lots of duct ordered. Amount: (CA add 6% tax)	Deak Dr
		- mont VISA MO	Cueck
Name:Shipping Address:		Credit Card Expiration Date:	
		Card#	

and Turbo GameWorks and true-compatibles

MICRO CORNUCOPIA

P.O. Box 223

Bend, Oregon 97709 503-382-5060 Orders Only 503-382-8048 Tech. 9 - Noon

Editor & Publisher David J. Thompson

Operations & Advertising
David Pogue

Associate Editors
Rebecca Ozrelic Gary Entsminger

AccountingSandra Thompson

Graphic DesignCraig Lannes

Graphic Production Tracey Anthony

Technical Department

Bruce Berryhill

Larry Fogg

Staff Assistants

Dorcas Dsenis Laura Pendley Cary Gatton Renee Katter

MICRO CORNUCOPIA supports systems programming languages and builders of single board and S-100 systems.

Application to mail at second class postage rates is pending at Bend, OR 97701 and additional entries. Published bimonthly by Micro Cornucopia Inc., 155 NW Hawthorne, Bend, OR 97701. POSTMASTER: Send address changes to Micro Cornucopia, PO Box 223, Bend, OR 97709.

SUBSCRIPTION RATES:

SUBSCRIPTION RATES:	
1 yr. (2nd Class)	\$16.00
1 yr. (Canada & Mexico)	\$22.00
1 yr. (Other foreign)	\$30.00
Make all orders payable in U.	S. funds on a
U.S. bank, please.	

ADVERTISING RATES: Available on request (call Alice Holbrow).

CHANGE OF ADDRESS: Please send your old label and new address.

SOFTWARE, HARDWARE, AND BOOK VENDORS: We would very much like to review your software, Single Board, and S-100 products. Send materials to the Review Department, Micro Cornucopia.


Copyright 1985 by Micro Cornucopia Inc. All rights reserved ISSN 0747-587X

MICRO CORNUCOPIA

Dec-Jan 1986

The Micro Technical Journal

No. 27



Gary had just hung up the phone when he looked over at me and chuckled. The caller had asked about the DSI-32 board.

"How did we like it?" Gary told him that we loved it, that it's very easy to use, very fast, really neat.

"What are we most excited about?" the caller asked. Gary replied that right now we're really up on our new XT clones. I mean clones: 4.77MHz, 8088, two 360K drives, IBM look-alike cabinet, color and B&W graphics, sound, the works.

There was a pause at the other end (I'd pause, too). Then Gary added that last month we were just as excited about the DSI board.

Before you conclude that we've gone totally off the deep end (it's really not such a bad place) let me explain.

Really Cheap Vs. Sorta Cheap

I've been doing some nosing around after hearing rumors that the cheap IBM look-alike systems advertised in Byte and Computer Shopper, etc. are being put together out of very inexpensive Taiwanese boards. I found a

number of small outfits (one or twoperson garage operations) that were assembling these systems and then selling them for \$800 to \$900 to computer stores. These systems are currently being sold retail for \$1200 to \$1300.

Searching For A Source

I asked these garage operators how I could contact the importers or distributors. The silence was deafening. It was obvious that if they could limit access to this information, they could keep their market. Locate the sources, or at least someone willing to live with a reasonable markup, and I could put together a complete PC for \$500 to \$700.

I knew that the assembly was a simple matter of bolting down the compatible motherboard in the compatible cabinet, plugging in the compatible power supply connector and the compatible I/O and graphics cards, connecting up the compatible drives, and I'd be done. It should take less than an hour (it did). The most difficult part was figuring out which boards I needed (there are zillions to choose from).

I spent a number of hours on the phone poking around, trying to connect up to this inner circle. A number of builders I talked to were paying too much, \$1000 to build a system. Not cheap enough.

(continued on page 86)

Regular Features

Columns	On Your Own79
The S-100 Bus10	Technical Tips84
In the Public Domain 13	
C'ing Clearly18	
Xerox 820 Column 29	Future Tense
86 World39	Tidbits95
Kaypro Column 45	Cube Root Function99
Pascal Procedures61	

LETTERS

Last Computer

Your editorial in Issue 26 was something I could readily identify with. I, too, feel the need to grow beyond my humble Z80 beginnings. For months I have been scanning the magazines, preparing to buy "my last computer." I also share your apathy toward MSDOS, the IBM PC, and its clone legions. No warm fuzzies whatsoever.

I'm unhappy about the dearth of information about other processors, operating systems, and languages. Where are the reviews and benchmarks of systems running UNIX, Psystems, or OS-9? PC clones are certainly cheap, but would a little more money buy a much more useful, powerful, longterm investment? There's loads of literature floating around, but where are the hard facts?

I'd like to share my opinions concerning various processors and operating systems touched on in your editorial.

I like the Definicon 32032 board, but I'm not keen about the fact that software development retains the essential personality of MS-DOS. The board provides a lot of raw power, but its fatal flaw is the lack of a real operating system on the 32032 side of the interface. As other 32032 boards are developed (as I am sure there are and will be) there will not be any clear way for software to be shared between a new board and the DSI-32. I think it unlikely that anyone besides Green Hills will provide significant software in Definicon/MS-DOS/32032 format. Software distribution for non-Intel processors is bad enough without introducing another kludge format.

Turning to the 68000, I find that operating systems and languages do exist, but they don't seem to pop up much in reviews or literature. In the search for My Last Computer, I have dismissed CP/M68K, since it offers me virtually no features that aren't present in CP/M 80.

I am intrigued by the Amiga. I especially like the multitasking nature of its software, but I am annoyed that they came out with their own non-standard DOS.

I want many of the features of

UNIX: the multitasking, the pipes, the shell, and the directory structure, to name a few. I've had some experience with Coherent, a UNIX look-alike, and I liked it a lot for software development.

68000 UNIX is only available on very expensive S-100 systems and the AT&T Unix PC; even with a university discount the AT&T tops \$4000. The literature that I've read on the AT&T also suggests that it is almost worthless unless you substitute the 20 megabyte hard disk for the standard 10 meg.

UNIX is not easy to update or customize: if you have the source you are generally expected to maintain it yourself, and if you don't have the source you can't change it.

I am seriously considering OS-9/68K. I like everything about it. It is UNIX-like, meaning that it has multitasking and hierarchical directories, as well as all the other essential Unix characteristics. It is modular (you can tinker with it).

It has better real-time capabilities than UNIX. OS-9 has well-defined disk formats across different hardware systems, and is compact enough to be run on systems with only floppy disks. It appears to be supported by a fair number of software vendors, and many of these have already had success supporting the 8-bit version of OS-9.

What are the drawbacks of OS-9/68K? It is a relatively new product, and while it is popular in VME bus systems, not too many low-cost 68000 systems exist to take advantage of it. It also lacks some of the more esoteric UNIX utilities: lex, yacc, etc.

I don't share your emphasis on sound and graphics. I think that the necessary graphics software standards exist, and that new computers and software should be adhering to the standards.

Kurt Liebezeit 505 W. Springfield Ave. Champaign IL 61820

Editor's note:

If you're really serious about buying a last computer, then I'm not sure what to

suggest except that you make sure it's expandable.

Trevor is madly working on UNIX for the 32032 — should be ready any time now. The Amiga will be fairly cheap (if it ever shows up) but probably won't be super cheap because the custom operating system and custom ICs will make it difficult to copy.

As for OS-9 68000, I agree that it's one of the more interesting UNIX type operating systems. However, it needs a very popular system to carry it to glory, and that system will have to have excellent graphics to be successful (just as MS-DOS rode the PC to fame and fortune).

Graphics and sound have become vital, in my opinion. Once users have them they don't want to be without them (especially if there is lots of software support). As for graphics standards, no generic style graphics standard has become popular.

Gem looked interesting because it defined the graphics environment and because it worked very much like the MAC. Unfortunately, it worked too much like the MAC, and Apple sued. DR is now rewriting Gem.

I still think that the Amiga's combination of power, graphics, sound, and speed make it the heir apparent to the PC. (Go ahead, Commodore, prove me wrong!)

Issue 25 Input

In Technical Tips, Turner Caldwell shows that he really believes in doing things the hard way. Maybe I'm off base, but it seems that removing the 6 or 8 screws to change jumper settings would be a whole lot easier than building or modifying a circuit. Since we configured our 8 keyboards, they give an absolutely beautiful upper case/lower case with 8 bit output. (Our keyboards require -12V.)

Merely unscrew the board (they're sturdy), use a small screwdriver to remove jumpers (they're not sol-

LETTERS

dered), and relocate to this configuration.

The 113 key keyboard by Micro-Switch is available from Cascade Electronics

Steve Wells 3211 NE 55th Kansas City MO 64119 (816) 455-2598

Patching WordStar

I updated my Kaypro II (pre-83) to a Kaypro 4 and installed your Pro-8 monitor ROM. I also installed two Mitsubishi 4851 DDDS floppies. WOW, what a difference! Your instructions were great and everything works as advertised. The Mitsi floppies plugged right in. No modifications were necessary — even the screw holes fit. The screen print function on the Pro-8 is great. Now I can print the menus of my programs to study at a later time and it works great with WordStar.

I had one little problem. That was with WordStar 3.0. When WS was booted, a cursor would appear that was different than the CP/M cursor. It came up as a flashing "[", no matter what the cursor was set in CP/M using Config83.COM.

The solution I found was to patch WordStar 3.0 at location 0292 (Trmini) with 01 1A 00 00 00 00 00 00 00. Now I can change my WS cursor at will by using Config83.COM.

One more thing. I was worried about transferring my files from SSDD floppies to DSDD. I was very pleasantly surprised to find that the Pro-8 monitor chip will automatically read or write either SSDD or DSDD, depending on which disk is booted. I love it!

Bob Cabler 610 S. 6th Ave. Yuma AZ 85364

Editor's note:

You wouldn't have an extra set of compatible screw holes, would you, Bob? We've got a couple of systems here we're going to have to drill, otherwise.

This 'n That

I've just finished the 5MHz, Pro-8 and Plus 4 upgrades, and I have a few comments that may help others. Buying drives from Payload Computer Services in Texas removed the anxiety from what I often call "the mail ordeal." Payload had Mitsubishi quads (4853) in stock, and had them to me in four days with minimal shipping charges. The price per quad of \$140 is competitive, and Payload gives great service and phone support. They advertise in Computer Shopper.

I really appreciated the drilling diagram in Issue 21. Apparently the threads in the drive cases are softer than those on the 3 mm bolts included with mine, as trying to thread the bolt at a slight angle when the holes were a touch out of alignment resulted in stripping. The solution, of course, is to mount the drives with the bottom of the casing loose so there's some slop to let you get the holes aligned just right.

Another Computer Shopper discovery: The Arnold Co., also in Texas, sells Y-adapter kits for drive power chaining for \$3.75 each. It's nice to have some wiring work that can be done in advance, leaving only a plugin when you're finishing the installation. You need one per added drive.

Last but not least. I'm still amazed about this one. If any of your readers have trouble with the MOVCPM-63K process or normal sysgening, I recommend answering the source drive prompt in sysgen with a drive designation rather than carriage return. My version of Sysgen (from the updates that Kaypro released in mid-1983 with Perfect Writer 1.20) also includes the "Source drive name (or return to skip)" prompt, but I had never skipped before. Just as well, because this version apparently creates a track that sends the system south on a cold boot - and leaves it there - unless you answer the question with a drive letter. If a dealer hadn't mentioned it, I'd still be wondering whether the drives or my soldering were acting up. Loren Marshall

1705 Bartlett Dr.

Anchorage AK 99507

Editor's note:

You always answer the ''source drive name'' question with a drive (usually A) when SYSGENing unless you have purposely placed the system in memory using MOVCPM or DDT immediately before running SYSGEN. (Otherwise, SYSGEN is putting whatever garbage is in memory onto the system tracks.)

Quiet Drive Access

Many thanks for sending me "Notes On 3 ms Step Rate." Before I made your suggested modifications, the stepper motors in my Shugart 465 quad density drives in my Kaypro 8-84 were rasping and squawking loudly as they accessed the disk, apparently at the speed of 6 ms. Lubricating the rail did nothing.


Piggybacking a 74LS157 to the U60 and following the rest of your instructions to the letter changed the stepper motor speed, quieted the drives to a whisper, and kept the drives — at least to this point — working perfectly. Jim Ballard

10614 32nd Dr. SE Everett WA 98204

Bulletin Board Notice

The Cleveland County bulletin board, located in Shelby, NC, is a general BBS on line 24 hours per day 7 days per week, and is free to callers. The 45 different sections serve S-100, CP/M, UNIX/ZENIX, etc., and users can chat with Willard (artificial intelligence). Call (704) 482-8012.

Dan Wise, SYSOP Rt. 2 Box 914 Woodbridge Kings Mountain NC 28086



The New NEC Microprocessors -8080, 8086, Or 8088?

By Randy Davis

Rt 5 Box 107K Greenville TX 75401 214-454-2426

Suppose you're a microcomputer chip design engineer working on a new family of microprocessors which need to be pin compatible with, but faster than, the 8086 family of microprocessors. And let's say that near the end of the design process you discover you still have quite a bit of space left in your microcode area. What do you do with the extra space?

First, you include the 186 extensions to the 8086 instruction set. But you still have room, so you add a few bit and BCD oriented instructions (since the absence of these was a complaint with the 8086's original instruction set). Unfortunately, you still have room, a little microcode space. So (as a joke maybe) you add the entire instruction set of another microprocessor! (Nothing fancy, just the 8080.)

Clever you and clever NEC (Nippon Electric Corporation) to solve the space problem just this way when they designed the first two members of their new line of microprocessors, the V-Series. (NEC intends to release the V40 and V50, 16/32 bit processors, and the V60, a super 32-bitter, in the future).

The V20 and V30, are pin compatible replacements for the 8088 and 8086, respectively, with the following improvements —

- 1. Fewer clock cycles for many instructions.
- 2. Inclusion of the 186 instruction extensions.
- 3. Addition of bit and BCD oriented instructions.
- 4. Addition of a new repeat prefix.
- 5. Support for NEC's 8087 replacement to be introduced later.
- 6. Inclusion of an 8080 mode, under which the chip executes the entire 8080 instruction set.

The Entire 8080 Instruction Set?

Yes, the entire 8080 instruction set, and here's how it works. Modern microprocessors are designed as microcoded machines. That means that their hardware understands a very tiny set of instructions. Microcode translates the standard object code instructions in a .COM or .EXE file into the simpler instructions that the hardware

understands. Thus a simple hardware design plus some fancy microcode can understand any set of instructions.

Each microcode instruction executes in some base cycle (time). For instructions, the base unit is the CPU clock cycle. For memory fetches the base unit is the bus cycle, which is four cycles of the CPU clock.

Simple instructions such as move register to register and simple operations between registers execute in a scant two to four clock cycles. Instructions which involve external memory take a much larger number of clock cycles.

For example, moving register data to memory requires 12 to 23 clock cycles depending on addressing mode used and whether the processor is a 16-bit bussed 8086 or an 8-bit bussed 8088. The longest instructions, the multiply and divide, may take more than 100 cycles in both the 8086 and 8088.

Because of improvements in the art of chip manufacture the designers of the V-Series processors are able to include extra hardware which the 8086 family of processors doesn't have, such as an effective address generator circuit, extra internal registers, and a second internal data bus.

These internal architectural improvements make the microcoding of many of the instructions more efficient — most notably the multiply and divide. Thus, at the same clock speed, the V20 operates between 5 and 30 percent faster than the 8088 and the V30 is between 10 and 40 percent faster than the 8086. The increase depends on the instruction mix.

So how do you add a whole new instruction set without getting confused?

The V-Series processor uses two status register bits that were unused in the 8088/86. When one of these bits, the emulation flag, is set, the chip is in native mode and executes its "normal" 8086-like instructions. (In the original 8086, this flag bit is permanently set to 1.) But when the flag is cleared, a different set of microcode which processes 8080 instructions is given control and the chip enters "emulation mode."

Why 8080?

The 8086 processor family was designed as a replacement for the 8080/85 family. In order to ease the transition for programmers of the 8080/85, many of its structural details were made similar. Also, the 8080's instruction set is fairly simple, mostly owing to the hardware limitations of the day when the chip was designed. So it was easy for the NEC chip designers to add the 8080 instruction set to hardware originally designed for the 8086s.

Unfortunately, the V-Series microprocessors do not include the Z80 extensions. The Z80 was not designed by the same company as the 8080 and 8086 families and, therefore, the 8086 does not reflect the Z80 improvements to the basic 8080 instruction set. This probably increased the difficulty of implementing these additions on the V-Series hardware beyond the amount of free microcode space available.

(Editor's note: It turns out that the Z80 was designed at Intel, but the Z80 design team left when the company decided not to market the chip. Thus Zilog was formed. The Z80 has a much larger instruction set than the 8080 which is probably why the emulators don't support it yet.)

CP/M Under MS-DOS

Since the V-Series processors are pin compatible replacements, they can be inserted into any machine which uses one of the 8086 family processors, most notably the IBM PC and its many clones. Use of this chip adds the already noted modest advantages of speed and instruction set to the PC.

But to the owner of a CP/M computer who has resisted purchasing a PC clone (because it wouldn't run his large library of CP/M programs) and to the owner of a PC who would like access to this large base of CP/M programs, adding a V-Series processor, with its 8080 mode, opens the PC family of machines to the CP/M family of software.

Of course, even with the V20 or V30, MS-DOS machines need a little software help to run CP/M programs. Two such help packages are GFI's

EMULATOR and MicroSolutions' UN-IDOS. These two products take very different approaches and bear closer examination; however, both CP/M emulators have the following properties in common.

Both emulators must present a system interface which looks like CP/M to the 8080 program. In practice this means the emulator must initialize a program's PSP area properly and properly handle BDOS and BIOS calls. Code which doesn't use system calls (i.e., talks directly to ROMs or ports) won't run.

BDOS Calls

The handling of the BDOS calls is straightforward. MS-DOS 1.0 was modeled directly after CP/M to minimize the difficulty software houses would have in translating their programs from CP/M over to the new environment. Although MS-DOS 2.x introduced a new set of Unix-like system calls which were easier to use, the originals were retained for compatibility. Thus, almost all CP/M BDOS calls can be executed by setting up the registers properly and calling the corresponding MS-DOS system calls.

BIOS Calls

Handling the BIOS calls is slightly more complicated, since IBM didn't feel obliged to pattern its BIOS calls after those of CP/M. However, the CP/M calls aren't difficult and can generally be mimicked by one or more of the ROM BIOS entry points.

One problem arises because of the slightly different philosophies of the two operating systems. For example, CP/M doesn't keep date and time stamps, while MS-DOS doesn't load a disk with Control-C. These functions can almost always be handled at the BDOS level by either ignoring the call and/or returning some default value (such as Jan 1, 1980 for the time/date stamp and logging all drives in permanently).

At the BIOS call level, it isn't quite as easy since these are more hardware oriented. Calls which cannot be emulated are trapped by the BIOS and BDOS handlers and generate a mes-

sage and an immediate exit from the program.

Other differences cause no problems at all. Even though CP/M doesn't support path names, for example, CP/M programs can be run out of subdirectories since MS-DOS assumes the current path for filenames if none is provided. Most of the improvements of MS-DOS are available to the CP/M program when run under emulation. One exception is redirection: the original MS-DOS system calls do not support redirection and it is, therefore, not available to CP/M programs.

May We Interrupt?

No matter what mode the V20/V30 is in, it always reverts to native ('8086') mode to service a hardware interrupt. Since disk accessories, spoolers, and the like run off the interrupts, these work properly with CP/M programs running under emulation.

For example, in the middle of running MicroPro's CP/M WordStar from a RAM disk, you're free to bring up a SideKick window. Neither SideKick nor the RAM disk does anything to diminish your 63K TPA. You should be able to do all this as a task under a multi-tasker such as MicroSoft's Windows with 8086 programs running concurrently in the other grounds.

GFI Emulation

EMULATOR from GFI Electronics, 1800 Avalon, Olathe, KS 66062, 913-829-0157, retails for \$49.95 and isn't copy protected. Besides several support programs for the V-Series processor, the EMULATOR disk contains a menu driven installation program.

You are left to your own devices for getting CPM .COM files onto an MS-DOS format disk. Once the programs are transferred to the MS-DOS formatted media, you run the installation program, which installs a header onto the beginning of each CP/M program. This process generates new .COM files which are executable on a V-Series equipped machine.

An MS-DOS loader loads both the CP/M program and the prefix code into memory. It then passes control to the prefix program. This preliminary

code first checks to make sure the host processor is indeed a V-Series model; if not, an error message is generated and execution stops.

The code then calculates the beginning of the CP/M program area, sets up the BIOS jump table at the very top of the 64K CP/M area and a PSP in the first 100 bytes. Then it sets up jumps to the BDOS and BIOS code handlers at address 0 and 5. All of the BDOS and BIOS handlers point back to the prefix code, which handles the system calls in native mode. This allows for a TPA (transient program area) of 63K+.

UNIDOS Emulation

The CP/M package UNIDOS from MicroSolutions (125 S. Fourth St., De-Kalb, IL 60115, 815-756-3411) has a somewhat different approach.

If you have Uniform, it lets you reconfigure one of your floppy drives to almost any CP/M format. (limited by the floppy controller).

For example, if I install drive B as an Osborne SSDD, then it looks like an MS-DOS drive when I call drive B, but it pretends to be an Osborne drive when I ask for drive D.

The \$69.95 UNIDOS package (Uniform sells for another \$69.95) is installed by invoking it from the command line or from the AUTOEXEC.BAT file before you intend to run the CP/M program. UNIDOS can work with or without Uniform, but without it it's like EMULATOR — you must figure out some way to get the .COM file onto an MS-DOS disk.

Once you've converted the file to MS-DOS format (via Uniform, Media Master, or a serial connection between your CP/M machine and the PC) you need to change the extension from .COM to .CPM before UNIDOS will run the program.

Then you can execute the program by entering its name, just as if it were a .COM file. After MS-DOS looks and doesn't find a .COM or .EXE file of the specified name, UNIDOS takes over and looks for the .CPM file, executing it as a CP/M program.

(continued next page)

(continued from page 5)

A Nice Mesh

UNIDOS meshes nicely with Uniform, if you install Uniform before installing UNIDOS. Together they form a powerful, albeit somewhat pricey, combination.

Using the previous Osborne example, if I access drive D, Uniform handles the format conversions so my MS-DOS operating system thinks the disk is one of its own.

Now, if I execute a .COM file off that Osborne disk, UNIDOS, seeing that drive D is an Osborne format disk, assumes that the .COM file is a CP/M executable file and executes it under emulation. Therefore, with both products installed I can run MS-DOS programs off an MS-DOS format disk in drive A and CP/M programs off a CP/M formatted disk in drive B (D) on the same machine.

Also, UNIDOS has the added capability of running Z80 programs. When told that the .CPM file contains Z80 instructions, it executes the CP/M program by running a software emulator program (it also runs all CP/M programs this way when executed on a non-V20/30 processor). Although this may sound like an advantage, the resulting execution is so slow it's almost worthless.

UNIDOS Terminal Emulation

UDRIVER converts screen output from that intended for a CP/M terminal to either the PC's monochrome or color graphics screen. The number of screens that UDRIVER can emulate is much smaller than the number of disk formats Uniform can handle, but the list includes many of the standards (such as VT100, Televideo, etc.).

Fast?

How fast do the V20 and V30 processors run in emulation mode?

First, note that since the 8080 is an 8-bit CPU, CP/M code is 8-bit oriented and the V30 doesn't have much of an advantage over the 8-bit bussed V20 (at least in emulation mode).

I compared the IBM PC running at a standard 4.77MHz to an Osborne 1 with a Z80 microprocessor running at 4MHz. Both were equipped with dou-

ble density drives, although the Osborne's were single sided. I tried several programs typical of the ones I assumed an average user would run, using both GFI's EMULATOR and MicroSolutions' UNIDOS.

UNIDOS was run both by itself from MS-DOS formatted disks and with Uniform from Osborne formatted disks. To compare V20 performance with software CP/M emulators, I also ran UNIDOS in interpretive mode, where it doesn't make use of the V20's 8080 capabilities. The results of these benchmarks appear in Table 1.

Notice that in the empty loop and the Fibonnaci benchmark, where only CPU speed is important, all three emulation modes ran at the same speed and slightly faster than the Osborne. In the screen output benchmark, the Osborne outperformed UNIDOS slightly, with EMULATOR far behind. In the assemble and compile benchmark, where disk speed is important, UNIDOS came in first again, with EMULATOR only slightly behind, and the Osborne slightly behind it.

After running the benchmarks, I feel safe in drawing the following conclusions: the 4.77MHz V20 is very slightly faster than a 4MHz Z80 in CPU performance. The IBM's screen output seemed slower than the Osborne's. Since both are memory mapped, both should beat remote terminals handily. UNIDOS emulated CP/M system calls faster than EMULATOR could. And

the PC's disk access was much faster than the Osborne's.

The above times do not include the time to load the application from disk; including that time the Osborne fares worse. And after each benchmark was run, CP/M had to reload from the boot disk, whereas MS-DOS did not (this time was also not included).

As far as a comparison between the two emulator packages, I preferred UNIDOS, but only when it was combined with Uniform. Being able to feed my PC the same disk I just pulled out of my CP/M machine was a great advantage. However, the combined package carries a much larger price tag than EMULATOR, which I would rate roughly equal with UNIDOS when Uniform wasn't present.

In Conclusion

Where can you get a V20 (replaces 8088) or V30 (replaces 8086) of your own?

Both GFI and MicroSolutions sell the V-Series processors (though MicroSolutions sells them only with their software). I've also seen several sources in the backs of microcomputer magazines (normally these ads stress the performance improvements and are often called "speed-up kits").

The price depends on make and speed and runs about \$20-\$25 for a 5MHz V20 and \$30-\$35 for an 8MHz V20

Note that the speed improvements


Benchmark	EMULATOR	UNIDOS w/ Uniform	UNIDOS alone	Osborne 1	UNIDOS (interpretive mode
EBASIC empty FOR loop (10,000 iteration	51.0 ns)	51.0	51.5	53.4	489
EBASIC Fibonacci number generator (10x100 Fibs)	12.8	12.8	12.8	13.6	117
EBASIC screen output loop (100 lines)	20.4	12.2	12.2	9.5	57•7 .
Assemble a .ASM file w/ AS.COM	33.4	28.9	30.7	34.8	
Compile a .C file w/ Software Toolworks C compiler	27.3	24.5	22.1	32.9	

of the V20 cause problems in two MS-DOS machines (neither of which is an IBM clone). The TI Professional incorrectly times out its Programmable Interval Timer chip during power on diagnostics and then stubbornly refuses to boot up. The fix here is a simple patch to the boot up ROM (contact

The Victor 9000 will not format a disk properly with a V20 installed; there is no fix for this, although it should be no problem for an assembly programmer.

One goal of NEC's V-Series is to open up both the CP/M and the MS-DOS worlds without the expense of owning and maintaining two computers. Now if NEC would just add 68000 capability so we PC owners could also run Mac and Amiga programs (when they get here), they'd really have something.

HARDWARE SPOOLER and INTERFACE CONVERTER



- 128 K PRINT BUFFER
- CENTRONICS OR SERIAL INPUT/OUTPUT
- MULTIPLE PROTOCOLS
- 5¾ X 7½ INCH BOARD
- + 5 Volts at . 75 Amp
 - \pm 12 Volts at .1 Amp

The L-BAND SYSTEMS hardware spooler is a Z80 based unit that provides a 128 K byte buffer and interface conversion between Centronics and serial. Input and output may be either parallel or serial at various baud rates and with several protocols. Multiple copy and single sheet feed are supported.

BARE BOARD with EPROM (2732) and program listings \$ 39.95
DISK with program source, 8-inch SSSD 10.95
MINI KIT board, EPROM, headers, crystals (less disk) 59.95
*PARTIAL KIT all parts EXCEPT RAMS
*ASSEMBLED and TESTED BOARD (128 K)
WALL MOUNT POWER SUPPLY

California Orders Add 6.5% Sales Tax Shipped via UPS — Check or Money Orders to:

L-BAND SYSTEMS

1037 E. Lemon Ave. Monrovia, CA 91016 (818) 357-0566

*Not available for export.

NEW Z80 Symbolic

VALUE and PERFORMANCE with Mitek's Relocatable Z80 **Macro Assembler and**

Z80 Symbolic Debugger

Relocatable Z80 Macro Assembler

- Debugger Only \$49.95 plus
- Screen oriented with a shipping. simultaneous display of instruction mnemonics, register, stack, and memory values.
 - Breakpoints may be set on any combination of on any comprised fixed memory address, register values and/or memory values. Uses Digital Research
 - compatible SYM files. Supports Hitachi
 - HD64180.

- Only \$49.95 plus shipping.
- 8080 to Z80 Source Code Converter.
- Generates Microsoft compatible REL files or INTEL compatible hex
- Compatible with Digital Research macro assemblers MAC & RMAC.
- Generates Digital Research compatible SYM files.
- Conditional assembly.

- Phase/dephase.
- Cross-reference generation.
- Full Zilog mnemonics.
- INCLUDE and MACLIB FILES.
- Separate data, program, common, and absolute program spaces.
- Supports Hitachi HD64180.
- Z80 Linker and Library Manager for Microsoft compatible REL files available as an add-on to Assembler.

ATTENTION Turbo Pascal Users:

Assembler will generate Turbo Pascal in-line machine code include files.

TO ORDER, CALL TOLL FREE: 1-800-367-5134, ext. 804

For Information or technical assistance: (808) 623-6361 Specify desired 51/4" or 8" format. Personal check, cashier's check, money order, VISA, MC, or COD welcomed.

P. O. Box 2151 Honolulu, HI 96805

PRICE LIST


Z80 Macro Assembler: \$49.95 Assembler, Linker, and Library Manager: \$95.00 Manual Only: \$15.00

Z80 Symbolic Debugger: \$49.95 Manual Only: \$15.00

Assembler, Linker, Library Manager, and Debugger: \$134.95

Include \$5 for shipping and handling.

Z80 is a trademark of Zilog, Inc. MAC and RMAC are trademarks of Digital Research, Inc. Turbo Pascal is a trademark of Borland International, Inc.



131/2"W x 53%"H x 17" D

\$250.00

Colonial Data SB-80-II

COMPLETE SYSTEMS!

4 MHZ Z80A CPU 64K RAM (EXPAND TO 128K) **DUAL 5W" DISK DRIVES** 2 SERIAL PORTS 1 PARALLEL PORT

FULL 90 DAY PARTS & LABOR WARRANTY

MODEL IIA - 2/380K DSDD DRIVES	\$ 895.00
MODEL IIB - 2/780K DSQD DRIVES	\$ 995.00
MODEL IIC - 10 Meg H/Disk w/380K Floppy	\$1895.00
MODEL IID - 10 Meg H/Disk w/780K Floppy	\$1995.00

* SB80-II (Board Only) Wired and Tested	\$275.00
SB80-II SYSTEM OPTIONS All Models:	PRICE
Additional 2 Serial Ports (installed)	\$60.00
Additional 64K Memory (installed)	\$50.00
CP/M 2.2 Operating System w/Manual	\$75.00
CP/M 3.0 Operating System w/Manual	\$250.00
Models IIA and IIB only	
SASI Interface Option (installed)	\$35.00

PICK YOUR SYSTEM! **CHOOSE YOUR OPTIONS!**

The Original "Better Board" SB80 from Colonial Data has just gotten BETTER YET! More on-board features like SASI interface circuitry, 4 Channel Counter Timer, Memory Expansion to 128K and MORE! All made to run the most popular programs under the CP/M Operating System.

Z80™ — ZILOG CP/M™ — DIGITAL RESEARCH (Calif.)

Colonial Data Cabinet Kits (Build Your Own Systems!)

MODEL CKP1

Metal Cabinet will accept Single Boards up to 12"x16" complete with fan, RFI filter with power switch, front panel and mounting for two 51/4" half-height floppies. Pre-punched for 4 DB25 and 1-50 pin. Includes 60 watt power supply with $\pm 12V$, + 5V.

XEBEC Hard Disk Controller

MODEL CKP2

Same as Model CKP1, but includes 90 Watt Power Supply to power half-height Winchester 5¼" hard disk and single 5¼" half-height floppy.

\$325.00


MODEL CKX

Cabinet only with fan, RFI filter, power switch, prepunched connector holes. No Power Supply. \$139.00

HOW TO ORDER:

Call or Write Colonial Data—Orders paid with bank card or cashier's check are shipped within 3 working days. Allow 3 weeks for Personal Checks. Shipping: Add 2% (up to a maximum of \$20.00) for UPS (Brown) shipping within the United States.





MODEL 455

DSDD Floppy Over 380K Capacity

\$195.00 2 For \$370.00

MODEL 465

DSQD Floppy Over 780K Capacity

\$225.00 2 For \$430.00

O.E.M. Quantity Inquiries Invited! Call or Write for Details!



Colonial Data Services Corp.


80 Pickett District Road. New Milford, Conn. 06776 Telephone (203) 355-3178





Colonial Data SB-80-II

The "Better Board" Gets BETTER!



For the past 4 years, Colonial Data has been supplying thousands of its original SB80 "Better Board" computers to the O.E.M. market. Now, the "Better Board" is even BETTER with the introduction of the SB80-II. More Standard Features at a NEW LOWER PRICE!

- 4MHz Z80A CPU WITH NO WAIT STATES Enhanced BI0S uses mode 2 interrupts.
- 64K MEMORY STANDARD (EXPAND TO 128K)
 Parity checked RAM utilizes 4164
 Up to 8K of EPROM (4K is standard)
 Accepts Pin-compatible EPROMS from 2716 thru 2764
- NUMEROUS FLOPPY DISK STORAGE OPTIONS
 Uses the advanced NEC765A controller chip
 Supports 8" and 51/4" drives simultaneously
 Automatic Density Selection (Single/Double/Quad)
- 4 SERIAL I/O PORTS (2 STANDARD)

 Software selectable baud rates to 19,200

 Uses Z80 SI0/0 and SMC 8116 baud rate generator.

SB80-II SYSTEM OPTIONS:	PRICE
ADDITIONAL 2 SERIAL PORT (INSTALLED)	\$60.00
ADDITIONAL 64K MEMORY (INSTALLED)	\$50.00
SASI INTERFACE OPTION (INSTALLED)	\$35.00
XEBEC HARD DISK CONTROLLER	\$250.00
CP/M 2.2 OPERATING SYS W/MANUAL	\$75.00
CP/M 3.0 OPERATING SYS W/MANUAL	\$250.00

HOW TO ORDER:

Call or Write Colonial Data—Orders paid with bank card or cashier's check are shipped within 3 working days. Allow 3 weeks for Personal Checks. Shipping: Add \$5.00 for UPS Shipping (Brown) Within the United States.



\$275.00
ASSEMBLED & TESTED
NOT A KIT!

Standard Features Include:

- 4MHz Z80A Processor
- 64K Memory (Expands to 128K)
- Supports 8" and 51/4" drives simultaneously
- Auto Density Selection (single/double/quad)
- 2 Serial Ports/1 Centronics Parallel Port

SIZE: 12" x 13"

POWER: +12V, -12V, +5V

WARRANTY: 90 days Parts and Labor

- Z80A PIO PARALLEL PRINTER INTERFACE Centronics compatible printer interface is Standard!
- SASI HARD DISK INTERFACE CIRCUITRY ON-BOARD!

SASI interface provides access to hard disk. Compatible with XEBEC and other controllers. Just populate with TTL and add connector.

■ 4 CHANNEL COUNTER TIMER-STANDARD!

Allows custom software applications.
User accessible 125Hz interrupt.
Provides system date/time clock.
4th Channel used for the NEC 765 interrupt.

■ CP/M 2.2 BIOS ENHANCEMENTS

Allows flexible device assignments, baud rate selection, automatic density detection, a system date and time clock and hard disk support.

■ OPTIONAL CP/M 3.0 (CP/M PLUS)

Extensive disk buffering speeds system throughout.

Z80[™] — ZILOG CP/M[™] — DIGITAL RESEARCH (Calif.)

Colonial Data Services Corp.

80 Pickett District Road, New Milford, Conn. 06776 Telephone (203) **355-3178**

By Dave Hardy

736 Notre Dame Grosse Pointe MI 48203

In this column Dave describes a 32-character type-ahead buffer for S-100 systems. It's the perfect addition for touch-typists with slow drives. (A Christmas present for the nimble fingered!)

Over the past few years I've received hundreds of novel S-100 add-on circuits for everything from infrared front panels to 16K core memory boards. Many of the circuits I see are of little use to the general population of S-100 users (like the adapter for running an S-100 machine in a car, or the humidity-controlled hardware breakpoint trap), but occasionally I see one that merits more than just a trip to the circular file.

S-100 Type-Ahead

The S-100 FIFO adapter shown in Figure 1 is one of the best add-on circuits I've ever seen. I'd like to give credit to the author of this work, but, unfortunately, the envelope that brought it and the letter describing it had no signature, name, or address!

NOTE: Figure 1 was not available at press time. Please write to Dave at the address above to get a copy.

What makes this circuit so handy is its ability to be added to just about any 8251-based serial I/O board to provide a 32-character (AM2812-based) type-ahead buffer. Although installing it is not a simple task, it is well worth the trouble if your machine suffers from slow keyboard response or misses characters typed in during disk accesses, or whatever.

ZZZZZzzz

I have such a machine (SYSOP CBBS) that uses a pseudo-DMA disk controller without interrupts so it "goes to sleep" during disk accesses.

Of course, while it was sleeping it dropped characters (particularly while using WordStar or background spoolers). In fact, the disk delays were so long that even remote users complained about lost keyboard input.

Unable to solve this problem using software modifications (they won't let me run my chain saw anymore), I

decided to give this circuit a try. So I wire-wrapped it onto a daughter board attached to my S-100's serial I/O card (it used an 8251, of course), and the results were impressive.

Evaluation

Even during the longest delays, I couldn't fill the buffer. Data coming into the machine from remote callers (even at 2400 BPS) was never lost. In fact, the 32-byte FIFO used in the addon circuit never filled more than about half way. (I suspect that the 32-byte FIFO was chosen because it is commonly available, not because 32 bytes are necessary.)

Because the circuit is rather complex, it is not shown here in its entirety. If you are an engineer, E.T. (that's Electronic Technician, not Extra-Terrestrial, although some of the techs here at the lab may qualify for both), or a reasonably skilled hobbyist, you should have no trouble working from this figure (famous last words).

However, if you don't like to waste your time second-guessing the unknown, drop me a note, call me (313-846-1055), or leave me some EMAIL on Compuserve (72435,222 or 70150,102). I'll mail you a computer-generated schematic of a working (and already debugged) serial I/O card that uses this buffer.

How It Works

Here's a brief description of how the FIFO circuit in Figure 1 works: (Of course, the 8251 SIO U1 and S-100 data bus buffers U2 and U3 must already exist on the the old I/O board, but are shown here to avoid confusion.)

The FIFO circuit uses the 8251's RxRDY output to tell when the 8251 has received a character.

Then it uses the RXRDY signal to generate the RDSER* and LDFIFO signals which cause the 8251 to output its data onto the LOCAL data bus for the FIFO. Notice that this circuit uses the board's own data bus to transfer the incoming data from the UART to the FIFO, and does not ever send data out into the S-100 bus data lines (the key feature of this add-on) because the

Data Output driver (U2) is not enabled by this action.

All characters received into the UART are, therefore, sent directly into the FIFO buffer through this modification. When the computer asks for the Received Data Available (RDA) status of the UART, multiplexer IC U4 sends the DATA AVAILABLE status of the FIFO rather than the UART's RDA line. (It switches only the RDA bit, of course — the rest of the UART status word is unchanged.)

Mainstreaming The Data

The remaining problem is to be sure the computer reads characters from the FIFO buffer instead of from the UART (when the computer asks for data).

IC U5 handles this by sending a READ request to the FIFO which then puts a character on the local data bus. The character is then passed through the data output buffer, U2, into the S-100 bus.

The UART's Read Request line (RD*) is now triggered when the FIFO wants data. The bus signal which used to control the UART now drives U5. This is a very clever circuit, although a bit difficult to understand...

Some things I've noticed about this circuit: If the FIFO overflows, then the first data received is lost. This shouldn't be a problem unless you type 30 cps.

If you are running CP/M version 1 or 2, avoid filling the FIFO with ctrl-C characters, since each ctrl-C will cause a warm boot, and 32 warm boots could take a while. Perhaps a good add-on for this add-on would be a circuit that would dump the FIFO when certain characters came in.

Feedback, Letters, & Requests

I've received a request for assistance from a small university in Texas. Specifically, they would like to get an S-100 frame running as an instructional tool for a course that includes installing ZCPR2 or ZCPR3, and probably for teaching some of the basics about small computer systems. (I wish there had been courses like that when I went to college.) If you know of an


IEEE-696 machine without a home, contact me, and I will put you in touch with the right people.

About half of the readers who send me mail (I only open the packages that don't tick; the ones that do get returned) say that they would like to see more TurboDOS-related items in this column. I would like to dedicate a few issues to them, but don't want to leave other readers stranded.

But, as the pro-TD readers argue, TurboDOS can be used with several different processors, and requires some pretty sophisticated S-100 hardware, whose discussion here would benefit almost all S-100 users. So, unless I hear howls from the readership, I am going to yield to the more vocal pro-TD forces and delve into the peculiar methods of TurboDOS hardware.

Next Time

Some of the latest offerings for TurboDOS-based multi-processor S-100 machines, including some new slave processors and mixed CPUs.



OKIDATA PRINTER MICROLINE 80 7 X 9 IMPACT DOT MATRIX, NEW RIBBON 80 CPS 10 CPI 6 OR 8 LINES PER INCH 3 TO 12 INCH FORM FEED TRACTOR & FRICTI BUILT IN SELF TEST REMOVED FROM SERVICE PARALLEL INTERFACE (CENTRONICS COMP) SERIAL INTERFACE	}
Z-125 (ZENITH) 10, 12, 13.2, 16.5 CPI RS-232 150+ CPS WITH BLOCK GRAPHICS 95 ASCII CHARACTERS STORE DEMO	\$400.00
KEYBOARD (MICROSWITCH) 113 KEYS 8 BIT ASC PARALLEL OUTPUT WITH CASE AND COMPLETE DOCUMENTATION	II \$40.00
SA800-2 DISK DRIVE CLEAN - USED SA850 DISK DRIVE CLEAN - USED STANDARD MOUNTING - GUARANTEED 60 DAY	\$59.00 \$99.00 S
CABINET FOR ABOVE HOLDS TWO DRIVES POWER WIRING COMPLETED (AC AND DC) FAN AND INPUT AC WIRING DONE 20 X 9 1/2 X 17 DEEP	\$60.00
POWER SUPPLY FOR TWO DRIVES (SWITCHING) WILL POWER DRIVES AND SBC 6 X 8 X 2 1/2 5VDC @ 8 AMPS, +12VDC, -12VDC, -5VDC @ .5 AMPS EA AND 24VDC @ 2 AMPS CABINET AND POWER SUPPLY TOGETHER	
SHUGART DISK DRIVE PARTS SA800 HEAD SA800 STEPPER SA800-2 LOGIC BRD NON-WORKING SA800-2 LOGIC BRD WORKING SA850 HEAD AND STEPPER ASSY (BI OR TRI) SA850 LOGIC BRD NON-WORKING (BI OR TRI) SA800 OR SA850 SPINDLE BEARINGS (SET) SA800 OR SA850 INDEX LED (SET) OTHER PARTS ON REQUEST	\$50.00 \$20.00
SA800 ALIGNMENT AND CLEANING SA850 ALIGNMENT AND CLEANING	\$20.00 \$30.00
Z80A PARTS CPU, CTC, SIO/1, 1771, 2716 6845 CRT CONTROLLER	\$ 2.00 \$ 2.00
DIABLO PRINT WHEELS FITS 630 AND HYTYPE COURIER 10, ELITE 12, COURIER 72 6 FOR \$15	
CASCADE ELECTRONICS ROUTE 1 BOX 8 FREE RANDOLPH MN 55065 SHIPPING 507-645-7997 ON OVER \$40.	00
COD ADD \$2 CREDIT CARD ADD 5% M LIMITED TO STOCK ON HAND EVENING CA	N ADD 6% LL OK

EARTH LAUNCHES NEW STARS

EARTH COMPUTERS launches two of the "Hottest" new stars in the S-100 Universe. Both the **TURBOMASTER 8™** and **TURBOSLAVE I™** are Star performers, featuring high speed Z-80H CPUs.

EARTH's new stars are fully compatible with the Multi-user TurboDOS operating system, and will operate in most S-100 systems, including pre-IEEE 696 systems.

TURBOMASTER 8

This outstanding new 8-Bit Single Board Computer offers features that are out of this world:

- On-board ST-506 Winchester Controller
- TurboDOS, CP/M, MP/M compatible
- 5-1/4" and 8" Floppy Controller
- Up to 256KB of memory
- 8 MHz, Z-80H CPU
- 2 Serial ports
- 1 Parallel port

TURBOSLAVE I




The perfect companion to the TURBOMASTER 8 or other 8/16-Bit Master processor. This high speed slave utilizes an 8 MHz Z-80H CPU and offers extensive on-board diagnostics... an industry exclusive.

- No paddle boards
- S-100, IEEE 696 compatible
- 128KB of RAM
- 2 RS-232 ports, 50-38.4K Baud
- FIFO communications
- Data transfers to 1 MB

EARTH COMPUTERS also manufacturers a growing line of PC compatible stellar performers such as:

• TURBOSLAVE PC™—an 8 MHz



Z-80 single board slave processor that runs CP/M applications on a PC and is compatible with the TurboDOS multi-user operating system.

- TURBOACCEL 286[™]—a high performance 80286 accelerator that boosts PC performance up to five times.
- EARTHNET PC[™] and EARTHNET S-100, the low cost, ARCNETcompatible way to tie PC and S-100 systems together.

To put these stars to work for you, call or write EARTH COMPUTERS. BE SURE TO ASK ABOUT HOW YOU CAN WIN A FREE Z-80 CO-PROCESSOR BOARD.



In The Public Domain

By Stephen M. Leon

200 Winston Drive Cliffside Park NJ 07010

Steve covers some of the history of public domain software in this column, featuring the more unusual programs. He also details the latest releases from the SIG/M and PC/Blue libraries.

Our teaser last issue was that next time we would cover the exotic aspects of public domain software. Not exotic in terms of X-Rated, but rather in terms of "why in heaven's name would anyone write such a program, much less release it!" Therefore, the topic this issue might be "software trivia" or, better yet, "trivia software."

Historically, as the early hackers solved problems with software, they used the medium of public domain as a way to provide others with their solutions. The first few volumes of the CP/M Users Group library had such practical programs as CASDSK.ASM, a cassette to disk transfer, ICO-PY.ASM, to copy a file from an Isis diskette, TREAD.ASM, a tape reader to disk transfer, Laurence Livermore BASIC, Tiny BASIC, and lots of games in EBASIC.

The first volume of the SIG/M library was the infamous, original 350 Point Adventure in 8080 code. While this version was later superseded by SIG/M Volume 11 - Super Adventure, an expanded 550 point Adventure for either 8080 or Z80 code, the original Adventure was released again in June 1982 as Volume 13 of the PC/ Blue library. To run it on the PC you need a Baby Blue type CP/M card. The Adventure programs are still active sellers in the SIG/M library as is the Dungeon game (SIG/M Volumes 45 to 47). I suspect that if the PC version of Adventure runs on the new NEC V-20 chip, we may see more copies in use by the non-appliance IBM set.

Eight Disks Of Stars?

Universality has never been a requirement for inclusion in a public domain library. The SIG/M library is, in fact, a kind of Smithsonian depository for obscure material. It amazes me every time I look at the distribution data, but we keep getting orders for SIG/M Volumes 31 to 38 — the Yale

Catalog of Bright Stars. PC/Blue put out a two volume set of Census Data (100 and 101) and people ask for it! The point is rather simple: because the public domain libraries are not commercial ventures they can make available even the most limited use software

Numbers, Policies, & Submits

Are you a random numbers freak? Mark Weiss, a graduate student at Syracuse, recently donated a whole series of Turbo Pascal random number generation programs to SIG/M. We showed them to one of our professorial friends who said they were the best thing he had ever seen. So we released them as SIG/M Volume 243.

But if neither random numbers nor bright stars are your cup of tea, how about music. The Musicraft Software System in on SIG/M Volumes 56 to 58. CPMUG Volume 39 is another music volume, as is PC/Blue Volume 60. On SIG/M Volume 120 we have a music composer for the H-89 or any GI AY38910 sound chip board.

Want to run SUBMIT multiple times? There is a 1K program and a 1K doc file on SIG/M 72 to tell you how. The program is called REPEAT.COM, and you include it in your submit file as REPEAT n. It then goes through the submit file n times. Simple and obvious, but handy!

How about an Econometric Model to test alternate money supply policies. Isn't that the height of obscurity? Not at all, if you understand economic theory. If you do, take a look at THE FED on SIG/M Volume 87. There are a number of statistical programs in the libraries. PC/Blue has the EPISTAT statistical package on Volume 59. SIG/M has them scattered through the library in too many places to list here, so check the catalog.

Typing, Railroads, & Energy Design

The library contains everything from learning to touch type (SIG/M 83) to calculating Canadian mortgage payments (115). There is a two volume Building Energy Design Analysis Program (SIG/M 137-138). WOOF.COM will check the frequency response of loudspeaker enclosures. While check-

ing your loudspeaker you can also test your drives if you have a 1793 controller, or do gain and phase analysis of a ladder network (all three on SIG/M 152).

You can even attach your Atari to a CP/M machine (SIG/M 157 and 171). If not that, we have a Model Railroad Traffic System on SIG/M 182 and a way to install Atari joysticks on an Osborne on SIG/M 193. More! For those looking for curve fitting programs, we have the fluff minimax algorithm and the simplex algorithm on Volume 195, or multidisk formats for the Kaypro 2, 4, and 10 on 212. Even biochemical engineering games — on SIG/M 225!

Special Software For Special Needs

I still use my TRS-80 with Omikron Mapper and 8" drives to copy disks. Back on SIG/M Volume 86 we released a full volume of software just for that system. We have a Versafloppy II double density BIOS on Volume 26, CDOS support on Volume 41, SD Sales Hard Disk Support on 42, CP/M To Helios and vice versa on 44, DTC Hard Disk Bios Support on Volume 50, Big Board Utilities on 136 and 141, a Disk IO driver in CP/M+ for the Versafloppy 2, and a CP/M+ Disk IO module for the XCOMP Hard Disk on SIG/M Volume 172.

I hope I've made two points with this trivia. Lots of people solve rather specialized problems in software and allow the libraries to make these programs available to all. You stand a good chance of finding a solution by a detailed browse through either the printed or disk catalogs. On the other hand, if you've done such a job in software, how about putting it in the library? Why not help someone else avoid reinventing the wheel.

Still Rolling Along

Last time I looked, PC/Blue was getting near a 150 volume size and growing rapidly. A lot of it is from the dreaded freeware beggars with their hands out and their source code omitted. At a diner the other day, we were having coffee and battling over the

(continued on page 15)



Free to create computer environments right for you . . . free to automate repetitive tasks . . . free to increase your productivity. **Z-System**, the high-performance 8-bit operating system that flies! Optimized assembly language code — full software development system with linkable libraries of often needed subroutines —relocating (ROM and RAM) macro assembler, linker, librarian, cross-reference table generator, debuggers, translators, disassembler — ready to free you!

XMODEM (C	New generation communications package provides levels of-flexibility, functionality, performance not available until now. Replaces BYE and XMODEM master/server local area network capability public or private bulletin board ic message handling are integral features auto-dial/answer, menu install CRC/Checksum), MODEM7 Batch, Kermit, CIS, and XON/XOFF protocols nual
	Rolls Royce of message handling systems mates with TERM III or BYE for most advanced overall electronic mail/file transfer capabilities menu installed extreme configurability many levels of access and security e editor, field search complete message manipulation and database
	Elegant, menu and command-line driven file and disk catalog manager. Generates and controls multiple master catalogs, working catalog used for update quickness. Nine flexible modules easily altered by user for customs. Works with Z shells (VMENU, VFILER, MENU), aliases, and multiple commands
command pr	Manual Bound, 350 pages, typeset book describes features of ZCPR3 occessor, how it works, how to install, and detailed command usage. Bible to Z-System
input/output	I/OPS Loose-leaf book, 50 pages, 8-1/2" by 11", describes ins-and-outs of processing using Z-System. Shows how to modify your BIOS to include I/O complements The Manual

More missing links found — Z Application Progams! Fly with eagles! Our programs promote high performance through flexibility! Productivity results from dynamically changeable work environments, matching operator to tasks and machines.

Above programs require 48K-byte memory, ZCPR3, Z-Com, or Z-System, and Z80/NSC800/HD64180-based computer. Shipping from stock. State desired disk format, plus two acceptable alternatives. As payment, we accept Visa, Mastercard, personal checks, money orders, and purchase orders from established companies. We also ship UPS COD.

Call or write to place order or to obtain literature.



Echelon, Inc. 101 First Street • Suite 427 • Los Altos, CA 94022 • 415/948-3820

(continued from page 13)

freeware issue. The basic argument is that freeware is necessary so the little guys can market software. Their contention is that it costs too much to put a product on the market; therefore, to promote software development, we should encourage freeware.

Sure, it takes big bucks to market a Lotus or a dBASE, or to bring a major new commercial package to market. That kind of package doesn't get to the public as freeware. Most freeware is cottage industry. I just wrote a 300+ K Clipper compiled program to run a friend's video store. A couple of outfits have asked me about marketing it, because it probably is the most comprehensive package around. They could sell it for about \$250. But before you read the next paragraph, I suggest you sit down.

I may put VIDEO MANAGER out as freeware! The big difference is this — if freeware is designed to help cottage industry, then why not handle it like ASCAP. Why not put out the disks with a single request for payment to a centralized point, the not-for-profit public domain library. It would then distribute the payments to all the authors in the library according to an ASCAP type formula. It would also serve as a confidential repository for the source code. Let me know if you think it's an idea whose time has come.

Editor's note: The word I'm getting is that some of the original freeware people have started dropping out of that market. At first it looked good, but now it appears that few are getting more than occasional token payments and many are spending hours upon hours supporting (nonpaying) users.

Also, you face some special support requirements when you release a business oriented package.

Any video store which uses your program to handle its business is going to be on the phone to you the instant the program so much as twitches (be it hardware, software, or operator). A store is a livelihood for a number of people, and even if they've paid nothing, they're going need support if something happens.

A software outfit in Seattle wrote and released an accounting package a couple of

years ago. It wasn't a fancy package, but it worked. About a year into the project they offered full copying rights to any dealer for the price of a single copy. The dealer could make as many copies as he wanted, as long as he wanted, and sell them for whatever he wanted. The only stipulation was that the dealer had to handle all the support. He couldn't tell anyone who had written the package, and he couldn't call the company for help.

Perhaps your experience will be different. I hope so.

New PC/Blue Releases

PC/Blue 140 and 143 contain terminal emulation and host communications programs. PC TALK III is also on 143. There is a thing called JUDY, a background desktop utility on 140, which Hank Kee raves about, but which I have not tried yet. Apparently Judy nags you until you do what you have to. PC/Blue Volume 142 has some handy utilities including VFILER for the PC. Rich Conn wrote VFILER, and SIG/M released it for CP/M 80 on Volume 145. Harry Van Tassell translated it for CP/M 86 on SIG/M Volume 145. It is the best screen oriented file manipulator around. The PC crowd has now translated it. Thank heavens they're not asking for a handout, but they did hold back the source code.

PC/Blue is very good at compiling volumes of how to do things. Figure 1 shows the articles contained on the latest information volume, PC/Blue 145.

110.	
123TODB3.TXT	convert 1-2-3 formats to
ASMTUTOR. TXT	Macro Assembler tutorial
DB3FIXPO.LQR	dBase III fixes
DB3T0123.TXT	converts dBase III format to 1-2-3
DOUBLEDO. UNP	extending DoubleDOS v1.0
MB640K .DOC	extending XT systemsboard to 640KB
MULTIMAT.FIX	Multimate fixes
TPTUTOR1.LBR	Turbo Pascal tutorial
TPTUTOR2.LBR	1
WSPATCHS. TXT	WordStar patches

The Ongoing Protocol Wars

Last issue we noted that SIG/M Volume 241 has on it the official newly revised XMODEM protocol which supports optional 1K blocks for those who use the new 2400 baud modems. On the same disk, Ron Fowler updated MEX to the same 1K standard. We warned you to beware because at least

one member of the three-revision-a-day crowd was trying to sabotage the standard (because he can't count to 16 bits). The warning still holds. Stick with MEX for your modem program, and watch the version numbers on XMODEM. You may regret it otherwise.

Trenton Computer Festival

The big East Coast non-commercial computer event is the Trenton Computer Festival, sponsored by the Amateur Computer Group of New Jersey, Trenton State College, and just about all of the East Coast computer clubs. We get 15,000 people over a two day period, have acres of flea market and commercial exhibits, etc. This is its 11th year, making TCF the oldest of the festivals. (The only one that preceded it was the Altair World Festival, which no longer exists.)

Editor's note: Sorry for interrupting again, but the flea market alone is well worth the trip. It's a great event!

Speakers are needed for the Trenton Festival (April 19 and 20, 1986). If you would like to be on the program, please drop me a note and I will get the information to you. While April seems far off, the program will be finalized before the year is over.

Next issue we are going to cover printing and text formatting the public domain way.

SIG/M volumes are available on 8" SSSD disks for \$6 each (\$9 foreign) directly from SIG/M, Box 97, Iselin, NJ 08830. Printed catalogs are \$3 each (\$4 foreign). A new version of the catalog should be back from the printers in short order. Disks in a variety of formats may be obtained through the worldwide SIG/M distribution network. The distributor list is included with the printed catalog. A disk version of the catalog (Volume 00) is available for \$6.

PC/Blue volumes are \$7 each (\$10 foreign). The printed catalog is \$5. Both are available from the New York Amateur Computer Club, Box 100, Church Street Station, New York, NY 10008.

Private Domain, An Alternative To Public Domain

By David Thompson

I've always thought that software could be inexpensive. After all, how much does it cost for a disk and postage? A couple of dollars, maybe. Of course, there are also the fancy, printed manuals with fake leather bindings, boxes with gold embossed logos, and dealer markups.

Well, even without all the fancy trappings, software isn't cheap to sell (see this issue's "On Your Own"). After paying for advertising (Profiles, Morrow Owner's Review, Micro C), catalogs, disks, boxes, postage, people, space, phone, returned packages, testing and support (half of two people's time) we're barely breaking even on the public domain disks at \$12 each.

In fact, there doesn't seem to be any way for an individual with a program to make it unless his program becomes very popular (e.g., Turbo Pascal) or he can charge a bundle for each copy.

So, for the past year I've been trying to come up with a way to centralize the distribution of inexpensive, commercial software so programmers can make money, we can make money, and the purchaser can get good software at a great price.

Private Domain

As I envision it Private Domain software will cost \$19.95 per (single disk) package. A package could be one program or a disk full.

Of that \$19.95, \$3 goes to the author(s) for the program and documentation (plus an additional 50 cents per package if the author lets us distribute source). Another 50 cents per disk goes into a support fund. (There is a separate support fund for each package.)

Every six months the support funds are disbursed to those who did bug fixes or upgrades to the software or documentation. If there are no fixes or mods, or if the author makes all the changes, then the author receives the entire amount. Otherwise, those (including the author) who made significant contributions to the package during the six-month period share the accumulated amount.

If the author does not release source

to the public (he must send a copy of the source to Micro C) and doesn't choose to do upgrades or fixes, then Micro C will use the accumulated funds to pay for fixes to the code and documentation.

The balance of the \$19.95 goes to cover the expenses of marketing, distributing, and supporting the software. Maybe there'll even be some left for Micro C.

Manuals

The manual for most programs will be on disk, but we'll also print some initial instructions and a quick reference card for every product. We are aware that some packages (compilers, fancy editors, assemblers, etc.) require a formal, printed manual. When this is the case, we'll charge an additional \$3 to \$10 for the manual (depending on the cost of printing, postage, and maintenance).

Disclaimer

As far as we know, these numbers and procedures should be realistic and workable. But we may find out for some reason that they aren't, so we may have to change things as we go.

Upgrades

This is a real problem. I don't like charging to correct bugs because it doesn't seem fair for those who wait a few months before ordering to get a better product than those who order right away. On the other hand, a policy of free upgrades would make any company think a long time before updating a package (and going out of business in the process).

If a product has a debilitating bug, then we'll update for free. Otherwise, updates are half price for registered owners. (Registered owners are also the only ones who can receive cash for updates.)

What We're Looking For

Dave Pogue said it best. What we're looking for are things that are so good that you know immediately they are commercial software.

We're looking for assemblers, compilers, packages like REC and MEX,

essential utilities (like unerase), games with graphics and sound, editors, really good NSWEEP type programs, and database languages (or Turbo applications). Plus, libraries (C & Pascal), training disks (languages), spreadsheet templates, business applications, scientific applications, statistical applications, etc.

We don't want something you've pulled off a bulletin board or gotten from a friend. That's public domain material.

This, however, is commercial, copyrighted material which we must receive from the author. It must be material that has never been distributed without a copyright, but it doesn't have to be a new, unmarketed product.

The obvious target systems are the PC, CP/M (maybe), and the Amiga.

Lots Of Packages

The key to being able to sell software at \$19.95 per package is lots of packages. Twenty or thirty packages not only make the advertising more effective (people are more likely to find at least one thing they want) but it also encourages repeat orders. (More packages mean more orders. More orders mean we distribute more catalogs which lead to more orders.)

What You Can Do

If you have an idea or a program that you think would work well in the private domain, drop us a note or give us a call. Ask for Larry Fogg. He'll be heading up this project.

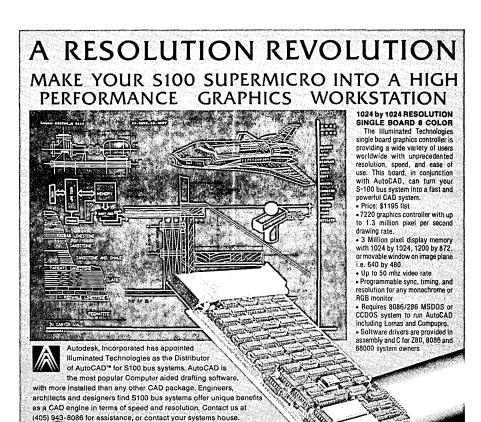
If your idea sounds good, we'll work out a course of action. But let me warn you, this is going to be a class act, commercial quality all the way (at LEAST commercial quality). If it isn't absolutely solid and absolutely right then it isn't absolutely ready.

Some Sales Projections (Guesses)

Here's where we get to make fools of ourselves. But based on our experience with \$12 public domain disks, I'm projecting an order rate of between 50 and 300 units per month for each MS-DOS package and between 5 and 25 units per month for CP/M (and

dropping rapidly). As we become known and as we advertise more, the number of MS-DOS products shipped could take off, but I'll stay with these figures for now.

Utilities, typing tutors, games, and modem software lead the way in the public domain sector (in that order). Spreadsheets, sidekick style programs, database handlers, and compilers, should also do very well, but really first rate commercial versions aren't available yet in this price range.



Discover What 10 Software Insiders Already Know!

ILLUMINATED TECHNOLOGIES 3005 N. May • Oklahoma City, Oklahoma 73107

- 1. "...a little company that has succeeded over the last five years in giving its customers a lot of value for their money..." Richard O'Reilly, computer columnist
- 2. "All the firm's programs are graced with features that the entire industry should be required to provide. Their manuals are the most honest in the industry."

 T.R. Reid, syndicated computer columnist
- 3. "... the two most important attributes of Software Toolworks' programs; they're priced low, and they work well." The Washington Post
- 4 "Unlike the software of many publishers these days, none of The Software Toolworks programs are hobbled by copy protection, nor does the company try to tie up its customers with mumbo-jumbo licensing-agreements..." The Los Angeles Times "Computer File"
- 5. "I don't know how The Software Toolworks stays in business charging such low prices for such nifty products..." David Gerrold, computer columnist and noted science fiction author

- ${\bf 6}_{\bullet}$ The Software Toolworks C/80 compiler is " . . . the best software buy in America . . . " Microsystems
- 7. "It would be the best of all possible worlds if some magic diskette could be made that would transform any hardware in such a way as to receive The Software Toolworks' numinous software." Wm. F. Buckley, Jr.
- 8 "The Software Toolworks has a whole raft of programs that work, and (the company) sells them for reasonable prices. I strongly recommend that you get their catalog." Dr. Jerry Pournelle, computer columnist "Byte" and noted science fiction author
- 9. "One of the original pioneers in low cost, high quality software, The Software Toolworks publishes over 50 solid products in MS-DOS and CP/M for under \$60." Walt Bilofsky, chairman of The Software Toolworks
- 10. "All products are shipped within 24 hours, come with a money back guarantee, and free technical support is available (though you'll hardly need it)."

 Joseph Abrams, president of The Software Toolworks

Media Master Plus — Now you can run most CP/M programs on your IBM PC or compatible without additional hardware. Media Masterfulets you read, write and format over 70 different double density CP/M formats. ZP/EMtm (included) emulates an 8080 processor to execute CP/M software at machine language level giving you the equivalent of a 1 MHz 8-bit computer. Also includes terminal emulation for Osborne, Kaypro, Health/Zenith and DEC VT52 displays. Requires 192K RAM. For IBM PC and compatibles.

TO ORDER CALL: 1-800-223-8665; in CA 1-800-228-8665

The Software Toolworks







14478 Glorietta Drive, Sherman Oaks, CA 91423

U.S. and Canada add \$2.00 per order s/h. Overseas orders add \$5.00 per order. CA residents add 6.5% sales tax. Orders shipped UPS. Dealer inquiries invited.

Mychess — Award-winning world class chess program, featuring nine skill levels and over 850 opening moves. Prints moves and saves games in progress. Outstanding graphics display board on IBM PC and most popular CP/M computers. — \$34.95

Toolworks C — Full featured C compiler and run time library. One of the fastest on the market! New MS-DOS version produces relocatable object files (.obj), MATHPAK provides true 32-bit floating point and signed integer data types. CP/M and MS-DOS. Toolworks C Compiler — \$49.95
Toolworks C Mathpak — \$29.95

Airport — You are an air traffic controller with radar screen filled with aircraft under your guidance. See how long you can last without cracking. Tougher than the real thing! CP/M and MS-DOS. — \$19.95

LISP/80 — Experiment with artificial intelligence programming! Over 75 LISP functions. Includes source for an editor written in LISP and several demonstration programs. CP/M and MS-DOS. — \$39.95

(405) 943-8086

By Ron Miller

1157 Ellison Drive
Pensacola FL 32503

Has programming left you out of sorts? Are you being bombarded by disorderly information? Don't get left out in the shuffle. Ron is here to help you get your sorted affairs in order.

An amateur programmer confronting a set of numbers to arrange or a herd of names to alphabetize faces an embarrassment of riches. There are shell sorts, insertion sorts, quicksorts, merge sorts, selection sorts, and who knows how many others. Which algorithm is the fastest? Which most compact? And perhaps most important of all: Which can be translated from BASIC (the sample at hand almost always turns out to be in pidgin BASIC) into an honest language?

It's One Sort Or Another

The speed and flexibility of C make it possible to get by with two sorts — one from each end of the spectrum, stretching from the simplest to the most sophisticated. If either bubble sort or quicksort won't do the job, you probably didn't need to sort it after all.

Bubble Sort

For quick and dirty efforts, I reach first for bubble sort because it's so straightforward that even the absent-minded among us don't have to look it up while hacking away. The idea is simplicity and inefficiency itself: Zero a flag and run through the array, exchanging adjacent pairs when they are out of order. Set the flag whenever an exchange takes place. Rezero the flag and keep looping until the flag isn't set. For an array of integers of LENGTH items beginning at BASE, bubble sort written in C is shown in Figure 1.

A swap routine with a temporary variable can be fashioned anew for the type variable being swapped. Or better, as shown here, you can create a more general swap function by passing the addresses and the length of variables.

Figure 4 contains a speedy Z80 assembly language routine that keeps the bytes on the registers and thus avoids all temporary storage areas. As

you can see, the bubble sort algorithm is so brief that it can easily be retyped when the comparison is not a matter of integers but of strings. The first "if" statement would simply become:

```
{ if(stremp(s1,s2)>0){ . . . }
```

Bubble sort remains my choice whenever I'm not playing fancy games with structures (see below) and not sorting more than about 50 items. I wanted to see just how long it takes to bubble sort a set of random integers, so I made repeated runs on my 5MHz Kaypro, using Software Toolworks' C/80. Sorting 10 items averaged 0.0123 seconds per sort. With 100 items, the average time rose to 1.54 seconds. I can live with that.

If I were using BASIC, the choice would be different. In MicroSoft BA-SIC at 5MHz the rates were 1.1 seconds (as opposed to .012 seconds) for sets of ten, and 106 seconds (as opposed to 1.5 seconds) for sets of 100. One minute and 46 seconds is quite a pause while waiting for somebody to shuffle. Interestingly enough, it doesn't seem to matter whether the integers are stored as ordinary numbers (i.e., floats) by default or as two-byte elements by invoking DEFINT. The speed remains the same.

Quicksort

Even with the speed of C, the situation becomes absurd when a bubble sort takes on an array of much more than a hundred. I tried sorting 800 hex (2048 decimal) random integers and found that an average of 11 minutes and 15 seconds elapsed before my timing circuit was triggered. If you think that's bad, consider the result for a 800H array of numbers in BASIC:

```
Figure 1 - Bubble Sort in C
   main()
      bsort(BASE, LENGTH);
    /********/
   bsort(init,count)
      int #init, count;
      int j;
      char flag;
      for(j=flag=0,count==2;;){ /*keeping down subtractions: see test below */
   if(init[j]>init[j+1]){
          swap(&init[j],&init[j+1],2); /# see below on swap formats #/
           }/#if all pairs compared and flag not set, quit. Otherwise, repeat. #/
        if(j++ == count) if(!flag) break; else j=flag=0;
Figure 2 - The Quicksort Version
   qsort(init,count)
     int "init, count;
     int j,k,pivot;
     if(count>2){
                     /# If three or more, must be subdivided. #/
       j = 0;
       k = count - 1;
       pivot = init[(count-1)/2]; /* Choose the value of the midmost element.*/
       while(init[j]j
/* Any member would do, however. */
while(init[j]pivot) j =(j<count-1) ? ++j : count-1;
        while(init[k]>pivot) k =(k>0) ? --k : 0; /* To prevent index overrun */
        if( j<=k ){
          swap(&init[k],&init[j],2);
          j =(j<count-1) ? ++j : count-1;</pre>
        }while(j<=k);</pre>
       qsort(&init[0],k+1);
                                         /* recursion */
       qsort(&init[k+1],count-(k+1));
         if length=one, leave it alone. If two, flip if necessary. */
if( count==2 && (init[0]>init[1]) ) swap(&init[0],&init[1],2);
   }
```

13 hours and 29 minutes. Over a DAY, if my Kaypro still ran at 2.5MHz! That's one result I didn't replicate: I suffered a mild case of computer withdrawal while waiting for BASIC.

With C and quicksort, that same 800H integers took 4.25 seconds.

The general idea of quicksort is slightly more complicated than that of bubble sort: Choose a "pivot" value and divide the array into an "upper" section in which all values are above the pivot, and a "lower" section in which everything is below. Then apply the process recursively upon the resultant sections. Continue until the portions are reduced to single-member cells.

Unfortunately, this process requires some complex looping and indexing which makes it difficult to write off the top of your head. You also need a recursive language, which ends our comparisons with BASIC. Figure 2 shows the quicksort version.

You can see that quicksort is faster than bubble sort for large arrays, not because the algorithm itself takes less time to execute, but because the binary divide-and-conquer method leads to far fewer calls. Thus, for small arrays, bubble sort is actually faster. But how small? For ten random integers, quick-

sort wins the race: 0.0084 seconds versus 0.012 seconds. But for five integers, quicksort averages 0.0032 seconds to bubble sort's 0.0025. With these times, convenience and code size are the only considerations.

Generalizing The Algorithm

The relative complexity of the quicksort algorithm suggests that you will want to summon the code from a library, rather than rewrite it each time. That, however, complicates matters further, because the code in Figure 2 works only for integers. You're going to add some extra code to handle string pivots and string comparisons. Complex data types require a total redesign.

In Pascal, these difficulties are crippling. Quicksort must be recoded each time it's employed. But not in C. The ability of C to pass function addresses to other functions, plus the ability to calculate pointers, permits the construction of an all-purpose algorithm that works with any type of element, from single characters to complex structures. All you have to know is: (a) how you wish to compare the items in the array and (b) where within the items the fields to be compared are located.

```
Figure 3 - strcmp() function
    qsort(init, offset, size, count, compare)
      char #init;
                          /*arbitrary: char makes pointer arithmetic simplest. */
      int size, count, offset, (*compare)(); /* function address */
      int j,k,u,v;
char *pivot;
     if(count>2){
      k = count - 1;
      pivot = init+size*((count-1)/2);
                   /* pivot item begins at size*( (count-1)/2) */
         while( (u=(*compare)(init + offset + j*size, pivot + offset )) < 0)
         j =(j<count-1) ? ++j : count-1;
while( (v=(*compare)(init + offset + k*size,pivot + offset)) > 0)
           k = (k>0)
                             ? --k : 0:
         if( j<=k ){
           swap(init + k*size, init + j*size,size);
if(lu) pivot = init + k*size; /*moved the test item if u or v == 0*/
           if(!v) pivot = init + j*size;
           j = (j < count - 1) ? ++j : count - 1;
k = (k>0) ? --k : 0;
         }while(!<=k):</pre>
        qsort(init,offset, size, k+1, compare);
        qsort(init + size*(k+1), offset, size, count-(k+1), compare);
        if( count==2 && (*compare)(init+offset,init+size+offset) > 0 )
                    swap(init,init+size,size);
```

In the version below, "offset" is the offset of the comparison field within the array element, and "compare" is the address of a comparison function which takes two addresses for its arguments and returns -1 if the element at the first address is smaller than the element at the second, 0 if they are identical, and +1 if they are out of order. To compare integers, for instance, you would need to write:

```
intcomp(s1,s2)
  int *s1,*s2;

{
   if(*s1<*s2) return(-1);
   else if(*s1==*s2) return(0);
   else return(1);

/* or, more succinctly,
   if not more lucidly, return (a==b)
   ? 0: ((a<b)?-1:1);
   If you want a descending order,
   just multiply by -1. */
}</pre>
```

Even if this couldn't be stored in a library, I'd rather set up a comparison function again than re-enter the entire quicksort routine. Fortunately, the standard library strcmp() function returns of the proper -1,0,+1 signals already. (Incidentally, in C, the name of a function by itself is treated as the address of the function — just as with arrays.) Anyhow, the function is shown in Figure 3.

The only new twist here besides the employment of the function pointer is the use of one of the array elements itself as the pivot. Thus, it isn't necessary to allocate space for a test element for each call. Nonetheless, things get tricky because the sort will consequently move the test element. So I test for movement with the extra 'u' and 'v' to keep track of the wandering pivot (see Figure 3).

Unfortunately the added indirection of this general function slows down the simple integer quicksort by a factor of four. 800H integers take 16.4 seconds to sort, but that still beats the BASIC routine's 13.5 hours.

The power of this algorithm shows up when you're sorting complex data structures. If you can stuff the database into memory, you can sort on any field in any way your little heart desires, and at speeds that could awaken dBASE programmers. Even if

(continued next page)

(continued from page 19)

you can't put the whole thing into memory at once, parts can be sorted and the resultant files merged. But that's another story.

Appendix

Figure 4 shows a speedy generalized swap routine for assembly language junkies.

Given the way implementations of C are usually written, integers, which fit nicely on the HL register, are the most efficient objects to exchange with equals signs. Yet even with integers, the following routine outpaces the "temporary variable" technique. You know:

```
temp=item1;
item1=item2;
item2=temp; . . .
```

For larger variable types, swap() really sings. The Z80 string transfer routines do have their uses. Moral? For speed, stay out of the run-time package.

```
Figure 4 - Generalized Swap Routine in Assembly Language
       swap(s1,s2,d)
    char *s1,*s2; /* pointers to the two variables being swapped */
          int d;
                            /* length of variables in bytes */
       #asm
               DB
                       08H
                                 ; Z80 EX AF, AF': save flags for insurance
               POP
                       PSW
                                 :save return address
               POP
                       В
                                 ;length in BC
               POP
                                 ; one address into DE
               POP
                                 ;other into HL
               PUSH
                       H
               PUSH
               PUSH
               PUSH
                       PSW
                                 ;return address back to top of stack
                                 ;AF<->AF': flags restored
               DB
       LOOP: LDAX
                       D
                                  (DE) into A
               DB
                       OEDH, OAOH ; Z80 LDI
               DCX
                                 ;LDI increments HL as well as DE, so back up
                                 ;A into (HL)
               MOV
               INX
                       H
                                 ; now catch up
                       I.OOP
                                 ;loop until BC=0
               JPE
       ;I'm curious: Can anyone do this loop in fewer machine cycles? On the ;8088 you can use an extra index via "MOVSB" and the ;back-and-forth can be avoided.
               RET
       #endasm
```

```
RETURN TO 19,200 BAUD . . .
                                                                                        int fdes:
                                                                                        The following "set-serial" routines for the Kaypro and COM1
on an IBM or compatible were inadvertently omitted from Ron's
last article in Issue 26.
                                                                                         buffer-)cell[buffer-)index++]=b;
                                                                                          if(!(buffer-)index & @x7f))
                                                                                               if(buffer-)index & 0x100) puts("\r \r"); else puts("\rXXX\r");
                                                                                          write(fdes,&buffer-)cell[0],BFSIZE);
set_serial()
                /* KAYPRO VERSION */
                                                                                              buffer-) index=0;
    outb(0x18.6):
                                    /*reset control port--#6*/
/* 19200 baud-- baud port=#0 */
    outb(0xf,0);
                                                                                         return b:
    outb(0x4,6):
                                    /*bit set control*/
                                                                                        /*****************
                                                                                       _getc()
{
    outb(0x44,6)
                                     /*one stop bit, 16x clock*/
                                                                                                                 /* 40 K version of standard getc() */
    outb(0x03.6):
                                     /*receiver logic control*/
    outb(0x110xc0,6);
                                     /* bits read, no auto*/
                                                                                         int b;
    outb(@x45.6):
                                     /*sender logic control*/
    outb(0x810x6010x80,6);
                                     /#8 bits send, assert dtr*/
                                                                                          if(buffer-)index != buffer-)limit){
    outb(0x01,6);
                                     /*interrupt control*/
                                                                                        /* then it's neither EDF nor time to refresh buffer */
if(!(buffer-)index & @x7f))
    outb(0x00,6);
                                     /*interrupts disabled*/
                                                                                                                                      \r"); else puts("\rXXX\r");
0x7f); /* no sign extension */
                                                                                            if(buffer-)index & 0x100) puts("\r \r");
return(buffer-)cell[buffer-)index++1 & 0x7f);
                    /# IBM compatible version for COM1#/
set_serial()
    outw(0x310x80,1019);
                          /*8 bits, no parity, one stop bit, no shake */ \prime19,200 baud, in spite of what Peter Norton says*/
                                                                                          if(buffer-)index != BFSIZE-1) return(EOF):
    outw(0x6, 1016);
                                                                                          /* If it's not A000H, I've reached the end of file */
b=buffer-)cell[BFSIZE-1];
    outw (0x0, 1017) ;
    outw(0x3, 1019)
                                  /*dtr low */
                                                                                          buffer-)limit=read(fdes, buffer-)cell, BFSIZE)-1;
    outw (0x0, 1017) :
                                                                                          buffer-)index=0;
    outw(0x0, 1020);
                                  /* no interrupts */
                                                                                          return(b & 0x7f);
                                                                                                                    /* no sign extension */
                                                                                                     /* boolean for character waiting at keyboard */
                                                                                                    /* Used to get out of endless loop. It's interrupt 21H, service 11 in MSDOS. */
                                                                                        {
                 -FIGURE XXX-
                                                                                        return bdos(11,0);
#include (command.c)
                               /*C/80 handles command line expansion this way */.
#define TRUE 1
#define FALSE 0
#define S_PORT
                                                                                        /**********************
                               /*the serial port of Kaypro; 1016 for IBM */
                                                                                        set_serial()
#define BFSIZE 0xa000
#define SHAKE @xbb
                               /* or some other unlikely character */
                                                                                          See listings above.
#define EOF -1
                                /* "Tradition---", as Teyve sings */
#define EOT 0x04
                                /* ditto */
                                                                                        char byte_in()
{    /* 6 is the Kaypro control port: 1021 for IBM;
char inb(), filename[15];
                                                                                            1 is character-waiting on BOTH machines *, while( !(inb(6) & 1) ) if(kbhit()) exit(0);
                                /* To provide a global buffer without */
  unsigned index, limit;
                                /* having 40K worth of fill in the COM file */
  char cell[BFSIZE];
                                                                                            return(inb(S_PORT) );
  } *buffer;
```

Sidekick for CP/M!

Write-Hand-Man

Desk Accessories for CP/M **NEW!** Now with automatic screen refresh!

Suspend CP/M applications such as WordStar, dBase, and SuperCalc, with a single keystroke and look up phone numbers, edit a notepad, make appointments, view files and directories, communicate with other computers, and do simple arithmetic. Return to undisturbed application! All made possible by Write-Hand-Man. Ready to run after a simple terminal configuration! No installation required.

Don't be put down by 16 bit computer owners. Now any CP/M 2.2 machine can have the power of Sidekick.

Bonus! User extendable! Add your own applications.

\$49.95 plus tax (California residents), shipping included! Volume and dealer discounts.


Available on IBM 8 inch and Northstar 5 inch disks. Other 5 inch formats available with a \$5.00 handling charge. CP/M 2.2 required; CP/M 3 not supported.

COD or checks ok, no credit cards

Poor Person Software

3721 Starr King Circle Palo Alto, CA 94306 tel 415-493-3735

Write-Hand-Man trademark of Poor Person Software, CP/M trademark of Digital Research, Sidekick trademark of Borland International, dBase trademark of Ashton-Tate, WordStar trademark of Micropro, SuperCalc a trademark of Sorcim.



Eco-C CompilerRelease 3.4

We think Rel. 3.4 of the Eco-C Compiler is the fastest full C available for the Z80 environment. Consider the evidence:

Benchmarks*

(Seconds)

Benchmark	Eco-C	Aztec	Q/C
Seive	29	33	40
Fib	75	125	99
Deref	19	CNC	31
Matmult	42	115	N/A

*Times courtesy of Dr. David Clark CNC - Could Not Compile N/A - Does not support floating point

We've expanded the library to 120 functions, improved the manual and added new compiletime switches. The price is \$149.95 and includes the SLR Systems Assembler-Linker. A savings of \$145.00 over the old price!

Call today 1-800-952-0472 (orders only) 1-317-255-6476 (information)







(317) 255-6476 6413 N. College Ave. • Indianapolis, Indiana 46220

```
/***********************
byte_out(b)
 char b;
  /* character-can-be-sent is 4 on Kaypro, 0x20 on IBM */
   while(!(inb(6) & 4)) if(kbhit()) exit(0);
   outb(b, S_PORT);
   return b:
/************************/
          /* the poor man's printf() */
 char *s
 while(*s) *s++;
/************************
send()
  int byte;
  if( !(fdes=fopen(filename, "rb"))){
    puts("\nFILE ERROR.\n")
    exit();
  buffer-)index=0;
                        /*reading up to @A@@@H bytes into the buffer */
  buffer-)limit=read(fdes, buffer-)cell, BFSIZE)-1;
  /*Since arrays in C start with 0 */
puts("\nSENDING -- "); /* I didn't want to use printf and get */
puts(filename); /*all that extra code */
  charptr=filename;
  byte_in(byte_out(*charptr)); /*Here's the file name.*/
)while(*charptr++); /*until null */
while( (byte=_getc()) != EOF) byte_in(byte_out(byte));
    /* See the handshaking? Exchange goes on until index goes past EOF */
  for(byte=@;byte(8;byte++) byte_in(byte_out(EOT));
  /*Eight EOT's sent out at EOF*/
  putchar ('\n'):
  puts(filename);
  puts(" CLOSED. \7\7\7\7\n"):
receive()
 int byte.endct:
 char *charptr;
 puts("RECEIVING -- ");
```

```
if( (*charptr = byte_out(byte_in()))==EOT) exit(0); /*EOT means over */
if(!*charptr) break; /*if null, end of name */
if(*charptr)32 && *charptr(127) charptr++; /* Just an extra precaution */
 puts(filename);
 puts(" ==> \n");
if( !(fdes=fopen(filename, "wb"))){
     puts("\nFILE ERROR.\n");
     exit(0):
 buffer-) index=0;
 for (endct=0;endct(8;){ /*receive until 8 EDT's in a row */
  if( ( byte=_putc(byte_in()) ) == EOT) endct++;
if(endct && (byte!=EOT) ) endct=0;
  byte_out(SHAKE);
 buffer-)index -= 8; /* Those EDT's weren't part of the file */
write(fdes,&buffer-)cell[0],
0x80*(buffer-)index/0x80 + !!(buffer-)indexX0x80)) );
 fclose(fdes);
 putchar('\n');
 puts(filename):
 puts(" CLOSED. \7\7\7\7\n");
main(argc,argv)
 int arge:
 char **argv;
 command (&argc, &argv);
/*Expanding command line in C/80. MSDDS 2.0 does it for you. */
set_serial(); /*initialize ports */
buffer=alloc(BFSIZE); /*allocate buffer */
 obt[er=alloc(BFSIZE); /*allocate buffer */
if(argc==1)( /* If no arguments, then go to receive mode */
  puts("READY...\n");
while(byte_in() != SHAKE) if(kbhit()) exit(0);
/* waiting for the other computer to come on line */
  while(TRUE) receive(); /* program exit is from receive() routine */
 byte_out(SHAKE); /# "I'm here," the donor says #/
 for(i=0;i(8000;i++); /* A little delay to let receiver get there first */
 for(i=1;i(argc;i++){
     strcpy(filename, argv[i]);
 byte_in(byte_out(EOT)); /* T-t-t-that's all, f-f-f-folks!! */
```

for(charptr=filename;;){

/* filling in file name */

ANNOUNCING! DR. DOBB'S COMPLETE COMPLETE TOOLBOX OF and Brady communications—

Dr. Dobb's Toolbook for C (Item 005)

THE TOOLBOOK contains a complete C compiler, an assembler, text processing programs, and more! Dr. Dobb's Journal offers THE TOOLBOOK in a special hardbound edition for only \$29.95. You'll find: James Hendrix's famous Small-C Compiler v. 2 and A New Library for Small-C (also available on disk) • Ron Cain's original A Small-C Compiler for the 8080's • Never before published: Hendrix's new Small-Mac: An Assembler for Small Cand Small Tools: Programs for Text Processing (both available on disk) • Plus many useful program. ming tools in C

The Small-C Handbook (Item 006)

In addition to descriptions of the language and the compiler. The language and the compiler. The Small-C Handbook by James Small-C Handbook is the entire and Hendrix also contains the entire source listings of the compiler and logical its library arithmetic and logical routines. A perfect companion to routines. A perfect companior of the Hendrix Small-C compiler of the Hendrix Small-C compiler of fered by Dr. Dobb's on disk, The fered by Dr. Dobb's on disk,

Dr. Dobb's C Tools On Disk To complement **The Toolbook** Dr. Dobb's also offers the following programs on disk for only \$19.95 each. Full source code is included and, except where indicated, both CP/M and MS or PC DOS versions are available.

Small-C Compiler (Item 007)

Jim Hendrix's **Small-C Compiler** is the most popular piece of software published in Dr. Dobb's 10-year history. Like a home study course in compiler design, the **Small-C Compiler and The Small-C Handbook** provide all you need to learn how compilers are constructed, as well as teaching the C language at its most fundamental level. **The Small-C Handbook** provides documentation for both versions; however, an addendum is recommended in addition to **The Handbook** for MS or PC DOS-specific documentation. The addendum is available for **\$**4.95. **(Item 008)**

Small Tools: Programs for Text Processing (Item 009)

This package consists of programs designed to perform specific functions on text files, including; editing; formatting; sorting; merging, listing; printing; searching; changing; transliterating; copying and concatenating; encrypting and decrypting; replacing spaces with tabs and tabs with spaces; counting characters, words, or lines; and selecting printer fonts. This package includes only source code. Documentation available for \$9.95. (Item 010)

Small-Mac: An Assembler for Small-C (Item 011)

Small-Mac is a macro assembler designed to stress simplicity, portability, adaptability, and educational value. The package features simplified macro facility, C-language expression operators, descriptive error messages, object file visibility, and an externally defined machine instruction table. Included programs are: macro assembler, linkage editor, load-and-go loader, library manager, CPU configuration utility, and dump relocatable files. This program is available for CP/M systems only. Documentation available for \$9.95. (Item 012)

To order by credit card, call toll free; 1-800-528-6050 ext. 4001. Refer to the number of each product or send this order to: Dr. Dobb's Journal, 2464 Embarcadero Way, Palo Alto, CA 94303

C Books	Dr. Dobb's Toolbook	\$29.95	For CP/M system disks only, please specify one
	Small-C Handbook	\$17.95	of the following formats:
Disks	Check Format CP/M MS or PC DOS		☐ Kaypro ☐ Apple ☐ Osborne ☐ Zenith Z-100 DS/DD ☐ 8" SS/SD Inquire about other formats.
	Small-C Compiler	\$19.95	PAYMENT MUST ACCOMPANY YOUR ORDER.
	Small Tools	\$19.95	Check Enclosed
	Small Mac (for CP/M only)	\$19.95	Check Enclosed Please charge my □ VISA □ M/C □ Amer. Exp.
Manuals	Small-C Compiler MS or PC DOS addendum to The Small-C Handbook (Note: The Small-C Handbook provides full documentation for CP/M version)		Card #Exp.
	Small Tools	\$ 9.95	Signature
	Small Mac	\$ 9.95	Signature
	•	Subtotal	Name
California re Add \$1.75 po		Shipping	Address

Inside The Small C Compiler

By F.A. Scacchitti

25 Glenview Lane Rochester NY 14604

Small C has been bouncing around the public domain community for several years now. It has been the root of many of the commercial Cs, and there's no doubt that the public domain has been improved by its presence. This is truly a cook's tour of a very famous compiler.

Any programmer can tell you — compilers are a mystery fit for the talents of a Holmes, a Wolfe, or a Marlowe.

A programmer might wonder why the minimum program size is 12K or where the stack is located. If he's lucky, his questions regarding compiler operation are answered in the documentation. If he's not, he might wonder why he became a programmer

In order to clear up some of the mystery of Small C, I'll discuss the steps which occur between the start of compilation through the production of the COM file. In the process we'll move from CP/M into the program and back to CP/M, outlining the sequences a compiler takes to translate a source file of ASCII text into something a processor will understand.

I hope this discussion of my version of the Small C compiler will be helpful, and you can use this general information for your specific application. (Small C is available in the public domain for the 8080, 8088, and the DSI-32.)

C Function Library

One of the most important components of the C compiler is the C function library and its runtime modules — CLIB.REL and the module ULINK.REL. Its structure and contents determine how the program will move from the CP/M environment, through the program activities, and back to CP/M.

Let's assume we're dealing with a source file called SOURCE.C. The distribution disks (Micro C K35 and K36) contain information on running the compiler and on instruction syntax. The disks also include example programs and submit files for producing .MAC, .REL, or .COM files.

(Editor's note: Disks K7 & K8 con-

tain a version of the Small C compiler whose output can be assembled with the ASM assembler. If you can't afford MicroSoft's M80, then this is a good option, but the assembly times are longer and the resulting programs are larger. The version of Small C on K35 and K36 is much nicer to use and is the one discussed in this article. The 8088 and DSI-32 versions should be very similar.)

What The Compiler Does

The CP/M version of the Small C compiler produces an output file of 8080 assembly language mnemonics formatted for use with MicroSoft's M80 Macro Assembler.

The first statement generated by the compiler is JMP CC1 followed by static variable defines (DW, DB, DS). Next comes the program code which starts at label CC1: and continues until all code is generated. After the program code, external defines are generated for calls not found within the program. If the program contains a main(), ULINK is declared as an external define and the variable ZZZCCP is generated. Listing 1 shows a mixed listing output example of the compiler.

Compilation creates a .MAC file. This file is then assembled with M80 to produce a .REL file. The .REL file contains a table of undefined externals which will have to be satisfied by the loader for proper operation.

Finally, SOURCE.REL is loaded using L80, and the CLIB.REL library is searched for modules to satisfy the external defines. As they're found the code is added to the "almost .COM file" and the entry addresses established. If any entry point isn't satisfied, L80 displays the error. Since L80 searches only once and in the forward direction, the library must be constructed with all modules forward referencing. Check LIB80, the Small C DOC files, and the L80 manuals for more details.

Neither the compiler nor M80 produces any module with a program starting point recognized by L80. The only module in the library that has one is ULINK. If the C source file

(continued next page)

```
Listing 1 - Sample Mixed Program
;/#
;## test.c
                Test C Program
;**
;**
                Written in Small-C
;**
                Version 2.10 or later
;**
        JMP CC1
;char data[10], dummy;
DATA::
        DS
             10
DUMMY::
        DS
;int counter, sum;
COUNTER::
        DS
SUM::
        DS
;main(arge,argv) int arge, argv[]; {
CC1:
MAIN::
    counter = 1000;
        LXI H, 1000
        SHLD COUNTER
    sum = counter # 10;
        LHLD COUNTER
        XCHG;;
        LXI H,10
        CALL CCMULT##
        SHLD SUM
    printf("This is a test program\n");
        LXI H.CC2+0
        PUSH H
        MVI A,1
        CALL PRINTF
        POP B
    delay(100);
        LXI H,100
        PUSH H
        MVI A,1
        CALL DELAY
        POP B
    puts("It doesnt do much at all\n");
        LXI H,CC2+24
        PUSH H
        MVI A,1
        POP B
 ;}
         DB 84,104,105,115,32,105,115
         DB 32,97,32,116,101,115,116
         DB 32,112,114,111,103,114
         DB 97,109,13,0,73,116,32,100
         DB 111,101,115,110,116,32,100
         DB 111,32,109,117,99,104,32,97
         DB 116,32,97,108,108,13,0
         EXTRN PRINTF
         EXTRN PUTS
         EXTRN DELAY
         EXTRN ULINK
         ZZZCCP:: DB 0
             End of Listing
```

(continued from page 23)

contains a main() function, ULINK will automatically be defined as an external entry point and loaded by L80 when searching the CLIB.REL library. This forces L80 to generate a jump to the start of the ULINK module as its first three bytes of code. ULINK defines three additional externals, MAIN, ZZBUF, and ZZZCCP.

The Three Externals

MAIN (entry point for the compiled program) is CALLed after ULINK performs all the preliminary operations. ZZBUF is physically and logically the last module in the library (therefore always loaded last), and consists simply of a NOP instruction that marks the beginning of memory storage outside of the program. ZZZCCP is a byte generated by the compiler and used to determine both the stack placement and return path to CP/M.

If ZZZCCP is true, the stack moves to the base of the CCP and returns to CP/M via a RET instruction (having left the CCP intact). This allows for much faster operation of programs at a cost of 800 bytes of stack space. If ZZZCCP is false, the stack moves to the base of the BDOS, the return is performed via a JMP 0, and CP/M is warm booted. Use the -n switch during compilation to make ZZZCCP true.

Listing #2 is the commented source for the module ULINK. It provides the details of program entry, CP/M environment retension, buffer establishment, argument passing, link to user code, and return to CP/M.

Compiled, ULINK is less than 256 bytes so COM files can be quite small. If redirectable I/O were added the minimum file size would increase by as much as 5K.

What ZZBUF Does

Although small, the variable ZZBUF serves an important purpose. It's the last module in the library, and is always loaded last. It's always loaded if ULINK is loaded (remember ULINK defines ZZBUF as external) and marks the physical end of the program file. ULINK uses this point to set up a new

(continued on page 27)

Listing 2 - Source for the Module ULINK

; ulink

Small-C System Library Version 1.0

bу

Fred A. Scacchitti 25 Glenview Lane Roch., NY 14609

11 - 24 - 84

This module is a derivative of RUNTIME.MAC by Glen Fisher and Bill Randle. It contains a minimal implementation of CP/M hooks to allow proper linking of Small-C programs compiled by Version 2.08 (and later) of the Small-C compiler.

This module contains the following routines:

-ULINK entry point just like J. E. Hendrix Vers. 2.1

-Initialization of stack, memory buffers, and argument passing (argv, argc).

call to main()
links to main in user program

-Cleans house and returns to CP/M

Now then here's the starting code

1st - Save CPM's stack pointer, establish file i/o constructs set new default buffer and establish start of available memory.

2nd - Get the default disk and set stack at base of BDOS or CCP depending on the status ZZZCCP. 0 = bdos 1 = cop

3rd - Parse the CPM input line and modify it so that we can pass the C program in the argo, argv form that it expects.

HL = pointer to next argv entry

DE = pointer to next character in command line

B = number of characters left in line

C = argument count (argc)

4th - Call MAIN to commence operation of the user program

5th - Work, work, work and then return to here via exit(), abort() or normal return from program.

6th - Close any open files (buffers are not flushed)

7th - Restore CP/M's stack pointer, select the disk you entered with, reset the default buffer and return to CP/M either via a JMP 0 (ZZZCCP = 0) or RET (ZZZCCP = 1).

```
CBDOS
        EOU
                         ;/* bdos entry point */
                         ;/* CP/M command line */
CPMARG
        EQU
                 128
MAXARG
        EQU
                 24
                          ;/# Maximum number of input args #/
STDIN
        EOU
STDOUT
        EOU
STDERR
STDLST
        EQU
CBDOS
CLOSE
                 16
        EQU
FCBSIZE EQU
                 36
                          ; size, in bytes, of an FCB
BUFFER EQU
                 6
                          ;offset to disk sector buf. in I/O struct.
UNGOT
        EOU
                          ; offset to char ungotten by ungetc()
                          ;file-type flag byte (in unused part of FCB)
FLAG
        EOU
                 33
FREEFLG EQU
                 128
                          :This I/O structure is available
                          ;how long the sector buffer is ;number of I/O buffers
BUFSIZ
        EOU
                 1024
NBUFS
        EOU
TBUFSZ
                 128
                          :size of default disk buffer
        FOII
EXTRN
        MAIN. ZZBUF. ZZZCCP
```

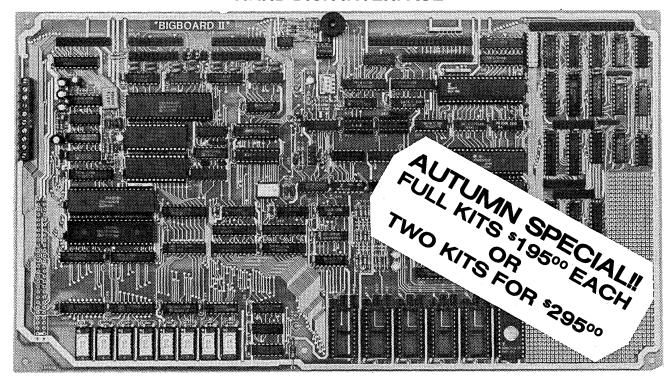
```
ULINK::
                                                                                 MOV
                                                                                                          ; save page in HL
                                                                                         H.A
                                                                                MVI
                                                                                         L,O
                                                                                                          ; where do we put the stack
        I.YT
                 H,0
                                  ; get CPM's stack pointer
                                                                                 LDA
                                                                                         ZZZCCP
                                                                                                          ; let's check
        DAD
                 SP
                                                                                 ORA
                 ZZSTAK
        SHI.D
                                  : save it for later
                                                                                         SETSTK
                                                                                                           ; just below the BDOS
                                                                                 MOV
                                                                                         A, H
        MVI
                 C.26
                                                                                 SUI
                                                                                                          ; just below the CCP
        LXI
                 D, ZZBUF
                                                                                 MOV
        CALL
                 CBDOS
                                  : Set the default buffer out there
                                                                        SETSTK:
SETIO:
                                                                                 SPHL
                                                                                                          ; set stack pointer
        MVI
                 B. NBUFS
                 H, ZZBUF+TBUFSZ+FLAG
        LXI
                                                                                                 ; Init argo
; Pointer to first entry of argy array
                                                                                MVI
                                                                                         C.O
        LXI
                 D, FCBSIZE+BUFFER+BUFSIZ
                                                                                         H, ARGV
                                                                                 I.TT
        HVI
                 A, FREEFLG
SETIO2: MOV
                 M. A
                                          ;set all buffers to free
                                                                         ; CPM does not tell us what the first word of the command
        DAD
                 D
                                          on to next buffer
                                                                        ; line was (the name of pgm), so we fake it by pointing it; to an ascii string with '*' in it
        DCR
        JNZ
                 SETI02
                                           ;if there is one...
        SHLD
                 ZZMEM
                                           ; put it where it belongs
                                                                                         D. PGM
                                                                                                 ; Pointer to 'pgmname' string
                                                                                 LXI
                                                                                 CALL.
                                                                                         SVARG
                                                                                                 ; Save next argument
        anchors
                                                                         ; Ok, now for the real stuff. Set DE pair to point to
                 away [sic]
                                                                        ; CPM command line and start searching for arguments
                                                                                         D, CPMARG; Pointer to CPM arg line
                                                                                 LXI
                                                                                 LDAX
                                                                                                    Load # character in line
                                                                                         D
                                                                                 MOV
                                                                                         B.A
                                                                                                    Save it in B
                                                                        NXTSP:
                                                                                 INX
                                                                                                    Point to next character
                                                                                         D
                                                                                 DCR
                                                                                                    Decrement character count
                                                                                         ENDCMD
                                                                                 JM
                                                                                                    End of cmd line
                                                                                 LDAX
                                                                                                    Load next character in line
EXIT::
                                                                                 CPI
                                                                                                    Space?
        MVI
                 B, NBUFS
                                  ; Prepare to scan for open files
                                                                                         NXTSP
                                                                                                    Yes...continue searching
        MVI
                 C, CLOSE
                                                                                 CALL
                                                                                         SVARG
                                                                                                    Nope, save starting point of this arg
        LXI
                 H.ZZBUF+TBUFSZ+FLAG
        LXI
                 D,FCBSIZE+BUFFER+BUFSIZ
                                                                        ; Loop looking for either end of line of a space
SCANEM:
        MOV
                                  ; Get free flag
                                                                        NXTCH:
                                                                                INX
                                                                                                    Point to next character
        CPI
                 PREEFLG
                                  ; Is it free ?
                                                                                 DCR
                                                                                         В
                                                                                                    Decrement character count
        JΖ
                 NOPEN
                                  ; Yes - not open, go get next
                                                                                 JM
                                                                                         ENDWRD
                                                                                                    End of cmd line, but need to end arg
        PUSH
                 В
                                       - prepare to close
                                                                                 LDAY
                                                                                         D
                                                                                                    Load next character in line
        PUSH
                D
                                                                                 CPI
                                                                                                    Space?
        Push
                                                                                         NXTCH
                                                                                 JNZ
                                                                                                    Nope...keep looking
        LXI
                 D,-FLAG
                                                                                                  ; Yes, replace it with a zero byte
                                                                                 MVI
                                                                                         A,0
        DAD
                D
                                                                                 STAY
                                                                                         D
        XCHG
                                  ; DE --> Start of FCB
                                                                                         NXTSP
                                                                                                  ; Look for start of next arg
                                                                                 JMP
        CALL
                 CRDOS
                                   Close the file
                                                                        ENDWRD: MVI
                                                                                         A,0
        POP
                H
                                  ; Restore scan setup
                                                                                 STAX
        POP
                D
                                                                                                  ; Zero B (BC now is 16 bit arge)
                                                                         ENDCMD: MVI
                                                                                         B.0
        POP
                В
                                                                                 PUSH
                                                                                                    First arg to main procedure
                                                                                         В
NOPEN:
                                                                                         H, ARGV
                                                                                 LXI
                                                                                                    Point to argy array
        DAD
                D
                                  ; Point to next flag
                                                                                 PUSH
                                                                                         H
                                                                                                    Second argument to main procedure
        DCR
                                  ; Last one ?
                 B
                                                                                 MVI
                                                                                         A,2
                                                                                                  ; Load up the argument count
        JNZ
                 SCANEM
                                  ; No. - keep scanning until done
                                                                                 CALL
                                                                                         MAIN
                                                                                                  ; Transfer to the C world....
        MAI
                 C,26
                                                                        ;
                                                                                 JMP
                 D. 80H
                                                                                         0
        LXI
        CALL
                 CBDOS
                                  : Reset the default buffer
        LHLD
                 ZZSTAK
                                                                        SVARG:
                                                                                MOA
                                                                                         M,E
                                                                                                  ; Save pointer to start of string
                                  : Load stack pointer
        SPHL
                                                                                 INX
                 ZZZCCP
                                                                                         M,D
        LDA
                                                                                 MOV
                                  : How do we get back ?
        ORA
                                                                                 INX
        RNZ
                                  ; this way to CCP
                                                                                 INR
                                                                                         C
                                                                                                  ; Increment argo
                                                                                 RET
                                                                        PGM:
                                                                                         DB
                                                                                                  ...,0
                                                                        ARGY:
                                                                                                  MAXARG#2
                                    this way to warm boot
                                                                                         DS
                                                                        ZZDFLT::
                                                                                                           ; default disk
        I.DA
                 ZZDFLT
                                  ; Grab orig. logged-in disk
                                                                                         DR
                                                                                                  ٥
        MOV
                 E,A
                                                                        ZZSTAK::
                                                                                                           : CP/M's stack
        DCR
                                  ; (cvt. back to 0-n)
                                                                                         DW
                                                                                                  n
        MVI
                 C. 14
                                    and log it in again
                                                                        ZZMEM::
                 CBDOS
                                  ; (mod to cbdos (fas))
        CALL.
                                                                                         DW
                                                                                                  0
                                                                                                           ; useable memory pointer
        IVM
                 C,25
                                  ; get logged-in disk
                                                                        ZZTEMP::
                                                                                                           : available to anyone
        CALL
                 CBDOS
                                                                                         D₩
                                                                                                  0
        INR
                 ZZDFLT
        STA
                                  : save it
                                                                                 END
                                                                                         ULINK
        LDA
                 CBDOS+2
                                  ; get base of BDOS
```

NEW LOWER PRICES!

NEW LOWER PRICES!

"BIG BOARD II"

4 MHz Z80-A SINGLE BOARD COMPUTER WITH "SASI" HARD-DISK INTERFACE



\$545 ASSEMBLED & TESTED

Jim Ferguson, the designer of the "Big Board" distributed by Digital Research Computers, has produced a stunning new computer that Cal-Tex Computers has been shipping for a year. Called "Big Board II", it has the following features:

■ 4 MHz Z80-A CPU and Peripheral Chips

The new Ferguson computer runs at 4 MHz. Its Monitor code is lean, uses Mode 2 interrupts, and makes good use of the Z80-A DMA chip.

■ 64K Dynamic RAM + 4K Static CRT RAM + 24K E(E)PROM or Static RAM

"Big Board II" has three memory banks. The first memory bank has eight 4164 DRAMs that provide 60K of user space and 4K of monitor space. The second memory bank has two 2Kx8 SRAMs for the memory-mapped CRT display and space for six 2732As, 2Kx8 static RAMs, or pin-compatible EEPROMS. The third memory bank is for RAM or ROM added to the board via the STD bus. Whether bought as a bare board or assembled and tested, it comes with a 2732 EPROM containing Russell Smith's superb Monitor.

■ Multiple-Density Controller for SS/DS Floppy Disks

The new Cal-Tex single-board computer has a multiple-density disk controller. It can use 1793 or 8877 controller chips since it generates the side signal with TTL parts. The board has two connectors for disk signals, one with 34 pins for 5.25" drives, the other with 50 pins for 6" drives.

■ Vastly Improved CRT Display

The new Ferguson SBC uses a 6845 CRT controller and SMC 8002 video attributes controller to produce a display rivaling the display of quality terminals. There are three display modes: Character, block-graphics, and line-graphics. The board emulates an ADM-31 with 24 lines of 80 characters formed by a 7x9 dot matrix.

■ STD Bus

The new Ferguson computer has an STD Bus port for easy system expansion.

■ DMA

The new Ferguson computer has a Z80-A DMA chip that will allow byte-wise data transfers at 500 KBytes per second and bit-serial transfers via the Z80-A SIO at 880 Kbits per second with minimal processer overhead. When a hard-disc subsystem is added, the DMA chip makes impressive disk performance possible.

\$145 PC BOARD WITH 16 PARTS

SIZE: 8.75" x 15.5"

POWER: +5V @ 3A, +-12V @ 0.1A

■ "SASI" Interface for Winchester Disks

Our "Big Board II" implements the Host portion of the "Shugart Associates Systems Interface." Adding a Winchester disk drive is no harder than attaching a floppy-disk drive. A user simply 1) runs a fifty-conductor ribbon cable from a header on the board to a Xebec controller that costs only \$295 and implements the controller portion of the SASI interface, 2) cables the controller to a Seagate Technology ST-506 hard disk or one compatible with it, and 3) provides power for the controller-card and drive. Since our CBIOS contains code for communicating with hard-disks, that's all a user has to do to add a Winchester to a system!

■ Two Synchronous/Asynchronous Serial Ports

With a Z80-A SIO/O and a Z80-A CTC as a baud-rate generator, the new Ferguson computer has two full RS232-C ports. It autobauds on both.

A Parallel Keyboard Port + Four Other Parallel Ports for User I/O

The new Cal-Tex single-board computer has one parallel port for an ASCII keyboard and four others for user-defined I/O.

■ Two Z80-A CTCs = Eight Programmable Counters/Timers

The new Ferguson computer has two Z80-A CTCs. One is used to clock data into and out of the Z80-A S1O/O, while the other is for systems and applications use.

■ PROM Programming Circuitry

The new Cal-Tex SBC has circuitry for programming 2716s, 2732(A)s, or pincompatible EEPROMs.

■ CP/M 2.2**

CP/M with Russell Smith's CBIOS for the new Cal-Tex computer is available for \$150. The CBIOS is available separately for \$25.

**CP/M is a registered trademark of Digital Research.

CAL-TEX COMPUTERS, INC. 12788 HWY. 9 · BOULDER CREEK, CA 95006 · (408) 338-2572

Terms: Orders paid for with a cashier's check or bank card will be shipped within three working days. Orders paid for with a personal check will be shipped within three weeks. Add \$5 for packing & shipping in North America.

(continued from page 24)

ure 1 - Memory	√ Map		FCB #2 36 bytes File Construct 6 bytes
Address	Code		File Buffer #2 1024 bytes
			•
100	JMP ULINK:		•
			FCB #8 36 bytes
103	User program - Static Variable Storage		File Construct 6 bytes
	followed by		File Buffer #8 1024 bytes
	User program code		•
	followed by		Allocatable Memory
	ULINK:		•
	followed by	•	•
	Library Modules		
	ending with ZZZBUF	D400	CCP
	ZZZBUF: marks the physical end of program		Stack at base of CCP if ZZZCCP = 1
What	follows is generated by the runtime module	DC06	BDOS
	xists outside of program code	2000	Stack at base of BDOS if ZZZCCP = 0
	128 byte new CPM default buffer	EA03	BIOS
	FCB #1 36 bytes	F000	Monitor
	File Construct 6 bytes		
	File Buffer #1 1024 bytes	FFFF	End of Memory

default CP/M file buffer. (We want to preserve the original which may contain arguments passed to the program.)

The new default buffer is followed by eight 1K file buffers along with their FCBs and table info. Since none of this is set up until runtime, the program doesn't contain a lot of excess buffer space, which not only occupies valuable disk space, but also increases program loading time. I chose the number of file buffers and their size to suit my needs.

Following the file buffers lies a pointer used by the dynamic memory allocation/deallocation functions — calloc(), malloc(), free(), cfree(). The

scheme employed for memory management must be handled with extreme caution. As blocks of memory are allocated, stack collision is checked, and if safe, a pointer is placed at the end of the block. When a block is deallocated, its memory (and all memory above it) is returned to the system.

A word of caution: be sure to use a first in last out scheme with these functions. A more sophisticated scheme could track all allocated and free memory, but usually at a significant code overhead.

The Memory Map (Figure 1) depicts how a typical C program would go together for a Xerox 820-II. Actual

addresses for CCP, BDOS, BIOS, and Monitor vary with different systems.

One final comment: if you are compiling a function which doesn't contain a main(), none of the runtime code or variables are defined, and no external buffers are established.

Editor's note: If you're interested in learning more about the insides of Small C (or are interested in creating your own compiler) check out "The Small-C Handbook" by James E. Hendrix (we had trouble finding copies because it's almost out of print). It's clearly written and fun to read as well as a real education.

CP/EM

CP/M[™] 80 Emulation for MS-DOS[™]

- Z80 Emulation
- CP/M Version 2.2 Compatible
- Accelerator Compatible
- Serial Program Utilities Included
- FAST-Written in Assembly Language

\$79.95



The Intelligent Computer Users Group P.O. Box 10118 • Rochester, NY 14610 (716) 425-2519

IBM is a trademark of International Business Machines. MS-DOS is a trademark of Microsoft Corporation. CP/M is a trademark of Digital Research Incorporated.



Advanced CPU for the IBM PC

- Faster Program Execution Up to 30%, 50% and more!
 - Full 8088/6 Compatibility
 - Extended Instruction Set
 - 8 Bit and 16 Bit Bus Versions Available

\$49.95*

*5 MHZ for the IBM PC





Dealer inquiries welcome.

NEW! J.B. FERGUSON, INC. NEW!

ONE MEGABYTE RAM DISK FOR 820-1 & BIGBOARD-1

- THIS IS THE FASTEST RAM DISK THAT YOU CAN BUY
- EASY INSTALLATION WITHOUT ETCH CUTS, CABLES, ETC.
- USES **NONE** OF YOUR PRECIOUS I/O OR THE CPU SOCKET
- THIS RAM UPGRADE WORKS BEYOND 4 Mhz.
- ADDS ONLY 1/2 INCH TO THE OVERALL HEIGHT OF THE BOARD
- CONVENIENT PLUG-IN DESIGN
- ALL 1 MILLION BYTES ARE MEMORY-MAPPED
- COMPATIBLE WITH SWP DOUBLE DENSITY
- SUPPORTED BY MICROCode CONSULTING PLUS2 ROM SET

This product comes with complete machine-drawn schematics, and a full theory of op.
Assembly, installation and test procedures are thoroughly documented. PAL code is included, and extra PALs are available. A PAL is shipped with each system. RAM disk software is included with source on disk. Please specify 5 or 8 inch disk, and 820-1 or BIGBOARD-1.

P.C. board, interconnect hardware, documentation, PAL and software	\$ 75.00
Kit w/o RÁM (all TTL, Bypass capacitors,sockets, plus all of above)	
SPECIAL !!! 150 nS 256K dynamic RAMs when ordered with the kit	
SPECIAL !!! QUARTER-MEG VERSION OF ABOVE WITH RAM (820-256K)	125.00

820-2 B SIZE SCHEMATICS, ETCH 1 OR ETCH 2	15.00
820-1 B SIZE SCHEMATICS	15.00
820 RESET SWITCH	3.00
820 VIDEO CABLE, CONNECTS 820 TO SEPARATE-SYNC	
MONITOR, W/PROVISIONS FOR BRIGHTNESS POT	10.00
820 CBIOS AND ROM SOURCE, 5 4" OR 8" DISK	35.00
820 5 4 DUAL DRIVE DISK CABLE W/POWER CONN	20.00
820 NINE PIN POWER CONNECTOR (PLUGS INTO 820)	
820 NINE PIN PC CONNECTOR (SOLDERS ONTO 820)	4.00
820-2 FLOPPY DISK CONTROLLER SCHEMATIC	
CP/M PRIMER (XEROX CP/M HANDBOOK)	
XEROX WORDSTAR HANDBOOK	4.50

ASTEC POWER SUPPLIES

These power supplies are new 65 WATT off-line switchers. Four independent outputs rated at:

+5v 6A, +12V 1.2A, +12V 2.1A, -12V .25A SIZE: 7.7"W x 2.0"H x 4.2"D

This supply will comfortably power an 820 w/ CRT. keuboard. & dual 5" floppies.

NEW \$35.00

820-1 COMPOSITE VIDEO ADAPTER Assembled and tested. Plug-in design. Produces very high-quality video. RCA phono jack output.

NEW PRICE

\$15.00

J.B. Ferguson, Inc. P.O. Box 300085 Arlington,Texas 76010 (817) 640-0207

CLOSEOUT !!

820-1	•			•	Į	\$	45.00
820-2							45.00

These computer boards have all the TTL, capacitors, resistors, connectors, Z80 peripheral devices, and the baud rate generator. Only the CPU, the ROMs and the disk controller is not included. Schematics included.

ԱԹ−Ո

INDUSTRIAL CONTROLLER

This board was designed to be a building block for Z80 based control systems.

2.5.4.-or- 6 Mhz
BIGBOARD-1 style SIO with current loop option
DUAL BIGBOARD-1 STYLE PIO (32 BITS)
CTC and WATCHDOG TIMER
SUPPORTS MODE 2 INTERRUPTS ON ALL I/O
2300 PLATED-THRU-HOLE PROTOTYPING AREA
16K MIX OF RAM, ROM -or- EEPROM

TERMS: MasterCard/YISA, money order, certified check, UPS cash COD. Allow 2 weeks for personal or company checks to clear. Add \$5 for shipping/handling. Texas add 5.125% state sales tax.

The Xerox 820 Column

By Mitchell Mlinar

The Z80 SIO is smarter than the Z80, and in many ways it's more difficult to deal with. In this issue Mitch programs the SIO to send and receive just about any type of asynchronous character ever devised. Next issue Mitch looks at the 8088-based PC clones that Xerox has begun unloading.

Xerox has been very quiet lately. The only interesting thing I've heard since the last column is that Xerox has expanded its support of 16-bit machines; there are several IBM clones that now offer full Xerox Americare service.

Service contracts on computer equipment are offered on all systems sold by Xerox and many that are not. My RQP/M (an 820-I) has suffered through some troubled hardware times with its 8" disk drives. I had them in Xerox service a few times, but neither Xerox nor I could find the problem. Finally, a replacement logic board did the trick. Considering what it could have cost me without the service contract, and the excellent turn-around (within 48 hours every time), I did not hesitate to renew my contract.

Z80-SIO

In previous segments, I examined the Z80 interrupt mechanism and CTC chip. This time, I will plunge into the most complicated support chip of the set — the Z80 SIO.

The SIO (Serial Input/Output) chip is a two-channel peripheral which is almost too versatile; the manual for this chip is a mere 48 pages long. Not only does the SIO support "simple" asynchronous communication, it also handles synchronous protocols such as the IBM bi-synchronous mode, HDLC, and IBM SDLC. (If you are versed in the last three terms, skip the rest of the article as you know more than I do.)

Most serial communication is asynchronous, although a notable exception are the packet radio users who employ HDLC. (I would encourage anyone who uses the 820 in packet radio to write an article about it.) I will only discuss asynchronous in this column.

Signal	Name	Z80 Direction	Pin Number COMM	for Port PRINTER
Tx	Transmit	Output	2 3 5	3 2
Rx	Receive	Input	3	2
CTS	Clear-to-send	Input	5	4
RTS	Request-to-send	•		5
DTR	Data-Terminal- Ready	Output	20	8
DCD	Data-Carrier- Detect	Input	8	20
GND	Ground		7	7
Bit 7 6 0 1 1 1	7-bit Rx x s	Register 3 let to 1 for luto-enables	43210	
B1t 7 6	Wri:	te Register		0
	x16 olook 0	0 1 1-	stop bit x	0 no parity 1 odd parity 1 even parity
Bit 7	Write 6 5	Register 5	(Transmit) 432 1	0

The architecture of the SIO offers a nearly full asynchronous signal set (often called Modem control) which are connected to the COMM (port A of the SIO) and PRINTER (port B) as shown in Figure 1.

DTE Vs. DCE

The COMMunications port is configured for DTE (Data Terminal Equipment) whereas the PRINTER port is configured as DCE (Data Communications Equipment). Notice the duality between the pins (2-3, 4-5, 8-20), which is why a straight-through cable to your modem (which is DCE) works fine from your COMM port but not from your PRINTER port. DTE must always connect to DCE (unless you swap wires in the cable). It is possible to change jumpers on the 820 board to make the COMM port DCE (the PRINTER port is fixed).

Part of the Z80's task upon powerup in the 820 is to initialize the serial port's baud rate, frame type, and mode. It is not complicated, merely confusing.

BAUD RATE — the speed of transfer in PBS (Bits-Per-Second) ranging from 110 to 19200. The baud rate is determined by a clock signal supplied by the COM 8116 chip; I'll cover that later.

FRAME TYPE — bit width (5-8), stop bit (1, 1.5, or 2), and parity (none, even, odd). Nearly all applications use either 7- or 8-bit transfer, 1 stop bit,

and no or odd parity. Two types used on the the Xerox are:

8-bit 1-stop no-parity — nearly always used with modems (COMM). 7-bit 1-stop odd-parity — Diablo printer default (PRINTER).

MODE — the clock slice rate, set to x16 for all asynchronous applications.

Programming the Z80 SIO can be confusing as there are (gulp!) ten separate control registers inside the chip (3 input, 7 output) done through two ports. However, only a few need concern us. Z80 programming ports (in decimal) are as follows:

	COMM	PRINTER
Data	4	5
Control	6	7
Baud	0	12

By now, you might be wondering how 10 registers can be accessed using a single control port (I did). The SIO sneaks around this by requiring 2bytes to program each register: the first is the register number, and the second the programming byte. After the second byte is sent, register 0 is automatically selected. (Hence, ye be properly warn'd to Disable Interrupts while initializing the SIO.) To change the mode and frame type you must write to three registers (a 6-byte transfer to the SIO control port). These registers are partially described in Figure 2 with bit 7 the high bit (or MSB) and bit 0 the low bit (or LSB).

(continued next page)

(continued from page 29)

See, I said it was confusing! For example, you may notice that it is possible to set different bit widths for transmit and receive. In a word, DON'T! Two items need further explanation:

PARITY — the number of 1s (or 0s) in the byte. Even parity, for instance, means that the total number of 1s in the character (plus parity) will be even. If the character contains an odd number of 1s then the parity bit is set to 1 (to make the total even). If the character contains an even number of 1s then the parity bit is set to 0. If an error changes one bit in a character then the other end will detect the problem. In an error changes two bits then the problem won't be detected.

AUTO-ENABLE - a nice feature of the SIO which is often ignored, but can handle hardware handshake automatically. On transmit, the SIO checks the CTS line and will not transmit the character until CTS is true. Similarly, the SIO will not accept any character until DCD is also active. Thus, the

Figure 3 - Programming the COMM and PRINTER Ports

COMM port (6): 8-bit 1-stop bit no-parity

Byte #	Value (hex/binary)	Description
1	05 / 00000101	Write register 5
2	EA / 11101010	8-bit Tx with DTR and RTS set
3	04 / 00000100	Write register 4
4	44 / 01000100	x16 clock, 1-stop bit, no parity
5	03 / 00000011	Write register 3
6	C1 / 11000001	8-bit Rx

PRINTER port (7): 7-bit 1-stop bit odd-parity

	-	
Byte #	Value (hex/binary)	Description
1	05 / 00000101	Write register 5
2	AA / 10101010	7-bit Tx with DTR and RTS set
3	04 / 00000100	Write register 4
4	45 / 01000101	x16 clock, 1-stop bit, odd parity
5	03 / 00000011	Write register 3
6	61 / 01100001	8-bit Rx auto-enables

usual (and simple) method of checking xmit/recv buffer status can still be used instead of having to check DCD and CTS in software.

Figure 3 gives a quick example (or two) which may help - namely programming the COMM and PRINTER ports for the default configurations in the Xerox 820. Each group of six bytes is sent in succession to the designated port.

Next Time

As you can see, I ran out of room again, so I'll finish the SIO next time. Looking ahead, I see several hardware/software projects for the 820 including a CHEAP parallel port EPROM programmer (software will be free off the RQP/M) and a hard disk adaptor.

If you have any suggestions for columns, comments, gripes, or some useful information, please write or call the RQP/M at (213) 320-9309.

Z80A FOR CP/M 2.2 LITTLE BOARD™/Plus

8 BIT

THE LITTLE BOARD ™

INTEL 80186 FOR PC-DOS LITTLE BOARD ™/186

16 BIT

NEW! TWO BOARDS TO CHOOSE FROM! THIRD GENERATION SINGLE BOARD COMPUTERS!

> **COMMON FEATURES** OF BOTH BOARDS:




- * DD FLOPPY CONTROLLER ON BOARD
- **TWO RS232 SERIAL PORTS**
- **CENTRONICS PRINTER PORT**
- * SCSI HARD DISK INTERFACE.
- * ASSEMBLED, TESTED, READY TO USE

BY AMPRO!

NOTE: BOTH OF THESE NEW LITTLE BOARDS™ WORK FINE WITH OUR POPULAR ZRT-80 TERMINAL BOARD KIT FOR \$89.95.

DISK DRIVE SPECIAL! 1/2 HT. DS-DD 40 TRACKS PERFECT FOR LITTLE BOARD '\$79.95 ea. 2 FOR \$139.00



FEATURES:

8 MHZ INTEL 80186 FOR TRUE 16 BIT

128K OR 512K RAM

- WILL BOOT STANDARD PC DOS 3 TIMES COMPUTING POWER OF A P.C. RUNS THOUSANDS OF "MS-DOS" GENERIC **PROGRAMS**
- COMES WITH MS-DOS COMPATIBLE ROM-**BIOS AND UTILITIES**
- PC-SUPPORT SOFTWARE AND SOURCE **AVAILABLE FOR \$89.00**

MULTI-LAYER PC BOARD FOR LOW NOISE

\$41900 (A & T, 128K) \$49900 (A & T, 512K)

FEATURES:

- * 4 MHZ Z80A CPU
- * 64K RAM

SALES SUBJECT TO THE TERMS OF OUR 90 DAY LIMITED WARRANTY. FREE COPY UPON REQUEST.

- * COMES WITH CP/M 2.2 DISKETTE + ZCPR3
- * READS OR WRITES TO DOZENS OF POPULAR 51/4 IN. FLOPPY FORMATS
- * 2732 BOOT EPROM
- * USE +5VDC @ .95A AND +12VDC 50MA
- * WORKS WITH 40 OR 80 TRACK DRIVES

 $^{\$}299^{00}$ (A & T WITH CP M 2.2)

Digital Research Computers

(OF TEXAS)

P.O. BOX 381450 • DUNCANVILLE, TX 75138 • (214) 225-2309

TERMS: Shipments will be made approximately two weeks after we receive your order. VISA, MC, cash accepted. We will accept COD's with a \$75 deposit. Balance UPS COD. Add \$4.00 shipping. USA AND CANADA ONLY

HiSpeed C Library

- A complete and accurate REFERENCE MANUAL for your desktop. Matching library FUNCTIONS for Software Toolworks C/80 in Microsoft M80/L80 REL format. Disk SOURCE CODE to all functions and utilities. Works under Digital Research CP/M 2.2.
- Develop portable applications using Bell Labs Unix V7 conventions. Designed from Kernighan & Ritchie, Harbison & Steele, Banahan & Rutter, Sidebottom & Wortman and Donald Knuth's three-volume set.
- · Settable dynamic buffers. Full stream I/O. Transcendentals. Strings. Math. Searching & sorting. Timing. Compact code (K&R HELLO. COM is 254 bytes). Up to 255 files. Direct-disk. Directory. Memory management. High-speed seek. Fastest block reads. System access. Speed and code size optimization. Automated compile, assemble and link. Ideal incremental development.
- · Useful C Utilities: Xref, Beauty, Calls, BoldList, Archive, Portable Source Generator, Jump-on-error Monitor.
- Sample Programs: Learn or teach C style using source code from textbooks, scholarly periodicals and popular
- · No royalties. No copy protection. No limitations on educational use. No extra charges.
- Reference Manual with library object code on disk \$29.95
- · Source code archives and utility sources on disk . .
 - \$19.95

D

 Phone orders shipped immediately. Write or Call today for free brochure.

Viking C Systems 2243 South Belaire Drive Salt Lake City, UT 84109 1-801-466-6820/Grant



OUTSTANDING PROGRAMS For Your CP/M 2.2 System. . .

Auto Spool/80

Bring the power of a mainframe spooler to your CP/M 2.2 system. AutoSpool/80 features:

- · Nearly unlimited storage capacity
- Multiple copies
- Printer controls, including pause for next page, resume print from middle of job, and presettable configuration of pitch and lines per inch.
- · Smart file handling, including control of printing order, wild cards in file names, and individual cancelling

\$15.00

At last! Run all your .COM files from menus, arranged any way you like, nested to any level! No modifications to .COM files required. CHAIN2 chains to your .COM file, then causes it to chain back to the menu when it exits. Menu program supplied.

Displays the contents of your .REL relocatable files. These files are the output of many assemblers and compilers, used for linking into .COM files.

Prints your message sideways in big block letters. Variable size characters. Requires no special printer. Composes characters with a second message.


ALL OF THE ABOVE: \$59.95 30-DAY MONEY BACK GUARANTEE

ANAHEIM SOFTWARE 13814 Hawes St., Dept. M Whittier, CA 90605 (714) 863-9044









ONE PACKAGE FOR ALL CPIM SYSTEMS!

- 100% compatible with CP/M 2.2 and resides in same space
- Uses your computer's hardware/software clock
- 10-15% faster disk read/write
- User-selectable default drive/user area
- Automatic disk re-logging
- Full Access to ALL 31 user areas
- Completely replaces BDOS and CCP
- Efficient backup utility
- Requires QBIOS or CP/M 2.x
- 9 new transient commands, 5 new system calls

AUTOMATIC INSTALLATION TO ANY CPIM SYSTEM

QP/M is automatically written to your system tracks, using QINSTALL and your SYSGEN program.

KayprolXeroxIBB-I BIOS Available

MICROCode offers a custom BIOS for Kaypro and Xerox/Big Board owners on a bootable QP/M disk.

COMPLETE QPIM PACKAGE with Documentation Includes

Sorted DIRectory program. Displays time/date, system files, and LBR directories.

QBACKUP Copies and venties only new or updated files

QINSTALL QPIP Installs QP/M on system tracks. All PIP functions, plus copies files with current or

existing time/date.
All STAT functions, plus shows or changes file

OSTAT date(s), archive bit, and MORE.

QSUB Replaces SUBMIT and XSUB. Has nesting capability,

internal command set (including conditionals),

embedded XSUB, and more.

Creates time/date initialization module (supports **TDCNFG**

software clock, Z-Time or Optronics clock). **QBIOS:** Available for the Kaypro, Xerox 820-I, Xerox 820-I and BigBoard-I with Emerald Microware or SWP Dual Density (820-1/8B-I). QP/M bootable disk will be shipped if QBIOS is ordered

with QP/M. (No installation required!)

NEW PRODUCTS FROM MICROCODE

KEYMAP: Not just another keyboard configuration program! Written exclusively for the Xerox 820/820-II. Full ON-SCREEN keyboard image while editing. Create your own function keys! Multiple custom keyboards can be created, and any 2 can be instantly toggled.

SMARTROMS: Add 820-II features to your 820-I/BigBoard-I. Provides real-time clock, screen dump, screen/program pause, dumb terminal mode, reset with CTRL/ESC, CRT blanking after 11 minutes of idle time, 7 or 8-bit keyboard mode, 820-II (4.0x) compatible vectors, and MUCH MORE! Replaces your socketed ROMs (no soldering!).

rnict3	
QP/M	\$60.00
OBIOS FOR OP/M	\$20.00
KEYMAP	
SMARTROM SET(single density)	\$30.00
SMARTROM SET(single density) For SWPS40.00PLUS 2 (Emerald)	\$50.00

When ordering, please specify your computer system and media preference (8" IBM 3740 or any popular 5.25" format).

Please add \$3.00 shipping/handling (U.S. & Canada) for UPS shipment, or \$8.00 for foreign air mail. CA residents please add local sales tax (6% or 6.5%). VISA and MasterCard are accepted (add 3%). FREE information packet available upon request.

> **MICROCode Consulting** Department M5 Box 9001





Torrance, CA 90508-9001 (213) MICROCD (24-hour recorder)

ATTENTION KAYPRO AND XEROX 820 OWNERS

EMERALD MICROWARE BRINGS YOU THE HARDWARE AND SOFTWARE THAT YOU NEED TO GET THE BEST VERSATILITY AND EFFICIENCY FROM YOUR SINGLE BOARD MICROCOMPUTER, WITH GOOD PRICES AND SUPPORT.

X120 DOUBLE DENSITY CONTROLLER BOARD

Unsurpassed double density operation, designed for easy mounting on the Xerox 820-1 (or BBI). Uses the 2793 double density

- Runs any combination of 5 1/4" or 8" disk drives, up to four at a time
- Standard 34 and 50 pin Shugart compatible disk drive connectors on board, as well as returning signals to connector on
- On board circuitry handles clock and data separator switching from drive select
- Composite video adaptor on X120 board
- 3 1/2" x 4 1/2" high quality, solder masked, double sided board with manual and schematic
- Designed to work with XPRO or PLUS2 rom sets.

Bare board	00
Board assembled and tested\$120.0	
Board with full kit\$ 95.0	
WD2793 controller chip\$ 24.0	
Hard to find parts set\$ 12.0	วด
See below for board with rom packages	

XPRO ROM SET by Micro Cornucopia

Turns your Xerox 820-1 into a Kaypro compatible with superior speed and versatility.

- Runs 63K system for more available TPA
- Fast video and parallel keyboard drivers
- Auto-boot capability, boots from 8" or 5 ¼"
- · Rom monitor functions with menu of options
- · Centronics and serial printer drivers included, selectable using
- 98% software compatible with both Xerox 820 and Kaypro
- Automatically selects disk formats for:
 - Kaypro II 191K, SSDD, 48TPI, 5 1/4"
- Kaypro 4 390K, DSDD, 48 TPI, 5 1/4" Kaypro 8 784K, DSQD, 96 TPI, 5 1/4" Xerox 820-1 82K, SSSD, 48TPI, 5 1/4"
- IBM 3740 241K, SSSD, 8" (standard Xerox 8")
- 8"SSDD 596K (same as BB II) 8" DSDD - 1.212M
- True double sided operation
- Can be operated with a terminal for console device
- Includes disk format program, sysgens, CBIOS source, easy install files, manual, and 2716 roms
- · Works with X120 board for double density
- XPRO Rom Set\$ 49.95

PLUS2 ROM SET by MICROCode Consulting Turns your Xerox 820-1 or BBI into Kaypro compatible with superior speed and versatility.

- Boots from 820-1 disk or our advanced BIOS
- · Bank selected for efficient use of program memory
- Automatically logs on to 8 and 5 ¼ "disks
- · Adds inverse and low intensity video capability
- Logical to physical drive mapping
- · Has advanced error handling and recovery
- Includes real time clock using existing CTC
- Has Xerox rom monitor commands
- Supports multiple disk formats with utility program
- · Includes disk format program, CBIOS source, utility programs, manual, and 2716 roms
- Works with the X120 board for double density
- PLUS2 Rom Set\$ 49.95

Board and Rom Set Package Prices:

X120 Board A&T with rom set (specify).....\$160.00 X120 Bare Board with rom set\$ 72.00 X120 Full Kit with rom set\$139.95 Call for other package prices

Include \$3.00 for Shipping and Handling (under 2 pounds); \$6.00 for COD: 3% for Bankcards. Add \$3.00 for each disk drive or cabinet. Phone hours - 8:30am to 5:00pm weekdays; 10:00pm to 7:00am by modem (503-642-1860) seven days a week.

UNIFORM by Micro Solutions

The solution to the diskette incompatibility problem. This program allows files to be run or transferred back and forth between close to one hundred different computer formats, including 96 TPI-5 1/4", and 8" diskettes. Lists computers by name, with no special technical knowledge required. Transfers between CP/M, MS-DOS, PC-DOS, and TRS-DOS formats. Versions available from stock for Kaypro, Xerox 820-II, Morrow Micro Decision, Xerox 820-1 with XPRO rom set, IBM-PC. Uniform\$ 64.95

QP/M by MICROCode Consulting

At last an inexpensive replacement for CP/M, with full CP/M compatibility, and many enhancements. Includes 5 new system calls, and 9 new transient commands including time/date stamping of files, backup utility, and menu driven configure program. Runs on Z80 systems, in the same space as CP/M 2.2. Available as bootable disk (does not require CP/M!) for the Xerox 820-I, 820-II, or the Xerox 820-1 with XPRO rom set. QP/M with BIOS for PLUS2 or XPRO rom \$ 64.95 QP/M with BIOS for Xerox 820-I or 820-II \$ 80.00 QP/M without BIOS (not bootable) \$ 60.00

SMART ROMS by MICROCode Consulting

Add many Xerox 820-2 features to your single density 820-1. Real-time clock, screen dump, automatic crt blanking printer routines. No soldering required. \$ 30.00

SEMIDISK 2 MBYTE DISK EMULATOR by SemiDisk Systems

Tired of waiting? The SemiDisk ram based disk emulator board is the single, most significant speed improvement that you can make to your system. And it's BIG enough to get both your program AND your working files on the SemiDisk at the same time, no waiting for one or the other to be accessed from a disk drive. Print buffer software included. Low power consumption - picks up its power directly from your system, with an optional battery backup package available. Works on Xerox 820, Kaypro, or any other Z80 based system.

2MB SemiDisk Board-assembled \$995.00 Optional battery backup unit\$150.00

PANASONIC HALF HEIGHT DISK DRIVES

The finest new half height, 5 1/4" disk drives - Fast, reliable, with lower power consumption. Include \$3.00 each for shipping

WD1002 HARD DISK CONTROLLER BOARD

Western Digital's popular 1002-05 controller board for 51/4" hard disks. Has the same profile as drive, and can be used with most host boards (40 pin bus)......\$185.00

XEROX ACCESSORIES

Our stock changes frequently due to quantities and availability of these items, please call to check stock and get shipping charges before ordering.

Power connectors for 820 board (pc) or PS (cable) \$ 2.50 Switching power supply for 8" drives\$ 69.00 Xerox 820 (1 and 2) boards, working......\$ 95.00 Parallel ASCII keyboard (not Xerox) made by Keytronic, typewriter keys only\$ 25.00



P.O. BOX 6118 ALOHA, OR 97007 (503) 642-1860

Speech Generation With Radio Shack's SPO256

By David C. Alford

111 Glenbrook Rd. Rochester NY 14616

This is a simple, inexpensive way to cure any computer's laryngitis.

Can your computer talk? Well, it can if you add Radio Shack's SPO256 Speech Processor. The SPO256 uses parts of words strung together to form complete words. The words aren't great, but still it's speech, and this is an easy hardware/software project.

Hardware

The information provided by Radio Shack with the SPO256 is not totally correct. For example, their description of the LRQ-NOT signal is backwards, so I inverted the signal before using it as a strobe for my Centronics port. You can use any IC containing four inverting OR gates (e.g., 74LS02) for this inverter as well as for the one-shot we discuss shortly.

ALD-NOT is the input strobe that tells the talker that valid data is available from the computer. A1 through A6 (pins 18 - 13) supply the data.

We'll use A7 to fire a one-shot that resets the speech processor after we've finished talking. This insures that it will remain silent after each speech. See Figure 1 (schematic). Radio Shack's schematic shows a rather com-

plex reset circuit but mine is simpler because we're driving the talker with a TTL signal.

The op-amps form an active filter which makes the speech more intelligible. If you don't want to build such a complex filter, you can build the simple filter shown on Radio Shack's data sheet. In either case, the filter connects to the 256's speech output, pin 24.

The LM386 power op-amp doesn't really like to run at 5 volts, so I highly recommend using 12 volts to run it (but no more!).

The recommended 3.12MHz crystal is hard to find, so I use the standard color burst crystal at a frequency of 3.58MHz. I've heard both and it doesn't make much difference.

I added a pullup resistor to data lines D0-D6. (Editor's note: 1K ohms 1/4 watt connected between +5V and each data line should be fine.) The pullups absorb stray signals that might otherwise cause the 256 to speak in tongues.

I mounted my completed circuit board inside my computer box (a modified Xerox) with a small speaker in one of the air holes (there are plenty to spare). Using the 386 power op-amp at 12V, I get a pretty good

sound. If you need more volume you could run a connector out the back for audio. The op-amp filter should have no trouble driving an amplifier.

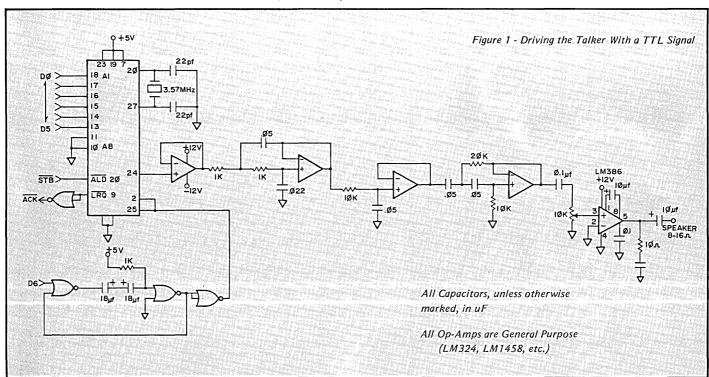
Interrupts

When the Z80 sees an interrupt it takes the contents of its I register (initialized to FF in our system — DON'T change this), and uses this as the high byte for the interrupt table address. It takes the lower byte of the address from the PIO. The result contains a jump to the interrupt service routine for the PIO.

The service routine must end with a RETI (NOT RET) opcode, or you'll leave the other peripherals (like disk drives) shut down.

I changed the definition of WB to fool the RETI instruction into popping 0000 off the stack and into the program counter instead of popping off the actual point the interrupt happened (sending us back into the program we're trying to leave). This took care of both problems. I got the warm boot back to the system, and the system got its RETI code. See Figure 2.

(continued next page)



(continued from page 33)

The equates at the beginning are set for port B, but note the comments. You need to change these only if you want port A.

GENVEC is the location in the interrupt table for the general purpose port. INVEC is the lower byte address code contained in the port control section. PPIO is the data location in the port. PCTL is the control register.

RETI Macro

After the ORG statement, we initialize the port with the mode 0 control word and then give it a unique vector. Next we prepare the interrupt table and then set the port to send interrupts.

Using Your Assembler

Typing in all those allophones is

tedious, but after you're finished you don't have to translate each new speech. You can let the assembler do the work! Just make sure that when you make up a new word you use the allophones as listed.

Radio Shack's data sheet has a small dictionary that doesn't always jive with the allophone listing in the back. Also, MAC won't let you use some

NVEC	EQU	OFF1EH	;OFF1CH FOR PORT A	UW2	EQU	1FH	
IVEC	EQU	01 BH	O1CH FOR PORT A	AW.	EQU	20H	
PIO	EQU	HAO	:08 FOR PORT A	DD2	EQU	21H	
TL	EQU	PPIO +		GG3	EQU	22H	
	EQU	040H	CODE USED TO RESET CHIP	VV	EQU	23H	
OP	EQU	OBFH	CODE USED TO STOP TALKING	GG1	EQU	24H	
	· -		•	SH	EQU	25H	
				ZH	BQU	26 H	
MACRO			; TURN OFF EXPANSIONS (WHATEVER THAT		BQU	27H	
TI	MACRO		,	FF	EQU	28H	
	DB	OEDH, 04	DH	KK2	BQU	29H	
	ENDM	•		KK1	EQU	2AH	
				ZZ .	BQU	2BH	
	ORG	100H		NG	EQU	2CH	
				LL	EQU	2DH	
	INIT PI	0		W	EQU	2KH	
		_		XR	EQU	2FH	
	MVI A,	FH	;PIO TO MODE O	VE	BQU	30H	
	OUT PCT		•	YY1	EQU	31H	
	MVI A, I		;PIO INTERRUPT VECTOR	CH	EQU	32H	
	OUT PCT		*	ER1	EQU	33H	
	JU. 101	_		ER2	EQU	35# 34#	
	INTERNIE	T VECTOR	TNTT	OW	EQU	35H	
		- 12010		DH2	EQU	36H	•
	LXI H, E	PORT	;HL CONTAINS INTERRUPT ROUTINE ADD		EQU	37H	
	SHLD GE		STORE IN INTERRUPT TABLE	NN2	EQU	38H	ř.
	MVI A,		OK TO INTERRUPT US NOW PIO	HH2	EQU	39H	
	OUT PCT		, on to intimoti ob non the	OR1			
	001 101			AR	EQU	3AH 3BH	
	ALLOPHO	ME BOIL		YR	EQU		
	ALL VI II	MB 540			EQU	3CH	
A1	EQU	OOH		GG2	EQU	3DH	
12	EQU	01H		KL BB2	EQU	3EH 3FH	
13	EQU	02H			equ	2t tt	
14 14	EQU	03H		j.	PROGRAM	DODA	
15	EQU	03H		.	FROGRAM	BODI	
r T	EQU	05H		;	1 WT 10 0	474	.UI DATUTO TA PIDOT IDUANDI
ľ	EQU	05H			LXI H,S		;HL POINTS TO FIRST 'PHONE'
H	EQU				CALL PP	001	;SAY FIRST 'PHONE' AND FORCE
1 K 3	EQU	07H 08H		WATER.	77		FIRST INTERRUPT
ro P	EQU	09H		WAIT:	EI		BOOK SAYS WE SHOULD EMABLE
					**** ***	-	; INTERRUPTS EVERY TIME
H W1	equ Equ	OAH		_	JMP WAI	.I	
E E		OBH		į			
	EQU	OCH		;	MOT 4 **		.CDD INHOUSE THE
1 2	equ Equ	ODH		PPOUT:	MOV A, H		GET 'PHONE' IN A
R1 K		OBH			CPI STO	ır	; AFFECT FLAGS
	EQU	OFH			JZ WB		; LEAVE IF STOP CHARACTER
M Ta	equ equ	10H			OUT PPI	.U	;ELSE OUTPUT CHARACTER
T 1		11H			INX H		POINT TO NEXT CHARACTER
H1	EQU	12H			RETI		; SEE TEXT
Ĭ	EQU	13H		<u>; </u>			
X.	EQU	14H		WB:	LXI H,C	IU	;HL TO 0000
D1	EQU	15H			XTHL		EXCHANGE HL WITH TOP OF STACK
W1	EQU	16H			RETI		; SRE TRXT
0	EQU	17H		; Say1			
A	EQU	18H		SAY1	DB		15, PA5, PA5
T 2	EQU	19H			DB	HH1,EH,	
E	EQU	1AH			DB	AX,OW,	PA5, PA5, PA5 ;DON'T BE
H1	equ	1BH					; WITH SPAC
B1	equ	1CH			DB	PA5,PAS	A5,PA5,0,STOP
H	EQU	1DH		;			
H	equ	1 EH			END		

names like "OR", so I called it "OR1".

Expansions

This program was written to be expanded. The WAIT routine doesn't do much other than loop a lot. You could expand it so your computer does something else while it talks (like print what it's saying). This is what this type of interrupt structure was intended to do.

To add your own speech to the program simply add the necessary DB statements followed by the "phones" (limit five to the line). Don't be afraid to add pauses liberally throughout (particularly at the beginning and end). They help intelligibility.

Start Talking

Just assemble your creation with MAC, LOAD it to get the .COM file, and off you go!!

Corvatek Presents: KEY-UP THE KEYBOARD INTERFACE

USE AN IBM STYLE KEYBOARD ON ANY' COMPUTER!

Plug an IBM stlyle keyboard into CORVATEK'S KEY-UP interface, plug the interface into your computer, and you are ready to type.

FEATURES

- Key Click Option
- Beeper
- Type Ahead Buffer
- Reprogrammable Keys (EEPROM)



KEY-UP PRICES

- \$129.00 □ DM-1 for Bigboard's \$129.00 ☐ DM-2 for Xerox 820 \$129.00 ☐ DM-3 for Kaypro
- ☐ DM-4 for Franklin \$129.00 ☐ DM-5 ASCII Universal† \$129.00

KEYBOARDS

KEYTRONICS KEYBOARDS \$112.00 □ KB 5150‡ \$164.00

☐ KB 5151§

VISA +S&H

(503) 752-4833

SAVE \$10.00 *

Buy both Key-up interface and Keyboard and save \$10.00 on the total price

Order Now Prom:

CORVATEK 1100 N.W. VAN BUREN ST. (503) 752-4833 CORVALLIS, OR 97330

- * KEY-UP is used on any computer with a parallel input ASCII keyboard port.

 \$ Same key placement as IBM keyboard.

 \$ Familiar typewriter key placement with separate cursor pad.

 † The UNIVERSAL has all of the signals necessary for the user to adapt to any ASCII keyboard port. TTL signals on a DB-25 connector. Requires the user to build his own cable.

 Key-up is a trademark of CORVATEK. Bigboard I, Bigboard II, Xerox, Keytronics, and IBM are trademarks of Digital Research Computers, Cal-Tex Computers inc., Xerox, Keytronics Corp. and International Business Machines.


DRIVE ENCLOSURES

FLOPPY-WINCHESTER-TAPE FROM \$8000

(Includes Power Supply)



- Heavy Duty All Metal Cabinet
- Fan & Dust Filter*
- Hefty Power Supplies
- Full or Slim Drives
- Power Harness From Supply To **Drives**
- Line Fuse, EMI Filter*, **Detachable Line Cord**
- Cabinets & Supplies Available Separately
- * = Most Models (Disk drives not included)



Write or call for our brochure which includes our application note: "Making micros, better than any of box computer"

RESEARCH CORPORATION

8620 Roosevelt Ave./Visalia, CA 93291 209/651-1203

32 Page Free Fakt Pakt Catalog



advantag

⊗SANYO MBC 550 Series MS-DOS Computer

Complete with over \$1000 of FREE Software!

- MS-DOS 2.11 MS-DOS 1.25
- Wordstar Spellstar Mailmerge Calcstar
 Infostar Easywriter I BASIC


Disk Drive **Options**

- A (2) SS/DD 160K Drives Mounting Hardware \$99
- B (2) DS/DD 360K Drives Mounting Hardware \$199
- C (2) DS/DD 96tpi 800K Drives
- Mounting Hardware
- 800K Operating System

Single Floppy Disk Drives TEAC FD-55A 160K \$59 TEAC FD-55B 360K \$99 TEAC FD-55F 800K \$109

FREE INSTALLATION of disk drives with purchase of **SANYO 550.**

ONLY



TeleVideo Portable Computers

FREE software included with the TPC-1:

- FILEBASE Data Base Program
 TELEWRITE Work Processing Software
- TELECALC Spreadsheet
 TELECHART Integrated Business Graphics
- CP/M-80 v. 2.22-368K/Drives Formatted
- 64K RAM, Expandable to 128K 32K Graphics RAM
- 640 x 240 Bit Mapped Display • 9" Yellow Non-Glare Screen
- Serial Port, Printer Port, Mouse Port

- IBM Style Keyboard
 Easily Connected to Televideo Network Systems
 Read Dozens of CP/M Disk Formats with Mycroft Lab's COMPAT.
 Only \$59 with purchase of MBC 1250

ONLY

\$599

(Driveless)



OWL version 10 meg. internal + 800K Floppy \$1399

The OWL

\$799

SANYO internal 10MB Drive Complete with all manuals, software, and cables.

Accounting Software

G/L, A/R, A/P, for small businesses with under 20 employees. Designed for the MBC 550 in color. Entire package only \$149

Accessories

- PR-5000 15 cps LQP \$279
- DM-3112 12" Monitor \$89
 DMC-6113 13" Hi-Res RGB Color \$299
- 16K Printer Buffer \$84.95
- 512K Multi Function

½ length IBM compatible card. Fits ALL compatibles - \$199

- **CRX 1100 Terminal**
- 8 PF Keys, Menu Setup, 4 different emulations, Printer Port \$299 (3 or more)
- Volks Modem 1200 Baud with Cable \$174

At these prices you can enjoy the convenience of owning more than one computer!

CHOOSE THE SYSTEM THAT'S RIGHT FOR YOU!



All systems carry full 90 day warranty. Check in advance. Add 3% for VISA/MC. Shipping & handling charges will be added to each order.

CASH PRICE ONLY For our catalog with complete

details and prices, send \$1.00 to: Micro Supply Organization, Inc. 4909 Stockdale Hwy. #180 Bakersfield, CA 93309



alternative.

The SANYO complete word processing system

The alternative for WANG, Xerox or any dedicated word processing system.

At Micro Supply Organization we offer the lowest prices on Sanyo computers and software. With prices like these you can afford the convenience of owning and operating more than one computer. We also offer the User Support Hotline for questions concerning your computer or about software availability. Whether you need one or a dozen computers, Micro Supply Organization is the place to get them!

The MBC 1250 Accounting Software We carry a complete line of ADS accounting business software. G/L, A/R, A/P, Inventory and Payroll modules are available. The current retail price is \$398. per module. Now from MSO you pay only \$99 per module.

COMPAT

Read, write, and format over 50 different CP/M and MS-DOS disks on your MBC 1250 CP/M computer. \$79 \$59 with purchase of MBC 1250

USER SUPPORT HOT LINE

805/393-2247

All systems carry full 90 day warranty. CASH PRICE ONLY


Check in advance. Add 3% for VISA/MC. Shipping & handling charges will be added to each order.

For our catalog with complete details and prices, send \$1.00 to:

Micro Supply Organization, Inc. 4909 Stockdale Hwy. #180 Bakersfield, CA 93309

Get more for your money!





8-Bit Integrated Computer with **High-Resolution Display**

- Two Z-80A CPUs (main and secondary) with no-wait mode and large 64KB RAM/4KB ROM memory capacity for fast execution.

- hawing now menticy capacity for fast execution.

 High-resolution 640 x 400-dot matrix display with full graphics functions.

 Choice of 33-line or 40-line text mode.

 CP/M operating system with editor, assembler and all standard utilities.

 Easy-to-use Sanyo Graphic BASIC.

 Two (MBC 1250) internal double-sided, double-density, double-track, 5¼" slim-type mini floppy disk drives with 640KB formatted capacity.

 Specially-designed detachable keyboard with coiled cable for easier operation.
- operation.
- Interfaces for one Centronics printer one RS-232 port.

Including this FREE software:

- Wordstar Spellstar
- Mailmerge Calcstar
- Infostar BASIC

PR 5000

Letter quality Daisy Wheel Printer


- · Letter-quality printer with 96-character
- Letter-quainty printer with so-character daisy wheel printing element.
 Accepts paper up to 13 inches in width.
 14 cps bidirectional printing.
 10, 12 and 15 cpi printing pitches.
 Centronics parallel interface.
 Optional form tractor.
 Includes printer cable & full warranty.

This complete package lists for \$3194.00 **NOW ONLY**



SLICER... Growing to meet your needs!

The Slicer




REAL 16-BIT POWER ON A SINGLE BOARD Featuring the Intel 80186 (C) Step CPU

- Complete 8 MHz 16-bit microprocessor on 6"x12" board
- 256K RAM, plus up to 64K EPROM
- SASI port for hard disk controller
- Two full function RS232C serial ports with individually programmed transmission rates 50 to 38.4K baud
- Software compatibility with the 8086 and 8088
- 8K of EPROM contains drivers for peripherals, commands for hardware checkout and software testing
- Software supports most types and sizes of disk drives
- Source for monitor included on disk
- Bios supports Xebec 1410 and Western Digital WD 1002 SHD controller for hard disks

Fully assembled and tested only \$995 \$945

The Slicer PC Expansion Board




GIVES YOUR SLICER HIGH PERFORMANCE VIDEO CAPABILITY

- IBM compatible monochrome video
- Video memory provides 4 pages of text or special graphics capability
- 2 IBM type card slots for color video, I/O expansion, etc.
- IBM type keyboard port

Fully assembled and tested only\$600

The New 1-Megabyte System Expansion Board!



FOR EXPANDED MEMORY, ADDITIONAL PORTS, AND REAL TIME CLOCK

- 1-MB additional dynamic RAM
- 2 RS232C asynchronous ports with baud rates to 38.4K for serial communication
- 2 additional serial ports for asynchronous RS232C or synchronous communication (Zilog 8530 SCC)
- Real Time Clock (with battery backup) for continuous timekeeping

SLICER/1 MEG EXPANSION COMBO

The Slicer (without RAM or RAM controller parts) with full 1MB system expansion Kit form only\$1395

CONCURRENT CP/M— with manuals \$25 without manuals \$20
The SLICER DOS Kit
The SLICER Enclosure System
alone\$12 with 135W Power Supply\$24 with 135W Power Supply and
2-80 track 5-1/4" Disk Drives \$69
PC Compatible Keyboard \$15
PC Compatible Amber Monitor \$17
10MB (formatted) 5-1/4" Half-Height Hard Disk \$70
Western Digital 1002-SHD Hard Disk
Controller\$20 assembled and tested
8087 Math Co-Processor Board\$30 bare kit form

Check the SLICER Bulletin Board (300/1200 baud) at 612/788-5909 for complete set of manuals and access to Slicer's design team.

8 MHz Intel 80186 (C) Step CPU\$100



SLICER COMPUTERS INC. 2543 Marshall Street N.E. Minneapolis, MN 55418 (612) 788-9481

All products are available in several kit forms:

MasterCard, Visa, Check, Money Order or C.O.D. Allow four weeks for delivery. Prices subject to change without notice.

By Laine Stump

Development Foundation of Turkey Tunali Hilmi Cad. 22 Ankara Turkey

If you like a good story told by a very good teller of stories then sit back, kick off your shoes, and read on. Laine is on the kind of adventure that few will ever have, and he's sharing it with us. This is a ''don't miss'' part of Micro C (and you might even pick up something about Concurrent CP/M and 8088 assembly language interfaces to MSDOS in the process).

Merhaba Efendim! (Hello Everyone!) Welcome to the Micro C Turkish Bureau. I arrived in Turkey on August 24 and spent the next month learning Turkish, wandering around Istanbul (where the Turkish language classes were), traveling to Ankara and back on the train several times, and waiting anxiously for news of my hapless Slicer (he was imprisoned at Turkish customs when I arrived at the Istanbul airport).

I am now at work in Ankara (at The Development Foundation of Turkey, for those of you who just tuned in) and I finally got my beloved out of "the pound" just two days ago. You may scoff, but getting electronic equipment out of customs is a very complicated process, especially when you speak no Turkish.

To get my Slicer back by my side I had to travel to Ankara by train (only \$4 each way, but 400 miles and 9 hours!!), sign multiple copies of several forms, and have another man from DFT travel to Istanbul as my representative to give the customs officials all the forms with my passport and residence papers.

Worst of all though, I had to live for an ENTIRE MONTH (that's 30 days, 720 hours, 43,200 minutes...) without touching a computer. It is all over now, though, and it was a good experience to deal with a government bureaucracy as an outsider; now I know what foreigners entering the U.S. feel like.

Power Struggle

My problems were not over when the boxes containing the Slicer arrived at DFT's offices. All of the power supplies were configured for 110 volts, 60 Hz. Turkey, like the rest of Europe (and most of the rest of the world), runs on 220 volts, 50 Hz. I had checked into this before I left and found that my main power supply (an IBM PC-type) had a little jumper for using 110 or 220. "No problem," I thought to myself as I changed the jumper over and plugged in the AC cord. I flicked the switch and was greeted with a sickening metallic "click click" sound from the winchester. Not good (iyi degil).

I immediately turned the switch back off and disconnected the drive, then tried again while monitoring the power supply output voltages. Nothing. 5, 12 and -12 all registered a fluttering 0. My first reaction was anger, then disappointment, and, a bit later, disgust. Finally I started looking at the supply and found two adjustable pots. With a couple of tweaks I had everything going just fine. (Yayy!!, Cok guzel!)

The Wini Still Works

The most wonderful moment of all was when I put the "ol' binder" to the ultimate test — booting from the winchester. I just knew that traveling 12,000 miles by airplane and taxi and baggage handler would ruin it, but it worked first try. I ran FINDBAD (User disk #1) and it did not report a single bad sector out of 611 tracks! Wini has passed the final examination; may it live forever.

Warranty Restrictions

Before you all rush out to buy boxes for taking your computers with you on vacation to the Riviera, I should warn you about some complications. The first has to do with 8" disk drives. Although 5" floppies, winchesters, and new half-height 8" drives are totally DC, most older 8" drives spin the disk with synchronous AC motors. This means that you must purchase a different motor AND a different pulley for the drive. If you catch Cascade Electronics at the proper moment, they can supply you with both (they receive many 220V, 50Hz drives and convert them to 110).

Another thing you should realize is that not all power supplies have the 110-220 jumper like mine did. If you have a switching supply it probably will have the jumper; otherwise it probably won't.

The last major point to beware of is that some video monitors use the line frequency to determine their scan rate. Unless they are very adjustable, these monitors will not work when changing to 50Hz (mine is fortunately all DC).

The major advice I can give is to look before you leave. It is easy to purchase new equipment in the States, but in many countries you would have to order from somewhere else and wait for weeks or even months for a simple transformer, or even an IC or connector. I brought along a box of spare ICs and another box of connectors and ribbon cable. I am already very grateful for my foresight (pronounced: luck).

Computing In Turkey

The state of the art of computing in Turkey is at about the stage it was in the U.S. 8 or 9 years ago. Most people don't know what a computer is. And most of those who do, think that a computer is a very large, expensive, magic machine (mostly expensive).

While I was at language school in Istanbul I saw a proposal from a Turkish computer dealer for an 8 user networked system of Acorn BBC computers (2MHz 6502, 8K of memory upgradeable to 32K) for primary schools. The system, including two 400 Kbyte floppy drives, was about 8 million Turkish Lira (\$15,000 US).

It was sold as a network instead of as eight independent users because they wanted to save money by using only two disk drives for the entire system; apparently they don't realize that it would cost only \$600 more to have a disk drive for each user. And 8K of memory!!! 64K is now selling for well under \$10.

While there are some more advanced systems here (IBM and Wang), I am almost certain that I have the first Slicer in the country (unless someone at one of the NATO bases has one). I feel like a carrier of good tidings and a

(continued next page)

(continued from page 39)

side show freak at the same time. Before my system arrived in Ankara, the people at work were referring to it as "your jalopy" and questioning whether it would work. It is working, I am happy to say, and others will soon be converted.

At any rate, technology is swarming into the country at an alarming rate. The magnitude of the current changes in Turkish computer usage could be compared to that of changes in the U.S. during the '60s and '70s.

Within a few years all the banks and most of the larger companies will be computerized. It may take a while for home computers to become extremely popular because the foreign exchange rate and tariffs, coupled with a low median income, make a small computer a BIG investment for a Turkish family.

Back To Business

Now that I've gotten a few things off my mind, I'll talk about the kinds of things I'm supposed to talk about here: 8086 based computers and software.

First is an announcement of new hardware, not the kind that most of you would run right out and put on your Visa card, but still interesting. Wang computers has just announced the Wang APC, a new multiuser system based on the 80286 processor running Xenix or Unix (also MS-DOS in single user mode). Its price is comparable to the IBM-AT, but its performance is much better (as Wang tells it, anyway).

The processor is running at 8MHz instead of 6MHz, while the memory is operating with 0 wait states instead of 1. Some tests run twice as fast on the Wang APC as they do on the AT.

The big problem, as always, is the price. A four-user APC system logs in at just about \$18,000 while a similar system based on a Slicer is under \$6000 (and nearly as powerful).

CCP/M

Speaking of multi-using the Slicer, I have been seriously playing with CCP/M for the last week and have had a delightful time. We are currently examining options for putting several four-user accounting systems in DFT's

field offices and have been experimenting to see if a Slicer with CCP/M could do the job.

One of the things necessary for a customized job like this is that the hardware and software be extremely configurable. Slicer's hardware flexibility is obvious, but what about the software? First, Slicer CCP/M comes with an EH Productions program called 'SU' that allows you to change almost all of the normal system parameters without even running GENCCPM. Second, if you really want to get esoteric and use some strange custom hardware or have special functions built into the operating system, Slicer has included all the source code to the XIOS (eXtended IO System). Wow!

Even if you don't absolutely need a multiuser system at home, you should seriously consider getting CCP/M just so you can learn about file locking, mutual exclusion, queues, etc., and study a very good implementation of the CCP/M XIOS. This is code written the way it should be written, not just some kludge put together by a terminal-eyed freak who eats only the heads of chocolate bunnies and sleeps in his clothes. (Editor's note: See what I mean.)

MS-DOS Assembly Language

I have been promising this for several months now, but other important things kept coming up. Since I gave an example of CP/M-86 assembly language a few issues ago, I feel it is only fair that I give some time to MS-DOS, especially since it is more sophisticated in some ways (and much more popular). I would still rather use CCP/M where I can exploit multitasking capabilities, but MS-DOS does have a few niceties that bear mentioning.

I will explain some function calls in the text and include a short program at the end to show how to fit all this

```
MORE. ASM - print a file to the console 1 page at a time
                similar to UNIX's more.
       Assembled with AZTEC macro assembler (inc. with Aztec C)
                     A)as more
                     A>ln more.o
                            MSDOS version
                                          Laine Stump 9/30/85
LINES
       equ
                     :lines per page
              'M'-64
                     ; carriage return
CR
       equ
LF
              'J'-64
                     ;linefeed
       eau
EOF
              1Z1-64
                    end of file character
       eau
STDIN
       equ
STDOUT
      eau
STDERR
      equ
OPENHANDLE
                     3Dh
                            ;open file or device
              equ
   READ equ
                     ;read access only
   WRITE
         equ
                     :write access only
   RandW
                     ;read/write access
         equ
READHANDLE
              equ
                     3Fh
                            ;read from file or device
WRITEHANDLE
                     40h
                            ;write to file or device
ENDF
                     4Ch
                            ;exit to DOS
a 'DOS' instruction
DOS
       MACRO
              FTNNUM
              AH.FTNNUM
       MOV
                     ;DOS interrupt
       INT
              21 h
       INPUT and OUTPUT macros to make life easier
INPUT
       MACRO
              HANDLE, ADDRESS, BYTES
              BX, HANDLE
       MOV
              CX, BYTES
       MOV
       MOA
              DX, offset ADDRESS
       DOS
              READHANDLE
       ENDM
       OUTPUT
             MACRO
                     HANDLE, ADDRESS, BYTES
              MOV
                     BX. HANDLE
```

gibberish together into something you can run.

I will warn you before I start that I didn't use MicroSoft MASM to assemble the sample program. I used AS, the assembler included with Aztec C. I don't have MASM yet, and now that I'm nine time zones away I can't just call an 800 number and have it shipped next day air. Anyway, it will probably assemble with MASM, but I can't say for sure.

Getting A Handle On MS-DOS

MS-DOS's file system is much nicer than standard single user CP/M. The first difference you will notice when programming in assembly language is that MS-DOS allows reading and writing any number of bytes to a file or device. This means you no longer have to construct silly little loops to write large buffers to disk, or keep track of "partial records" when you don't have exactly 128 bytes to write.

With a single DOS call you can write a single character, or you can write 64K.

You also do not have to worry about parsing the filename into an FCB or making sure you are logged into the correct user number. To open a file with MS-DOS, just put the address of a '0' terminated string containing the filename into the DX register, access code (read/write/read & write) into the AL register, and give the "open handle" function call:

```
FILE DB "d:\sub\filename.ext",0
FILEHANDLE DW ?
```

```
MOV DX, offset FILE
MOV AL, READ
DOS OPENHANDLE
MOV FILEHANDLE, AX
```

DOS is a macro defined in the listing at the end of the article, READ is just the number 0 (read access only), and OPENHANDLE is the function number 3Eh.

When control returns to your pro-

```
gram from the openhandle call, a file "handle number" will be in the AX register. The handle number will be used instead of an FCB address when you read or write to the file. To read from the file you have opened, just put the handle number in BX, the address to read to in DX, and the number of bytes to read in CX, then issue the "Read Handle" DOS call:
```

```
MOV BX,FILEHANDLE
MOV DX, offset BUFFER
MOV CX, BYTES
DOS READHANDLE
```

On return, if the Carry flag is set, AX contains an error code; otherwise AX contains the number of bytes actually read. Use this information to tell when you have reached the end of the file (bytes read will be less than bytes requested). See the DOS programmer's manual (if you can decipher it) for details on specific error codes.

Writing to a file is similar, except the file must be opened for write or read/ write access.

Getting A Handle On Devices

MS-DOS, like UNIX, treats I/O devices just as it treats files. Any device can be opened as a file if you know the device's name, but there are also five pre-opened handles to help make life a little easier:

```
0 - standard input (stdin)
1 - standard output (stdout)
2 - standard error (stderr)
3 - Auxiliary
4 - Printer
```

The beauty of treating devices as files is that you can develop general purpose programs that get their input either from the console or from a file with no change in structure of the code. High level languages usually do I/O this way, but MS-DOS does it even in assembly language. To read a character from the console, use the following:

```
MOV BX, stdin
MOV DX, offset INCHAR
MOV CX, 1
DOS READHANDLE
```

The character will be returned in memory at the address INCHAR. The only problem with this is that input through function 3F (Read Handle) buffers up an entire line before it

(continued next page)

```
MOV
               CX.BYTES
              DX,offset ADDRESS
       MOV
       DOS
               WRITEHANDLE
       ENDM
       CODESEG SEGMENT PARA PUBLIC 'CODE'
       ASSUME CS:CODESEG, DS:CODESEG
MAIN
       PROC
              NEAR
       PUSH
              CS
                      ;fix segment register
       POP
              DS
                      : for data in code segment
       JMP
              MORE
 see text for explanation of why this is here
LINECT
       DB
              LINES-1
       DB
DMA
MORMSG
       DB
              CR, '-- More -- '
MORLEN
       equ
              MORE:
       INPUT
              STDIN, DMA, 1
                             ;read 1 char from standard input
       CMP
              DMA.EOF
                             ;see if EOF yet (0 chars read)
       JZ.
              DONE
                             ; IF not, THEN type this char.
       CALL
              QUTCH
       .IMP
              MORE
                              ; and go get another
DONE:
              ENDE
       DOS
                             ;finished, return to shell
       MAIN
              ENDP
       send 1 character @DMA to console, keeping track of lines
OUTCH
       PROC
              NEAR
              STDOUT, DMA, 1 ; character to console
       OUTPUT
       CMP
              DMA.LE
       JNZ
               OUTEND
       DEC
              LINECT
                                     :end of line
       JNZ
              OUTEND
              STDERR, MORMSG, MORLEN
       OUTPUT
                                    ;end of page
       INPUT
              STDERR, DMA, 2
              LINECT, LINES-1
OUTEND: RET
       CODESEG ENDS
```

(continued from page 41)

returns a character. If you want to edit the input you'll have to use the normal console input functions (1, 6, 7, and 8).

A Direction In Life

Another nice feature of MS-DOS is I/O redirection. Placing a less than symbol (<) in front of a file name on the command line when calling a program causes the program to get its console input from the named file instead of the screen, totally transparent to the program. If we take advantage of this, we don't have to open files. Just read a character from stdin and write characters to stdout.

Misguided Direction

Redirection can cause problems, though. In my sample program I wanted to print 24 lines of standard input, wait for a key to be typed at the keyboard, and print 24 lines more.

True to the documentation, the keyboard input requested at the end of each page was read not from the keyboard, but from the file being used as stdin. When input is redirected, it is all redirected.

I tried all of the console input commands (there are at least five DOS functions for console input: 1, 6, 7, 8, as well as 3Fh) and all of them were redirected. I began to think that I would have to resort to using a monitor call (naughty practice), but then I remembered the "standard error" device

Stderr cannot be redirected; its output always goes to the console. "So," I thought to myself, "why shouldn't I be able to input from it too?" I tried and was delighted to see that it worked. Even this had a problem, though. When reading from devices using READHANDLE, DOS buffers the input until you type a carriage return, then it returns the first character.

I was hoping to be able to do different things depending on a single keystroke, but this was not possible. I think that I may be able to solve this problem by setting a different I/O mode or something. I'll get back to you.

Another problem with redirection: When I discovered that the regular console routines (0, 1, 6, 7, 8, 9, etc.) were also redirected, I thought I would save some space and speed things up by using function 6 instead of 3Fh to get characters from stdin. That worked fine until I got to the end of the file. Then the system hung up waiting for a control-Z and I had to hit the reset button to get out.

DOS does not put a control-Z at the end of a redirected file for you unless you are using function 3Fh, so if you are planning on using redirection with a program, don't use the low numbered console functions. Matter of fact, use as few of the functions numbered below 2Ah as possible. Most of the low numbered functions have more flexible counterparts in the new functions. For best results use functions 39h-4Dh as these are the only ones compatible with MicroSoft's XENIX.



Handling Redirection

Using Redirection for this simple program turns it into a useful tool. Besides paging a file to the screen with this:

more <file

you can do many other useful things. For instance, how often have you needed to create a simple batch file or type a short note and you didn't want to spend all the time calling up a fullscale text editor? MORE can be used as a simple text editor:

more >my.bat

will let you enter lines of text into a file called "my.bat",

more >>my.bat

will tack new lines onto the end of the already existing "my.bat",

more <thisfile >thatfile

will copy the contents of "thisfile" to "thatfile" (with a pause every 24 lines, but it works). AND:

more <thisfile >>thatfile

appends the contents of "thisfile" to the end of "thatfile"! Also, you can do something like the following:

dir | sort | more

This command gets a directory of the current drive, sorts it, and sends it to the screen 24 lines at a time. The "symbol means "send stdout of the previous program to stdin of the next

\$39.95

\$29.95

program." This is the infamous "piping" that UNIX freaks talk about all the time.

AS Bugs

You'll notice a few strange things about my MORE listing. The strangest is the "PUSH CS POP DS" at the beginning of the program. I had to do that because the linker kept setting the DS register to the wrong value, and I was getting my data from never-neverland.

At that time I was putting the data in a different segment with the SEG-MENT directive. Because I could not figure out exactly how the linker was deciding where DS was, I just put the data in the code segment. I hoped the program would then be entered with DS = -CS, but I was sorely disappointed, so I just did it myself ("If you want something done right...").

Also, I have the data up in the middle of the code. I did that because MASM (and presumably AS) cannot figure out whether to put in a segment override byte when a variable is referenced unless the variable has already appeared in the source stream.

If you put the data at the end (as I am accustomed to doing) an extra byte will be put in front of EVERY memory reference to make sure there will be room for a segment override instruction if it is necessary! To avoid this you must declare data before it is referenced (similar to Pascal).

The Right Way

ASM86 and RASM (from Digital Research) handle the segment override problem by taking three passes of the source code: 1 to determine what segment each variable is in, 2 to determine code length and offset addresses, and 3 to generate code and listings. It may take a little longer to assemble, but it generates much more compact code (and faster executing if you are running an 8088 or 8086).

Nothing is ever perfect. What I really want is an assembler that generates code and handles segments and link modules the way RASM does and has macros like MASM. It should have built-in support of the 80186, 80286, and 80386, along with the 8087, and be sold in both CP/M and MS-DOS versions. For \$49.95.

The Left Way

It's about time I left, so I'll say gulegule for now. Next issue I hope to have a good example of using queues in CCP/M, and maybe more specific information on modifying the XIOS. Sonra gurusuruz!

P.S. Thanks to those who sent info on the MIDI interface (especially the magazine article written in Japanese!). Every little bit gets me closer to understanding. We'll break the industry's monopoly on those specs yet!

GENERAL UTILITIES PACKAGE

Rolland Management Systems Utilities Package offers maximum access to files for CP/M* users

Sort System - Organize and reorganize any file

Batch List Utility - List many files with one command

 \star fixed or variable length records

 \star optional page heading, page number or date

★ unrestricted sort keys

 $19.95 \pm \text{output to printer or another file}$

★ skip or include records or blocks

★ configure for any printer

Menu System - No need to "chain" back to menu

Dump Utility - Decode and display entire file contents

★ show hexadecimal, integer or RAD50 value

 \star unrestricted construction of menus

\$19.95 * dump to screen, printer or disk file

★ restrict user modification of menus
★ enhanced batch processor under the menu

★ begin at any block and dump any number

FREE with purchase of any Utility - Base Conversion Utility - decimal to binary to hexadecimal to RAD50

All 4 Utilities: \$79.95 Mastercard or Visa call (919)276-6070

Rolland Management Systems, Inc.

Rt 5, Box 135

Laurinburg, N.C. 28352

CP/M is a registered trademark of Digital Research, Inc.

PRESTO!

Multi-Function Software Supercharger Adds new features to any software package!!

Add the power and convenience of four useful desktop functions to just about any software you use. How? Let's say you're using your word processor and need to do a few quick calculations. You don't have to exit the program or reach for your pocket calculator - just press a key and without leaving your word processor... PRESTO! ...a window opens on-screen and a calculator appears! When you're finished crunching numbers, just hit a key and you're back to your word processor. PRESTO! will bring added power and productivity to virtually any software. Order PRESTO! now and add the features you want to the software you use!

•Notepad: A screen-oriented text editor that uses Wordstar commands and can be used within most existing CP/M software. The notepad can read and search disk files and save data to disk. Sample applications provide index card (Rolodex[™]-type) functions, an ASCII chart and an appointment book.

•Timepad: On clock-equipped machines, displays current time and date, and a calendar for any month and year. The stop watch function allows event timing, and an alarm clock is available to ring the bell at a preassigned time no matter what other computing you're doing. PRESTO! supports many third-party clock boards as well as Kaypro and Osborne Exec factory built-in clocks.

•Calculator: Two major sets of functions are provided by PRESTO's calculator. It operates as a standard four function, three memory floating point calculator with a seven digit display <u>and</u> it's a programmers calculator featuring a number of special functions like negate, compliment, and logical operations as well as binary, decimal, octal, hexidecimal and character modes.

•Screen Dump: Send anything you see on the screen to your printer or to a disk file. Print screen images of your favorite software packages for later reference or patch software screens directly into Wordstar™ files.

PRESTO! is just \$39.95 and is available for all Kaypro and Osborne CP/M computers

Media Master

Disk Format Conversion Utility

Now your computer can read, write and format disks from other computers for less than \$40

NEW VERSIONS! MORE FORMATS! MORE FEATURES!

With MEDIA MASTER your computer can exchange programs (CP/M-to-CP/M) or data files with most popular computers including the IBM-PC. New versions support hard disks, RAM disks, user areas and more. Now available for Kaypro II, 2, 2X, IV, 4 & 10, Osborne 1 and Executive, Zenith Z100, and IBM-PC and IBM compatibles (like the Kaypro 16). Coming soon for Sanyo 555. Single-sided versions support 40 disk formats and double-sided versions support more than 70 formats. All versions of MEDIA MASTER are \$39.95. Call or write for full compatibility information.

Rembrandt

Complete Business Graphics Toolkit™

New version 3.00 adds word processer integration, box, line and circle drawing modes and much more! Still just \$79.95

REMBRANDT gives you three powerful and easy-to-use tools which unleash the graphics power built into your computer. BOARD is a full-screen graphics editor which lets you create free-hand drawings on-screen. GRAPH builds bar charts, pie charts and xy plots from hand-entered data or directly from data files generated by MBASIC, dBase II, spreadsheets and most other programs. BRIEF creates slide shows on-screen using "cinematic" special effects with absolutely no programming required. REMBRANDT is complete with printer routines that allow graphics to be printed out on virtually any dot-matrix or daisy-wheel printer. The REMBRANDT Business Graphics Toolkit is available for all Kaypro and Osborne CP/M computers.

BRAND NEW! REMBRANDT II/IV

...adds graphics to your "old" Kaypro II/IV for \$89.95 complete!

ORDERING INFORMATION:

Include \$3 per order for postage/handling. Overseas airmail add \$10. US funds only. California residents add 6% tax (LA County, add 6.5%). For further information, technical questions or





to place COD or credit card orders, call: 818-716-1655

FOR ORDERS ONLY CALL TOLL FREE 24 HOURS: **800-824-7888** (Ask for Operator 407)

Alaska, Hawaii: 800-824-7919 (Ask for Operator 407)

For more information, a free brochure (including sample printouts, and REMBRANDT reviews by Peter McWilliams and others), or to order, contact:



22458 Ventura Blvd., Suite E Woodland Hills, CA 91364

Dealer inquiries invited.

The Kaypro Column

By Alan Barlow

Box 3634 Seattle WA 98124

We've received a number of calls which start out like this: "Help! My new drives are tearing themselves up. Hear them grinding?"

Actually, they aren't grinding. They're just fast-stepping drives running on a slow-stepping machine. If you want to speed up your data accesses and quiet down those new half-height drives, then you're in the right spot.

Drives too noisy? Want faster disk access? Here are two ways to increase the maximum step rate of quad disk drives, from 6 ms to 3 ms, when used with Micro Cornucopia's Pro-8 ROM, version 2 or 3. Both involve minor hardware modifications, including soldering.

The job requires about the same degree of dexterity as the 2 to 4 upgrade or the 5MHz speed-up (both described in issue #21). In other words, it'll be a cinch for some, but out of the question for others. If you're not sure of your abilities, have a technician do it.

Although the fast step mod is independent of the speed-up mod, you might want to tackle the speed-up first, since increasing the CPU clock from 2.5MHz to 4 or 5MHz results in a more dramatic improvement in overall data processing speed than increasing the drive step rate only.

Step Rate

What is "step rate" anyway? And why change it?

The tracks on a floppy disk are in concentric circles, each a measured distance from the center. A stepper motor positions the read/write head(s) accurately at a given track. This motor doesn't rotate continuously, but at a fraction of a revolution for each step pulse received from the disk controller chip on the main board. One step moves the heads radially from one track to the next over the surface of the disk.

For example — the stepper in my Mitsubishi drives rotates exactly 1.8 degrees (1/200 revolution) per step. Since there are 80 tracks per side, the stepper never completes even half a

revolution. The quad drives are configured at 96 tracks per inch (tpi); therefore, each step moves the heads 1/96 of an inch. (The direction of movement, inward or outward, depends on whether the "direction" signal is high or low.)

The original Tandon drives were designed to step from one track to the next in 6 milliseconds. The newer quad drives, including my Mitsis, all seem to be capable of stepping twice as fast, requiring only 3 ms per step. Thus every seek operation (stepping the heads from wherever they happen to be to the desired track) should take much less time at the faster rate.

The time won't be reduced by half because a few milliseconds of settling time is required to allow the heads to stabilize over the new track. This time is fixed, regardless of the step rate.

Speed

I ran CRC.COM on a disk loaded with 780K in 95 files (628K if measured in 1K blocks). It took 223 seconds at 6 ms/step and 198 seconds at 3 ms/step (at 5MHz). Time saved — 11 percent.

^KS (save file to disk and continue editing) on a 52K file in WordStar required 74 seconds at 6 ms/step and 68 seconds at 3 ms/step. Time saved — 8 percent.

Î performed this test at 2.5MHz as well. The times were 79 seconds at 6 ms/step (the stock Kaypro II), and 74 seconds at 3 ms/step.

Curiously, the 5MHz speed-up and the 3 ms step rate mod deliver exactly the same improvement in time, about 5 seconds. Both mods together result in a reduction of 11 seconds, a 14 percent improvement over the unmodified Kaypro.

Most of this operation (^KS) is writing data to the disk, which isn't improved by either modification (data transfer to the drives is always 250K bits per second, regardless of CPU clock speed or drive step rate). (See Table 1 for a complete comparison.)

Hardware Or Software

If you've installed one or more quad density (96 tpi) drives in your Kaypro, and read the ad for Micro C's Pro-8 monitor ROM, version 2 or 3, you might think you just need to buy the new Pro-8 and plug it in to get the 3 ms step. The ad does say you can select a slow or fast step rate for each drive. But here, fast means as fast as the hardware can go (6 ms), and slow is slower.

Given the 1MHz clock input, the controller produces a step pulse every six milliseconds. Through software, the controller can be programmed to produce step pulses less frequently, but the fastest step rate is still 6 ms.

Why not simply double the disk controller clock speed from 1MHz to 2MHz?

There is a 2MHz clock signal available on the CPU board. However, the controller uses its clock to determine not only the step rate but also the data transfer rate to and from the drives.

The controller must have a 1MHz

(continued next page)

CRC	6	•	
CRC	0	3	
5 MHZ	2:55	2:38	(75 files/688K (560K in 1K blocks)
	3:43	3:18	(95 files/780K (628K in 1K blocks)
2.5	5:04	4:47	
^KS (Sa	ve file to	disk and	continue editing in WordStar)
5 MHz	1:14	1:08	(52K file)
2.5	1:19	1:14	(52K file)
\$\$ea (s	ave file a	nd continu	ue editing in Vedit)
5 MHz	0.45	0.44	(56K file)
2.5	0.48	0.47	(56K file)
Assembl	y (submit	file lo	pad M80, L80)
5 MHz	0.23	0.20	
2.5	0.25	0.22	

(continued from page 45)

clock when when reading or writing standard double or quad density 5.25" disks. It needs a 2MHz clock for reading and writing eight inch double density disks and some high density (1.2 Mbyte) 5.25" drives (the data transfer rate doubles to 500K bits per second). When it has a 2MHz clock, the controller can generate step pulses at a 3 ms rate. Now if the controller received a 1MHz clock when it was reading and writing data and a 2MHz clock when it was stepping...

I called Micro C and discovered that Dana had already solved the problem by adding a multiplexer to the disk controller circuit.

A multiplexer is an electronic switch that can select one of several inputs and gate that signal to a given terminal. In this case we are selecting either the 1MHz or 2MHz clock signal, depending on the operation in progress, and gating that signal to the clock input of the disk controller chip. Two circuits accomplish this task.

Two Methods, Two Circuits

Through software control, the head load signal can remain off during track seek or restore operations, but a read or write operation always turns it on. The circuit is merely a selector between 1 or 2MHz controlled by the head load output on the 1793 disk controller.

The first method has the advantage of being non-destructive and easily reversible if U87 is socketed.

A multiplexer is piggy backed on U87, and the resulting hybrid chip is plugged back into the U87 socket. Two jumpers run to the 1793 to complete the modification. All modifications can be done from the top of the board, so the main board doesn't even have to be removed.

The second method has the advantage of using spare gates on the board to create the multiplexer, so no extra hardware is needed.

Method #1: Add A Chip

Dana added a 74LS157 multiplexer chip to his CPU board. (This chip actually has four multiplexers on it, but only one is used here.) His circuit is shown in Figure 1.

If you clock yourself down to your favorite five-and-ten-volt store you can pick up a 74LS157 for about forty cents. If U87 is socketed, it's a good idea to pick up a 74LS390 also so you'll have the original chip, just in case you want to reverse the procedure.

On some boards, U87 will have a couple of jumpers on it and a pin removed. If this is the case, prepare the 74LS390 you purchased to match the chip you're removing. Then cut all the pins on the 74LS157 except 8 and 16 at the place where they get wider.

Then solder pins 8 and 16 to pins 8 and 16 on the 74LS390, simultaneously providing power to the 74LS157 and holding it atop the 74LS390. When you reinsert the piggy back chip set, have pin 13 of the 390 bent out slightly so it doesn't go into the socket.

Wiring:

Add a wire from the bent-out pin 13 of the 390 to pin 3 of the 157 (the 1MHz input to the multiplexer).

Add a wire from U82-28 to pin 1 of the 157 (the select control for the multiplexer).

Add a wire from the 390 to pin 2 of the 157 (the 2MHz input to the multiplexer).

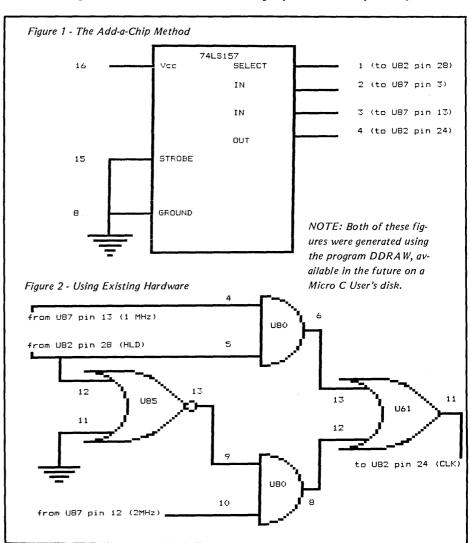
Add a wire from U82-24 to pin 4 of the 157 (the output of the multiplexer).

Add a wire from pin 15 of the 157 to pin 8 of the 157 (the multiplexer enable).

This completes the wiring for Method #1. See below for setting the step rates.

Method #2: Use Existing Hardware

If you don't want to wire in an extra chip, you can easily roll your own



multiplexer, using leftover gates on your Kaypro circuit board. You'll need to cut six traces and then add eight wires. You won't need to bend out any with this method. The trace cutting requires precision and dexterity; read before attempting. See Figure 2.

You might want to correct your Micro C schematic diagram (Kaypro II schematic, 1983, dated 5/23/83).

Look for the U80 gate at coordinates A-7. Pins 1, 2, and 3 are used. Now find the lower of the two U80 gates at coordinates A-3 1/2. Same pins shown, right? (Forget that the first gate is drawn as an OR function and the second as an AND - they are both correct presentations of the same piece of hardware.) The pins of the second gate should be labeled 9, 10, and 8 instead of 1, 2, and 3 respectively. I.e., 9 and 10 are inputs; 8 is the output.

Ready, everybody? It's time for a trace-cutting party! (Hold the beer until after you've finished.) "U87-13" means pin 13 of U87. (Refer to Micro C issue 21, The Kaypro Column, for hints on pin counting.)

After each trace is cut, use an ohmmeter to verify that you've indeed broken the continuity. Traces will be cut on the foil (bottom) side except the first two below:

Cut trace at U80-10. This is the only tricky item. The trace is on the component side, covered by part of the socket. Remove U80 from its socket. With your smallest needle-nosed pliers, break out part of the bridge between the two rows of pins, near the right end of the socket. (The plastic is soft and breaks without difficulty.) Locate two parallel traces near the right end of the socket. Cut the one to pin 10, nearest the center of the socket. Replace U80 in its socket.

Cut trace from U87-13, on the component side. It runs next to the letter "R" of "R34", between U84 and U87.

Cut trace at U61 between pins 12 and 13.

Cut trace at U61 between pins 13

Cut trace at U85 between pins 11 and 12. (U85-11 will remain grounded.)

Cut trace at U80-5.

That's all the cutting. Now add these wires (Figure 2):

Add wire from U87-13 to U80-4. Add wire from U82-28 to U80-5. Add wire from U82-28 to U85-12. Add wire from U85-13 to U80-9. Add wire from U87-12 to U80-10. Add wire from U80-6 to U61-13. Add wire from U80-8 to U61-12. Add wire from U61-11 to U82-24.

NOTE: U85-11 to ground already exists. Leave it.

This completes the wiring for Meth-

Whichever method you followed, check your work carefully. Use an ohmmeter to check for short circuits between adjacent terminals where you soldered connections. (If you have any doubt at all about your ability, and U87 is socketed, purchase two chips and use the first method. You can always get back to square one by plugging in the original chip.) Note: If you screw up the clock to your floppy controller, it's awfully hard to boot up.

Setting Drive Step Rates

Run PRO82SET.COM (it came on the disk with the Pro-8 ROM, version 2) or CONFIG83.COM (for version 3). All step rate values shown in the menu will now be cut in half. Select the "Use Slower Step Rate on Selected Drives" option. When the next menu appears, if you select item #5, "No Slow Drives; Exit this Function," you are setting all drives to the default value, which is now 3 ms/step.

Now return to the first menu and write the changes to the disk in drive A:. Finally, you must perform a cold boot (RESET) in order to re-read the system tracks and enter the new step rates into RAM. You can use SYSGEN to copy the modified step rate to other boot disks.

I discovered that my one remaining Tandon drive seems to step reliably at 3 ms. (Nevermind that it sounds like a rusty cement mixer gargling pea gravel.) Not all Tandon drives can handle this. If you cannot log onto your Tandons or you start getting errors, use a slower step rate. The second fastest step rate (it says 12 ms, but it's really 6 ms after the modification) will do. There may also be a danger with drives that have a loose band drum. They can knock themselves out of alignment with the faster step rate.

Most quad density disk drives are designed to step at 3 ms. The TEAC and Mitsubishi quad drives which buzz at the 6 ms step rate will become nearly silent at 3 ms. Some Shugart 465s were designed for 3 ms and others for 6 ms. If your Shugart quad is quiet at the 6 ms rate, chances are you have the 6 ms version of the drive.



CP/M MSDOS

AFFORDABLE ENGINEERING SOFTWARE


TRSDOS

- LOCIPRO Root Locus \$69.95
- ACTFIL Active Filter Design/Analysis \$69.95
- STAP Static Thermal Analysis \$69.95
- MATRIX MAGIC Matrix Manipulation \$69.95
- RIGHTWRITER Proofreader & Writing Style Analyzer \$74.95
- ACNAP2 AC Circuit Analysis \$69.95
- DCNAP DC Circuit Analysis \$69.95
- SPP Signal/System Analysis \$69.95
- PLOTPRO Scientific Graph Printing \$69.95
- PCPLOT2 High Resolution Graphics \$69.95









C-BUNDLE

\$99

VIEW: CRT Based Disk Diagnostic **EZZAP: ROM Burning Utility**

includes schematic C-PACK: Utilities in C


C-Games: User Modifiable Maze Game

All are written in C. include Source Code. and available separately.

ICX TOOLKIT

ICX: ISIS to CP/M or MS-DOS exchanger for MDS and iPDS each \$89

ISE: ISIS Emulator for CP/M \$89



Electronic RAM Disk and Printer Buffer Combination—the ultimate add-on for Kaypro I, II, 4, 4-84, 2-84 and 2X Computers. Incredible speed and efficiency are offered using MicroSphere's dual operation Electronic RAM disk and printer buffer. No longer will you need to wait for your Kaypro to slowly finish mundane tasks such as running a printer or waiting for floppy drives to turn when you have better things

Features:

** Can be powered externally ** 255 directory entries ** Fully buffered data transfer using Z80 PIO ** Compatible with Pro 8 and Plu-Perfect or 5 Mhz speed up kits ** Choice of drive A or E ** RAM disk memory not lost on cold boot or reset of Kaypro ** Printer buffer sizes: 4K, 32K, 64K ** Printer buffer runs independently of RAM disk operation ** 10 Mhz microprocessor speed ** Micro Cornucopia Pro 8 Version 3 ROM includes RAM Disk Code ** Installation Kit for Kaypro 1, 2-84 and 2X without clock or modem included at no charge if required ** On 4-84 the standard installation disables either internal modem or real time clock unless you install the adapter board ** All installation materials included in listed price except for Kaypro 10 Adapter Board

Any RAM Disk listed below can be expanded to 1mb by adding memory chips
 Tested RAM Disk without RAM Chips
 \$295.00

 256 RAM Disk
 \$370.00
 When ordering, specify computer model and printer buffer size/Adapter board free with purchase of a 1 MB RAM Disk.

4MHz Kaypro 4
Floppy Disk MicroSphere
Drive RAM Disk

Recalc 14K Perfect Calc Load LADDER.COM... Load Printer Buffer 20K file, 11 pages, 2586 words using PIP to the LST device

The Word Plus
90K file search for 1st misspelled
word (note: programs may run different speeds due to a variety of
disk access protocols and computer speeds)
*Time in seconds

32.00*

MicroSphere RAM Disk

MicroSphere also makes Color Graphics Boards and video adapters for Kaypro CP/M computers

CATALOG &

MicroSphere, Inc. P.O. Box 1221 Bend, Oregon 97709 503-388-1194

9-5 Pacific Time

COMPLETE DESCRIPTIONS **AVAILABLE** Dealer inquiries invited.

24.614





If you own a pro-8

Monitor, this is the product

monitor, the waiting for!

CP/M is a registered trademark of Digital Research, Inc.

MULTICOPY

Save hours of time on your Kaypro with this powerful utility!

- Format, copy and verify 96 tpi disks in under 4 minutes (exact speed depends on type of drives and year of Kaypro)
- Format, copy and verify Kaypro double and single-sided disks in approximately 1 minute and 2 minutes respectively
- Format, copy and verify any soft-sector, single or double-sided 51/4" disk format on your Kaypro at comparable speeds (e.g. Osborne SSDD in under a minute). Large library of formats supplied
- Use any combination of Drives A, B, C or D as source or destination drives

(Not currently available for the Kaypro 10)

Please send MULTICOPY to: Name	For further information on MULTICOPY and other Kaypro and CP/M software, please write or call:	
Address	write or can.	
Enclosed is \$39 plus \$3 shipping (California residents add 6% sales tax)		
Check or money order ☐ VISA ☐ MasterCard ☐		
Number Exp	Plu*Perfect Systems	
Signature	ria refrect 29 sterns	
(\$5 shipping charge for orders outside N. America)	BOX 1494 • IDYLLWILD, CA 92349 • (714) 659-443	

48

Home Care For The Invalid Computer (Part 1)

By David Thompson, RN (Register Nanny)

You learn a lot of things in this life because you have to, not because you want to. Servicing a recalcitrant system is one of those necessities.

So, I'm setting up this series as a reference work. You don't have to read it now (though if you like misery, you'll love this), and maybe you'll never even have to use it. But, if the technical calls we take are any indication, this series could well be the most requested set of issues we've printed.

It was only a couple of weeks ago. I was in my office trying to make some sense out of the editorial (definitely not a trivial pursuit) when I heard a groan from the other room.

"I've had it with this #&"/#Z@ system!"

I detected a note of distress in Bruce's voice.

His favorite system (modified to the point of anonymity) had been twitchy lately, occasionally refusing to accept characters from the keyboard (especially after idling for an hour or two), sometimes having trouble booting up.

But we were busy and the problems didn't occur very often so we let it slide. This day, however, the system refused to run more than a few minutes at a time and Bruce was getting a bit aggravated. (I'd be more descriptive, but this is a G rated publication.)

Diagnostic Options

The reason we let things slide was that troubleshooting a problem down to the chip level can be a royal pain. You can put in a lot of time and a lot of money and still have nothing to show for it. It's much easier for me to write about diagnostic procedures than to actually diagnose some problems.

So on that optimistic note, let's look at the options in order: from the easiest to the most difficult.

Board Swapping

The easiest diagnostic method is the most common method — board swapping. If the system is made up of three boards, five cables, power supply, keyboard, and monitor, then all you need are a matching (and running) set of three boards, five cables, power

supply, keyboard, and monitor, and you can find the problem. You just substitute the good for the bad until the system works.

The reason board swapping is so common is that dealers have found it to be much easier and more profitable than servicing to the component level.

A new motherboard for an IBM XT retails for \$720 (though the defective part on the original board might retail for only 25 cents). Dealers can make more by charging \$720 for the board plus \$50 for service time (30 minutes max) than they can by charging 25 cents for the part and \$300 for service time (maybe a day or two of putzing). The customer would also be more likely to complain about the \$300 service charge than he would about the \$770 total for the new board and installation.

You don't have to know much to swap boards, just how to open the case and how to avoid static-zapping the units. Plus, board swapping practically guarantees success. There is no such guarantee when you get down to the component level. (What caused the component to fail? Will the same problem destroy the new part?)

About the only thing you have to watch for when swapping boards is a bad power supply. Bad power supplies can destroy some or all of the boards in the system. It's best to check the power outputs for correct voltages before trying new boards in a dead system.

Temperature And Stress

"Temperature and stress" (T&S) is the second easiest method of diagnosing problems. Unlike board swapping, it's not a good strategy for all types of problems, and unlike board swapping, the diagnosis and the fix are two separate steps.

However, T&S is an ideal way to start if you have a system that's running at least part of the time and you don't have spare boards.

The T&S method is just like it sounds. You use temperature (heating and cooling) and stress (pressure) to locate heat or position sensitive parts or connections. T&S requires little or no knowledge of the system and very

little equipment (a couple of small insulated probes such as a toothpick and a small screwdriver handle, a plastic bag containing a couple of ice cubes, and a small blow dryer). This is the procedure many experienced technicians use first when they receive an intermittent system.

Wiggling Lines

Unlike the previous two methods, "wiggling lines" (WL) requires some knowledge of the system you're servicing. This kind of diagnostic is particularly good at locating dead parts or open signal paths, but you have to know which lines should be high, low, or moving up and down (wiggling). You'll also need to know which pins on an IC are the supply pins, and you'll need to know the proper supply voltages.

For this kind of diagnostics you'll need: a schematic diagram of the system, a voltmeter/ohmmeter (preferably digital), and a logic probe (available from Radio Shack). It would also help to have a good selection of ICs (at least the ones that are socketed) and access to an oscilloscope.

Wiggling Lines is a good way to dig into a dead system, or a system that you can force into oblivion (not stack crashes or other software lock-ups—this is real oblivion). It is not a particularly good method for bringing up a new design or trying a new modification where subtle timing problems can send a system to lunch.

Subtle Timing Detection

This is the most sophisticated type of servicing and is used to detect those problems that absolutely defy other methods.

It requires a thorough understanding of the timing relationships between signals and the ICs they are controlling (often called setup and hold times). You need to be able to read the timing diagrams published in IC books, understand where propagation delay (the time it takes for a signal to get through an IC) is important, and how signals can mysteriously appear where they aren't wanted (through

(continued next page)

(continued from page 49)

capacitive coupling). You also need a thorough understanding of the circuit under test.

I was on the design team for Tektronix's signature analyzer, and we went bats trying to detect significant changes in signal patterns without being thrown off by insignificant shifts.

A signature analyzer is supposed to display a number (signature) based on the precise timing of a signal. If a pin goes high and low at precisely the right times (with respect to some standard signal such as the system clock) then the analyzer should display the correct (the same) number each time you place your probe on the pin.

Take a working system, check each pin on each IC, and write down the number. Then if the system dies, you just check each pin on each IC until you find a signature that has changed. The change points you to the problem.

Unfortunately, if a signature analyzer is too sensitive to slight timing changes, then simple aging of parts (or replacement of parts) will change the signature (though the signal is correct). Conversely, if the analyzer is not sensitive enough to changes, then significant timing changes aren't caught.

Anyway, this whole problem of timing is very serious but very subtle. It takes experience (and usually an EE degree) plus a deep understanding of the system you're diagnosing before this method works.

It even takes a fair amount of knowledge to use the test equipment required for this kind of servicing. You'll need a two-channel, 60MHz (minimum) oscilloscope with X10 probes, plus schematics and IC data books. An in-circuit emulator (ICE) and a logic analyzer are also very, very handy (and sometimes very necessary).

Fortunately, the "Subtle Timing Detection" (STD) is not often required when diagnosing a once-working system. Sometimes heat and age will slow down a part to the point that it refuses to work in a circuit, but that kind of defect will usually show itself if you use the T&S (temperature and stress) method while the system is still relatively functional.

History Of Problem Important

We had been watching Bruce's system slowly get flakier and flakier. Resets had always brought the system back to life and there wasn't a predictable time frame for the lock ups, so we guessed that the problem wasn't heat related.

How To Tell If It's Heat

ICs slow down as they warm up, so timing between parts changes when the system is turned on. Thus, a change in the input level on the input of a simple inverter (turns a high on its input into a low on its output and vice versa) takes longer to show up as a change in the output. Sometimes the slower reaction improves the system timing and you'll see problems when the system is first turned on, but within 30 minutes, it becomes as solid as a rock.

Usually, though, the slow-down of parts creates problems rather than solves them. Often within 30 minutes (sometimes it's as long as three or four hours and is most likely to happen when the room is warm) the system gets strange, and it happens nearly every time you turn on the computer. It's this predictability that makes heat related problems easy to spot.

Sometimes the heating of the parts can cause a socket contact to become intermittent or a cold solder joint to open up, but usually heating problems are IC related.

Is It Mechanical?

We suspected that Bruce's system had a mechanical problem. It's about three years old, all the parts are socketed, and there didn't seem to be a relationship between the failures and the length of time the system had been on (or the room temperature).

In fact, once Bruce found that he could kill the system by lifting slightly on one corner of the processor board we knew we could probably pressure the system into revealing the problem.

I took a tiny screwdriver and used its plastic handle to press on the circuit board. Firm pressure anywhere on the board would send the system into oblivion. Hitting reset always brought it back, so I figured I was dealing with the movement between two parts (probably legs in a socket or a plug-in connector).

Even while I held the pressure that had zapped the system, Bruce was able to bring the system back. I wasn't opening up a circuit (at least not completely) with my pressure (darn it).

Once I knew that firm pressure anywhere on the board would shut it down, I reduced the pressure. I usually pressed on soldered-in parts or on the board itself because I didn't want to fix the problem by reseating a chip and then not know what I had done.

Pretty soon I found that the system was most sensitive right around the processor socket. In fact, just the weight of that tiny screwdriver on one end of the processor chip was enough to send the system out for daisies. The other end of the processor was much less sensitive.

Close inspection revealed that the sensitive end of the processor wasn't completely down in its socket. A very firm push and it popped solidly into place. We haven't had trouble with the system since.

Board Swapping

Just two weeks after we figured out the problem with Bruce's system, another system went down. This time, the system was working perfectly until a pair of pliers accidentally shorted across the contacts on the AC power switch. Sparks flew, the fan in the power supply began to turn, then quit. A puff of white smoke drifted upward from the system. The system had been off, but was connected to the wall (obviously).

I disconnected the system from the power supply and then turned on the supply. No smoke, but the supply's fan didn't budge. I checked the output pins for +5V. No luck.

I opened up the supply, looking for a fuse. There was a fuse all right, but it wasn't blown. A number of systems manufacturers hide fuses inside their power supplies and don't even tell their dealers about them. The service procedure for any dead power supply is replacement. When the manufacturer gets the supply back he can usually just replace the fuse and ship it out as a replacement unit.

I probed around inside the supply to see where the problem was. It turned out that the oscillator and the big drivers were no longer turning the 200 Vdc into nice, high frequency square waves for the little torroid transformer. (If this sounds like Greek, it's okay; I don't recommend that anyone try to fix a switching power supply if the fix isn't a simple fuse replacement.) Unplug the supply before getting into it and don't plug it back in until it's buttoned up. Period. 200 Vdc isn't fun.

Okay, I Need A Power Supply

I dug up another supply and hooked it up to the main board (this is an XT clone). Before turning on the power I removed all the other boards, I/O, video, floppy driver, winchester driver. Then I turned on the power, waiting to hear the little "beep beep" that says the board is happy. No "beep beep."

I turned off the supply. As I turned it on again I watched to be sure the fan started to turn the instant the switch clicked. If it hadn't, I would shut it off immediately, suspecting a short on the main board. I also checked the voltmeter I had connected between the 5V supply and ground. It was 5V.

Visible Damage

I looked closely at the main board. No visible damage, but on the multi I/O board, one of the heavy supply line traces had burned through. The trace had obviously acted as a fuse. I looked closely at the ICs.

The ICs at one end of the board weren't as shiny at their centers as at their edges. Obviously a power supply spike had cooked these parts. One, in fact, had a tiny pin hole in its top, probably the source of that white (death) wisp of smoke.

Hidden Damage

It's not unusual for the parts closest to the supply to take the brunt of a voltage surge. They'll short out and reduce the bus voltage before parts farther into the board are damaged. Unfortunately, even parts that work fine after such an episode may fail a short time later. I've heard tales of people connecting 110Vac to the 5V line on a system, and then after replacing a chip or two have the system running again.

"Of course it isn't very dependable," an owner of one such system mentioned to me. "It runs okay, but it takes 8 or 10 resets to get it started in the morning and I have to reset it every hour or so as it locks up."

Anyway, we wound up replacing the processor board and the I/O board. That was all. I did a little "wiggling lines" checking around the dead processor and found that it was receiving clock and power, but it wasn't doing anything else. (We'll discuss "wiggling lines" procedures in a future issue.)

Gary even pulled the RAM off the defective processor board and stuck it in his system. It worked fine. At least so far.

The rest of the boards (winchester controller and video graphics) look unscathed and work fine. The floppy drives are happy, also.


Next Time

This series will take at least one more installment. We've got to look a little more closely at using temperature as a tool, and we'll at least start on the wiggling lines procedures.

"Wiggling lines" will require some theory of operation discussions, so if you don't have a schematic and theory of operation of your system try to get them. The material we'll cover will be Greek otherwise.

FOR THE SERIOUS KAYPRO® USER

THE NEW **PRO/FILE**SERIES OF WINCHESTER
DISK DRIVES FROM SPC



Whether you have a KAYPRO 2, 4, 10, or even a K-16, the new low PRO/FILE hard disk drives from SPC are cost-effective and easy to install. A screwdriver is all you need. With up to 34 Megabytes available in a small 2 inch-high cabinet, you can say goodbye to floppy problems forever.

SPC provides next day delivery on all products, a one year warranty, and a friendly approach that says we appreciate your business. Customer references are provided upon request. Larger system capacities up to 120Mb. are also available, including

systems.

, pp, p. 65.6	
MODEL	PRICE
5 Meg. Removable	\$1095
10 Meg. Removable	\$1495
10 Meg. Fixed	\$1095
22 Meg. Fixed	\$1595
34 Meg. Fixed	\$1995
g combination fixed/remova	ble cartridge

Some of the prices above are limited to current stock on hand and are subject to change, so call **SPC** now and let's discuss your application. Ask about our trade-up policy and controller exchange program. Call now... ask for Shelly or Bob.

SYSTEMS PERIPHERALS CONSULTANTS

9747 Business Park Avenue San Diego, CA 92131 (619) 693-8611

Build A PC For Less Than \$800

By Gary Entsminger

Here's how, and I promise it won't strain your brain, wilt your wallet, or break your fingernails.

Let's get down to basics.

What's A PC, Anyway?

Since August 12, 1981, "PC" hasn't stood for "personal computer"; it's stood for "IBM personal computer." And lately, PC's definition has expanded again — to "IBM compatible personal computer." I think that's too many words for two letters, so let's say that "PC" stands for "personal clone." It's a reasonable image, and it won't date us.

A basic PC (not to be confused with a PC running BASIC) consists of — Cabinet
Power Supply
Mainboard
2 Floppy Disk Drives & Controller
Serial & Parallel Port
Keyboard
Video Board
Monitor
Miscellaneous Cables and Control

The keyboard is accessed from the main board, but we'll need controllers for the floppies, printer, clock, modem, joystick, and monitor.

To simplify matters, one multi I/O card can handle 2 floppies, 1 parallel printer port, an RS-232, a real-time clock, and a game port. A video card will control the monitor, allowing us to run RGB or composite color, or composite B&W. In short, we take a main board, add two plug-in boards, power and peripherals and we're on our way.

To see how these parts fit into a PC, study Figure 1, a standard PC-XT case opened to reveal its insides. Notice the roominess — 8 expansion slots, 2 taken by the multi I/O card and the graphics card. One more is used by the (short) winchester controller.

The beauty of the PC is in its willingness to be expanded. If you want to add something, just plug it in. If you want to speed it up, just — but I'm getting ahead of myself. First, let's get a basic PC together.

Monitor Miscellaneous Cables and Control Cards I'm getting ahead of myself. First, let's get a basic PC together. Figure 1 - Inside Look at a Standard PC-XT Video and Multi-I/O Cards Expansion Slots Power Supply

How Much Is It Going To Cost?

I went shopping, letting my fingers do the walking, so to speak, and here's the bottom line this week.

Mainboard — a MEGA/XT 4-layer with 4.77MHz 8088 CPU, 8 slots, and 256K RAM \$183 (\$165 + \$18 for RAM). There is a 2-layer board for \$120, but they recommend the 4-layer and so do I.

135 watt power supply and case — \$125. (The IBM PC comes with a 63 watt power supply, which just isn't enough to handle a hard disk and expansion. So if you think you might add a hard disk, buy the larger power supply. I'll include the larger supply in the personal clone, assuming I'll be adding things.)

IBM style keyboard — \$55 (not great, too spongy for me, but it works).

Two Mitsubishi 5.25" DSDD 360K drives — \$100 each. You can cut costs here by buying TEACs or Shugarts (some as low as \$85 each), but the Mitsubishis are so nice, I'd pay the extra. (By now you should be getting the idea that this cheap PC isn't cutting all the corners. At these prices, let's be extravagant.)

Amber monochrome monitor — \$80. Multi I/O card — \$125.

Video (graphics) card — \$65.

Grand total — \$803 (including cables). A less extravagant system, if you really cut corners (cheaper drives, 65 watt power supply, 2-layer board) goes as low as \$677, but the \$803 system is XT compatible, expandable, rarin' to go, and so far, dependable.

If you can't wait to find where you can purchase the parts to build your own PC, see Figure 2. But come back after you've ordered, and I'll talk about faster boards, more memory, and putting the system together.

Careful — System Under Construction

The PC's forte isn't speed (in the beginning, anyway), it's the ease with which everything fits together. And the roominess lets all those warm circuits breathe easily. So let's lay parts on the table and get started.

First, stuff RAM into the main board. It might have arrived with the RAM already in place.

If so, congratulations; you can skip this part unless you're planning on adding more memory. If you need to stuff, look over Figure 3 first. The RAM sockets on the MEGA/XT board are in the opposite corner from the 8088 and power supply connector. There are 64 RAM sockets, so you can't miss them.

The best way to stuff 'em is to set a RAM chip over the socket with one set of legs slightly started down into the socket. Then (using your thumbs) slightly press the set of legs nearest you toward the other until it, too, just starts down into the socket. Then, using your thumb on top, firmly press straight down on the chip. It should slide in easily and snugly. The only "gotcha" is BENT PIN, but you can avoid it by making sure each pin is started into the socket before you press in. Look carefully at each leg before you press down.

Figure 2 - Where to Buy Parts

Anaheim CA 92804 714-821-8922

power supply)

PC'S Limited
7801 N. Lamar, #E-200
Austin TX 78752
800-426-5150

Turbo PC (6.67MHz 8088)

(includes mainboard, case, 640K RAM, 1 drive, keyboard,

```
Hega/XT main boards 4-layer — $165.
2-layer — $120.
Multi I/O card
                                  $ 95.
Case/135 Watt Power Supply
                             -- $125.
Video card (color/graphics) - $ 65.
Mitsubishi Drives
                                  $100.
Samsung 12' Amber Monitor
                              - $ 80.
Seagate 20 Meg Hd disk/contr- $550.
1461 University Ave.
Berkeley CA 94702
415-549-3472
Turbo Board (7.5MHz 8088)
Samsung 12'' Monitors
                                - $365.
                                 $ 75.
Lolir Lectronics
13933 N. Central Expressway
Suite 212
Dallas TX 75243
214-234-8032
AT Mainboard
                                 $1250.
C.J. Computers
2424 W. Ball Rd. Suite B
```

Mounting The Boards

After you've carefully installed RAM (it'll take a few minutes), screw down the mainboard. It goes in the left half of the box on the nine pegs. You'll need to buy nine screws (Phillips head) if your board didn't come with them.

The next steps can be taken in any order, and each has an advantage. If you put the power supply in first, you can check out the mainboard before you get too far along (worried?). If you put the drives in before the power supply, it's easier to connect the drive cables (but it's not really bad either way).

If you're going to install a hard disk you can do that before the power supply goes in. Either way you go, however, it's easy.

Power

Let's go power supply first and fumble with the drives later. The supply sits in the right rear of the box, cables toward the mainboard, fan up. It screws in from the back (the screw holes are already there for you), and you can reach the holes easily if you lower the lid. It's a snap!

If you want to test your mainboard, now's the time. Plug the cable with 11 colored wires coming from the power supply into the mainboard at the rear right, near the 8088 (see Figure 4). Then plug the small, 2-wire cable from the speaker into the front right of the board, (the speaker cable fits over the 4-pin socket labeled "speaker"). Hook up the speaker so the board can talk to you.

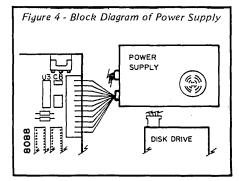
Reset & Speaker


While you're at it, connect the reset cable (my reset button came on the front of the case) to the mainboard. It fits in the R8 socket (near the speaker socket on my system and looks just like it). If your reset button is somewhere else, you'll need to figure out where R8 is. Once you find it, the cable just snaps in.

To check out the mainboard, plug in your power supply and fire up. If the beeper beeps, it's working. Congratulations. You've got a mainboard. If it doesn't beep, check your connections and make sure all the chips are firmly in their sockets. If everything seems secure and still no beep, something's not working. It's probably best to call the vendor.

If you can, try to buy as many parts as possible from one distributor; it'll make solving a malfunction problem a lot easier. But don't worry — chances are your board will come up just fine. If you don't have a speaker, then just proceed along; we'll test the whole system shortly.

(continued next page)





\$795.

(continued from page 53)

Drive Installation

Next, install the drives. They slide into the cutaways up front and screw into the metal plates inside the cabinet. Screwing is a little awkward — you come in from the sides — so work up from the bottom.

If you're adding a hard disk now, put it in first, and connect cables as you go.

Connecting the cables correctly is a little tricky. You'll need to connect two at the rear of each drive — one from the power supply and one from the multi I/O card (or whatever your disk controller card is).

The power cables connect only one way. The drive data cable has two connectors for two drives. In the IBM world, you jumper both drives as drive 1. The data cable determines which one is A and which is B. Also, the red edge of the ribbon cable is pin 1. Just look for pin 1 (or pin 2) marking on the data connector at the back of the drive.

Now you're just two cards and a few more connections from a clone.

I/O

Next, plug in the I/O card. It fits into any of the slots on your mainboard. Take your pick of any except slot 1. Slot 1 (the closest to the 8088) is reserved for a ROM board (usually BASIC), so we don't use it. Then remove one of the metal card plugs from the back of the cabinet, and slide the card down into the slot, making certain the pins on the card and the slot line up. Next, screw the card down (one screw at the rear of the cabinet).

Then connect the other end of the cable you just connected to the floppies to the 34 pins marked "disk" on the I/O card, using pin 1 again for reference. It's generally marked on the card (on the board we used, pin 1 was toward the front of the computer).

The printer port is mounted at the rear of the card, so you won't need cables. But the serial port (J22 on the MEGA/XT) needs a cable and a connector. There's a punchout for a db25 at the rear of the cabinet — you'll need two screws to attach it.

Next, plug in the video card. It plugs into any empty slot (except #1); its sockets are mounted on the back panel.

Now, close the box and plug the keyboard into its connector at the back of the mother board. Also plug the monitor into the video board.

Now, ladies and gentlemen, start your engines.

Faster PCs, XTs, X16s, And ATs

Once you've got a PC and you want to jazz it up, there are several routes you can take, depending on your emphasis — more speed, number crunching, more storage, more dynamic memory, or co-processing. What did you want a PC for, anyway?

The cheapest way to add a little more speed is to swap your 8088 CPU for an NEC V-Series 8088 compatible processor. It's about a \$20 investment and will speed things up a little (see Randy Davis' article this issue).

The next cheapest route, from 4.77MHz to 7.5MHz, is to buy a Turbo XT board instead of an XT board. That'll up our no-corner-cutting PC's price from \$803 to \$1003. The Turbo board will act just like the XT board, only a little faster. I don't have any benchmarks to show you, but I'll guess about 50 percent faster. Noticeable.

A more elegant speed-up would be an X16, 80186 board. Buy it instead of the PC board. It's spendier, but it's at least 3 times faster than the PC (one benchmarking organization says 4.2 times). That switch would up the system cost to \$1470.

The best price I could find for an AT mainboard was \$1250, which set that system at about \$1900. See Figure 5 for a table comparing systems.

If number crunching is your bag, an 8087 on any of these systems will quicken your calculations significantly. The cheapest route again starts at the PC and raises your investment approximately \$150. Still, you're under a thousand dollars for very fast crunching.

If you want faster screen output and generally faster computing in addition to number crunching, the X16 will run very fast (with the 8087) for \$1620.

Since the AT running an 80287 coprocessor is slower (or at least no faster than the 8087), you'd probably forego the AT. Use what you save for a printer, a hard disk, or a co-processor board.

If you need more memory you can add up to a megabyte by changing the 64K RAM to a 256K RAM (costs about \$2.70 per chip, or under \$90 for a Meg) and adding a jumper at E2. See Figure 6. If you need storage, skip the second floppy (save a hundred) and buy a 20 Meg hard disk (with controller, it'll cost you \$550).

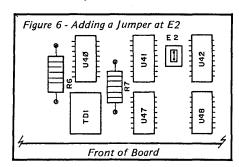


Figure 5 - Cost and Memory Comparisons of Different Systems COST SYSTEM MEMORY COST COST (with 2 (1 floppy, & (1 floppy, 20 floppies) 20 Meg Harddisk) Meg Harddisk, & DSI-32) PC (4.77MHz 8088) TURBO(7.5MHz 8088) 2403 2603 1003 TURBO(6.67MHz 8088) 640K 1565 2715 1115 1920 3070 X16(8MHz 80186) 1470 512K LEADING EDGE(8MHz 8088) 256K 2049 3199 1599 COMPAQ (8MHz 8086) 1875 256K 2369* 3514 3500 AT(6MHz 80286) 1900 256K 2350 2861(6MHz 80286) 640K 2795 3945 256K** COMPAQ AT(8MHz 80286) 4499 640K*** 7409 6254 *(factory equiped hard disk) **(list with 1 1.2 Meg floppy and color monitor) *** (list with 30 Meg Hard disk and tape backup)

If you need multi-tasking on top of everything else, add the Definicon DSI-32032 board to any of the above for another \$995 with 256K RAM (\$1150 for a megabyte if you stuff your own RAM) and Concurrent DOS. The X16/DSI-32/multi-tasking work station equipped with a 20 Meg hard disk would run \$3070 sans operating system and would be very powerful.

Movin' On

Obviously, the strength of the Intel processors/IBM PC standard is upward compatibility and flexibility. You can have just about what you want, and at a reasonable price, if you're willing to shop around, stuff a little RAM, turn a few screws, slide in your drives, and plug in a few cables.

Our basic PC isn't all that fast (I still like my Kaypro), but it's supported by neat and useful graphics, a wide variety of software, and most importantly, it's expandable.

If you're waiting for the perfect sound and graphics computer and you want the eloquence of a 68000 CPU, then by all means wait for the Amiga or one of its compatibles. But if you're looking for the quick fix now, build yourself a personal clone. It's compatible. (And who knows, with co-processor boards popping up all over, you could put together a system that would make a Cyber flinch.)

EPROMPROGRAMMER



APROTEK 1000 ONLY

\$265.⁰⁰

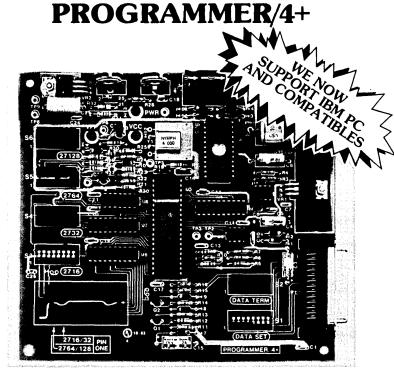
COMPLETE WITH PERSONALITY MODULE

117 VOLT AC POWER-RS232 -6 BAUD RATES - HANDSHAKE TO HOST ALLOWS READ, WRITE, VERIFY & COPY

Comes complete with a CPM, IBM-PC or Apple Driver Program on Disc.

Programs the following 5 Volt 24 or 28 pin devices: 2716 series through 27256, 25xx series 68764 plus others. Please Specify Personality Module desired with order. Additional Personality Modules only \$15.00 ea. Full 1 year warranty.

TO ORDER: CALL 1 800 962-5800 OR WRITE APROTEK 1071 A AVENIDA ACASO Add CAMARILLO, CA 93010 \$4.00 Shipping USA VISA or MC Add 3%



A LOW COST ALTERNATIVE TO EPROM PROGRAMMING

Reads and programs 2716, 2732, 2764, and 27128 EPROMS. Reads 2-16K ROMS.

Direct connect to any RS232C terminal or computer.

Plug selectable as either a data set or data terminal.

All voltages made on board, (no power supplies needed). (User supplies power Xformer, 25.2 to 30 VAC C.T.1 Amp.).

Power electronically switched, (can't damage EPROMS).

Zero insertion force socket for EPROM.

Programs, verifies, and dumps in both ASCII and hex.

Edit buffer (like DDT).

Saves hex and/or image files to and from disk.

Saves or loads all or partial buffer.

Completely menu driven for ease of operation.

Commands of Test, Read, Display, Save, Load, Program and more.

Check sum calculation.

All software on disk including well commented source code.

Detailed owners manual including schematic

All chips socketed.

Not a kit! Completely built and tested.

48 hour dynamic burn-in and test before shipment.

90 day limited warranty on parts and workmanship.

24 hour return policy on repairs.

Delivery from stock.

PROGRAMMER 4+ WITH OWNERS MANUAL AND DISK. \$199.95 MS-DOS DISK ONLY \$15.00

Order from




VISA and MASTERCARD telephone orders welcome.

Please specify Disk format CP/M8" IBM format, KAYPRO II, XEROX 820, OSBORNE I, others.

Please specify method of shipment, UPS or Postal Service. California residents add 6% Sales Tax. Dealer Inquiries invited.

Byte Magazine called it.



The SBI80 Computer/Controller

Featured on the cover of Byte, Sept. 1985, the SB180 lets CP/M users upgrade to a fast, 4" x 71/2" single board system.

6MHz 64180 CPU

(Z80 instruction superset), 256K RAM, 8K Monitor ROM with device test, disk

format, read/write.

Mini/Micro Floppy Controller
(1-4 drives, Single/Double Density,
1-2 sided, 40/77/80 track 3½", 5½"
and 8" drives).

- Measures 4" x 7½", with mounting holes
- One Centronics Printer Port

Two RS232C Serial Ports (75-19,200 baud with console port auto-baud rate select).

Power Supply Requirements +5V +/-5% @500 mA +12V +/- 20% @40mA

- ZCPR3 (CP/M 2.2/3 compatible)
- Multiple disk formats supported Menu-based system customization

SB180-1

SB180 computer board w/256K bytes RAM and ROM monitor\$369.00

SB180-1-20

same as above w/ZCPR3, ZRDOS and BIOS source......\$499.00

-Quantity discounts available-

NEW

COMM180-M-S

optional peripheral board adds 1200 bps modem and SCSI hard disk interface.

TO ORDER **CALL TOLL FREE** 1-800-635-3355

TELEX 643331

For technical assistance or to request a data sheet, call:

1-203-871-6170



NEW! FROM TO

SPEED — POWER — VERSATILITY

EXPRESS 2.0

FULL SCREEN EDITOR HIGH PERFORMANCE AT A FAIR PRICE

WHY WASTE YOUR VALUABLE TIME with a slow, clumsy, limited editor when you could TAKE THE EXPRESS!

With EXPRESS 2.0 you can. . .

- Fully Access ALL 32 USER AREAS with any editor command! (Hey Winchester owners, check this out!)
- Execute CP/M COMMANDS without leaving the editor! (Rename, Copy, Erase, Type, Directory, Log)
- Set up, use, and save on disk an UNLIMITED NUMBER of POWERFUL KEYBOARD MACRO'S!
- TOTALLY RECONFIGURE THE KEYBOARD to look like another editor if you desire so you don't have to learn new control keys!
- Use one of the FASTEST SEARCHES EVER WRITTEN. We take advantage of the powerful Z-80 string handling instructions. (Sorry 8080 owners, this one's too fast for you!)
- INSTANTLY configure EXPRESS for your terminal or computer using the included terminal data base. (Over 50 predefined terminals.)
- Edit FILES LARGER THAN MEMORY with EASE!
 Easily enter and edit "CONTROL" and "HIGH BIT" CHARACTERS!

Other EXPRESS 2.0 features. . .

- DYNAMIC word WRAP/UNWRAP Full Cursor control (and then some!)
- EASY to SET TABS GLOBAL/SELECTIVE/LITERAL/IGNORE CASE REPLACE
- FULL BLOCK INSTRUCTIONS including BLOCK PRINT, BLOCK SAVE, & INCLUDE
- VARIABLE SPEED (FAST!) BI-DIRECTIONAL AUTO-SCROLL GOTO PAGE N/LINE N
- COMPACT Only 24K on disk, 19K in RAM for program

EXPRESS VERSION 1.0 SAMPLER

• Version 1.0 is a sample copy available FREE on your local Bulletin board or for only \$10.00 from us. Version 1.0 was a very preliminary version of EXPRESS and did not yet have all functions implemented. However, we feel it is a good way to allow you to see for yourself the power of **EXPRESS** before you buy. Version 1.0 has the following limitations:

Only 16 user areas Limited Keyboard MACRO's Literal Search mode only Manual not included

Copy, Rename, Erase not available Dynamic word wrap unavailable Definable "Block" size limited to 1K File size limited to memory size

Gentlemen Please rush me the following: Copies of EXPRESS 2.0 at \$29.95 + \$5 Copies of EXPRESS 2.0 manual only Copies of EXPRESS sampler (Version I have enclosed my check or money order for	.00 postage and handling (includes manual) at \$12.00 + \$3.00 postage and handling n 1.0) at \$10.00 + \$2.00 postage and handling
TCI 17733 205th Ave. NE Woodinville, Washington 98072 My shipping address is:	Note: Washington residents must include 7.8% sales tax
Name	
Address	
City	State ZIP
Phone	
My Z-80 based computer running CP/M-80 v	v2.2 is:

OMORROW'S COMPUTING INNOVATIONS

Disk size (5"/8") _____ Disk Density (S/D) _____ Single/Double sided ____



NEXT GENERATION

of Products from WestWind Computer is Here! Now available for CP/M Systems including Osborne, Kaypro, Morrow, TeleVideo, Xerox and more

The Revolutionary NEW Drive C 2!

Up to 1 MegaByte of RAM-disk, Print Buffer and giant EXPANDED-MEMORY SuperSize SuperCalc2

BackPac!

Battery Backup for Drive C

NEW! 8- and 16-bit Trantor Hard Disks! Use BOTH CP/M and IBM PC-DOS or MS-DOS on the SAME drive.

NEW! Daisy-chain Trantor Hard Disks!

Now, ADD more capacity as easy as plugging in a cable.

NEW! 19 Meg Tape System! Quick, reliable low-cost Backup capability.

5 Meg Removable Cartridge System!

Removable Drive flexibility AND Backup capability. Ideal for multiple client businesses.

TurboPac and TurboTrantor Hard Disk Systems!

THE most powerful Hard Disk systems available today! Combine the power of Drive C and a Trantor Hard Disk separately or in a single TurboTrantor enclosure. Simultaneous RAM-disk, Print Buffer, Super-Size SuperCalc2 and the INCREDIBLE speed of Cache-Buffered Hard Disk.

The Web MultiUser Network!

Up to 4 users, 3 printers, electronic mail. Now with up to 1 MegaByte of hi-speed Cache for the most cost-effective, hi-performance CP/M Network ever.

WestWind's integrated family of products is designed to grow with your needs. WestWind Products include all necessary hardware, easy-to-read complete documentation and powerful, user-friendly software.

Yes! Send me the new, FREE WestWind Fall Catalog. My computer is a				
Yes! I want my very own CP/M LIVES! T-Shirt! Size S M L XL (Circle one)				
Name				
Address				
City State Zip				
Enclose \$9.95 plus \$2.00 Shipping and Handling for each T-shirt. CA residents add 6.5% Sales Tax.				
Payment: Check Visa MasterCard				
Card No Exp. Date/				
WestWind Computer 1690 65th St., Emeryville, CA 94608				
MICO				

To learn more about our NEXT GENERATION products and to get all the details of our great DOUBLEUP Sale including complete CP/M and PC-DOS compatible systems, Call or Write NOW for our New FREE Fall Catalog.

Save! Get your CP/M LIVES! T-shirt FREE with any order over \$100! OR, order your T-Shirt now for only \$9.95 and we'll give you FULL CREDIT on any future purchase of \$100 or more.

For Information or To Order: CALL TOLLFREE

US 800-526-6500 CA 800-831-3144

For Technical Support: CALL 415-652-3222

М

1690 65th Street, Emeryville, CA 94608, (415) 652-3222 Telex: 756329 (DRIVE C UD), WU EASYLINK 62533500

Trademarks: West Wind Computer - BackPac, DriveC, Trantor, TurboPac, TurboTrantor, Web/Digital Research – CI/M/Computer Associates Sorcim/IUS – SuperCalc2/OCC – Osborne/Kaypro Corp.– KayPro/Morrow – Morrow/TeleVideo – TeleVideo/Xerox Corp. - Xerox/International Business Machines Corp.- IBM, PC-DOS/MicroSoft - MS-DOS

Intel's Speed Trip — Or Why The New Processors?

By Dean Klein

PC Tech 904 N. 6th St. Lake City MN 55041

Only Apple owners seem to be unaware that processor speed affects how quickly things get done. (Otherwise why would they own Apples?) Dean definitely knows how processors can hold us back or make us go. Herein he discusses the going.

The semiconductor manufacturers are making a lot of claims, each touting the speed of their microprocessors. They even show benchmarks supporting their claims. But even among similar chips, such as the 8086/8088, manufacturers are often blowing smoke. What does, in fact, make processors faster? Let's examine one family (the 8086) and see.

Inside The 8086

Intel introduced its first 16-bit CPU, the 8086, in 1978. In some ways the 8086 is really an expanded 8-bit microprocessor (Motorola fans would definitely agree!), incorporating several innovative concepts —

- 1. Separation of instruction fetch and instruction execution, thus dividing the chip into two parts: the Bus Interface Unit (BIU) and the Execution Unit (BID)
 - 2. Oueues
 - 3. Wider Internal Data Bus
 - 4. Increased Clock Speed

BIU And EU

As you might expect, the BIU is responsible for operations on the bus, including fetching instructions, reading or writing to memory, and reading or writing to I/O.

The EU decodes and executes instructions, and some instructions take longer to execute than others. For instance:

AND AX,BX ; Logical operation on two registers

ROL AX,CL ; Rotate AX left CL times

Each of these instructions is coded in two bytes, but the execution times can be much greater for the second. In the 8086 the first instruction requires three clock cycles to execute while the second instruction could take 2056 clock cycles. We'll return to these instructions later when we examine some newer processors.

Queues

The designers at Intel (and Motorola, National Semiconductor, Zilog, and God knows who else) figured all that silicon shouldn't sit idling while the EU was working, so they added an instruction queue to keep the BIU busy.

The 8086 BIU will fetch up to 6 bytes of instructions to fill its queue and will fetch another instruction whenever there are two empty bytes in the queue. This allows Intel to use slower memories without significantly degrading processor performance.

For Instance

A normal memory access cycle takes four clock cycles with no wait states. If a typical instruction takes five cycles, adding a wait state (access takes 5 cycles) won't slow the processor unless it gets a string of short instructions. And if the current instruction asks for a memory read or write, the processor doesn't have to wait to fetch another instruction. So it's faster, but not without drawbacks.

So What's Wrong Now?

Imagine you're trying to debug a new system by watching the instructions as they come down the bus. Since the processor may branch on an instruction (and dump the rest of the instructions already in the queue) some of the instructions in the queue won't be executed. A waste!

Also, you have to be careful about modifying instructions with Debug. After all, if the next instruction takes fewer than six bytes, it will already be in the queue and won't be modified. (Of course, this little drawback encourages good programming techniques; maybe CPU manufacturers should design a 1 megabyte queue!)

Data Bus Width

You might assume that a 16-bit microprocessor would require a 16-bit-wide data bus. It ought to, but it doesn't.

Following the introduction of the

8086, Intel released the 8088, an 8-bit version of the 8086. The 8088 has the same EU as the 8086 and a different BIU and is, of course, the microprocessor used in the PC.

Bus width affects microprocessor performance most in applications that move or evaluate large amounts of data, such as a database program. Since the data bus width of the 8088 BIU is only 8 bits, it takes twice as long as the 8086 to move 16 bits. If you look at STRING MOVE, STRING SCAN, and other instructions, you can see the difference.

Of course, if the processor EU is executing a series of short instructions, the BIU may not be able to keep the queue filled, which also hurts perform-

Now, you might shout, "Increase the queue size!" But it won't work. Remember the EU often uses the bus for operations such as reading and writing memory. It turns out that the queue must be shortened to keep the BIU from monopolizing the bus with instruction fetches. So the queue length is only 4 bytes in the 8088. (Note: this means you could write self-modifying code that would run on an 8088 but not on an 8086. Don't do it!).

Address Generation

Today's processors offer a variety of addressing modes, some quite involved. Base indexed addressing, for example, adds the contents of a base register to a pointer register and an offset in order to compute the data address. This address, in turn, must be added to a segment register to locate the final physical address. Whew! Of course, this takes a bit of time.

The times for many 8086 (and 8088) instructions have "+EA" appended. The total is the time an instruction takes for "effective address" calculation. In the 8086 and 8088 these address calculations are performed by the same hardware that does arithmetic instructions.

The newer processors — 80186, 80188, 80286, and the new NEC parts — have dedicated addressing hardware so there is no penalty for effec-

tive address calculations.

Execution Unit Speedup

One obvious way to improve processor performance is to reduce the number of clock cycles required for each instruction. Usually, a designer reduces this number by adding hardware to the chip, thus increasing processor complexity.

The 80186, for example, uses this approach to greatly improve performance on some instructions. For example —

ROL AX.CL ; Rotate AX left CL times

DIV BX ; Divide AX by BX

In the 8086 and 8088, the "ROL..." took eight clock cycles plus four additional clock cycles per bit rotated. The 80186, 80188, V23, and V30 require only five clock cycles plus one additional cycle per bit rotated.

In addition, these newer processors limit the maximum value of the CL register to 31. This eliminates the possibility of tying up the processor with a bunch of meaningless shifts.

The newer processors do even better with the "DIV..." instruction. In the 8086 "DIV" takes from 144 to 162 clock cycles. In the 80186 it takes 38, thanks to an improved shifter. Another device, a barrel shifter, can shift multiple bits in a single clock cycle; it's included in Intel's new 80386.

Since other instructions such as multiplies and divides use a lot of shifts, the increase in shift speed improves the overall speed of the processor.

Clock Speed

Clock speed is also significant in processor performance and some of the new ICs are running significantly faster than their earlier cousins. Of course there are also limits imposed by memory and I/O devices.

In Sum

All the features I've mentioned can affect speed, and many manufacturers are working diligently to improve their devices.

It's easy to design machines that run faster, but productivity improvements don't always keep up with increased processor speed. I/O device speed and software quality are major bottlenecks. Now if we could just get faster software writers...

CROSS ASSEMBLERS

6502,6800/6801,6805,8048.8051 8080/8085,8086/8088,9900/9995

Features: Include Files
Listing Control
Cross Referencing
Nested Conditionals
Sorted Symbol Table

Disk & Manual\$100.00

Write or call for information on these and other products.

HAWTHORNE TECHNOLOGY 8836 S.E. Stark Portland, OR 97216 (503) 254-2005

BIG BOARD HARD DISK \$395.00

For a limited time only, buy the Advanced Concepts "Mini-Winnie" Controller package for the Big Board* and 820, and receive a **5** megabyte hard disk drive** for only \$60.00!! This is an introductory offer and will not last for long, so don't delay!

Package Contents -

- 5 mb hard disk drive
- Controller board, assembled & tested
- Disk drive cables (length 1')
- 8" floppy with formatter, diagnostic, autopatch BIOS source
- Technical documentation & users manual
- 90 day full refund guarantee

Available Options -

- Extended disk drive cables (length 3')	\$	8.00
- Extended controller to host cable (length 1')	\$	6.00
- DC power supply, for disk drive only	\$5	9.00
- DC power cable for disk drive	\$	4.50
- Enclosure for disk drive and supply	\$3	5.00

The "Mini-Winnie" board measures just 3.75 x 4.90 x 0.5 inches, and installs directly into the Z-80 socket of your computer. Based on the popular WD1010 controller chip, it is fully ST-506 compatible and supports advanced features such as true CRC error detection, multiblock transfer, implied seek and more. With the use of the on-board sector buffer, sectors of 128, 256, 512 or 1024 bytes are easily transferred using direct I/O. Shipped ready to install for the Big Board or 820, this package delivers hard disk performance at floppy prices. Order yours today!



Advanced Concepts Engineering & Consulting

8926 S.W. 17th Street Boca Raton, Florida 33433

TO ORDER: Call (305) 482-7302 Terms: UPS Cash COD, Check or Money Order. Please allow 4 weeks for delivery. Florida residents add 5% Sales Tax. **Dealer and OEM inquiries invited.**

*Trademark of Digital Research Computers of Texas

*\$A-604 or equivalent hard disk drive, while quantities last

FINALL, THE LIGHT DAWNS FOR CP/M® USERS.

With the MRS/OS Source Code, you can see the light.

If you own a CP/M compatible operating system, you've had to put up with the mistakes and quirks of someone else's programming. Until now. Now you can see the light with MRS/OS. In fact, MRS is a full operating system designed to replace CP/M 2.2 or CDOS and it comes with complete source code. MRS is designed for Z80 processors, runs CP/M software, and can interface directly to a CP/M BIOS, saving you a lot of sysgen time.

With MRS, you get more than what you pay for For under forty dollars you receive fully commented source code for standard and extended BDOS functions, a sample BIOS, our allin-one utility package and a 130 page manual.

So if you're tired of being in the dark with some other guy's program, here's the answer to your prayers.

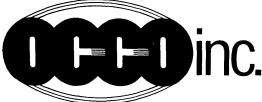
\$**39.**95

(includes shipping & handling in N. America; overseas add \$12) Mass. orders include 5% sales tax

Order by phone 24 hours a day! (617) 478-3102

Tech. inquiries: 7:30pm-10:30pm EST (Wed. ONLY)

(Tech. line closed August 7 & 14)



CP/M is a registered trademark of Digital Research Corp. CDOS is a registered trademark of Cromemco Corp.

SPECIAL FREE OFFER TO 8" DISK USERS!

ACT NOW and receive our ultra-fast, flexible disk format program, FREE! FORMAT can format a 77 track 8" disk in just 25 seconds and provides you with four of the most common disk formats used with CP/M based systems:

- 8" SSSD 128 byte sectors, 26 sectors/track, 76 tracks
- 8" SSDD 256 byte sectors, 26 sectors/track, 76 tracks
- 5.25" SSDD 256 byte sectors, 18 sectors/track, 40 tracks
- 5.25" SSDD 512 byte sectors, 10 sectors/track, 40 tracks

YES! Please send me MRS/OS Source Code(s) for just \$39.95 each on □ 8" SSSD disk or □ 5\%" Kaypro format disk. If I act right now , I'll receive a FREE FORMAT program included on the disk (8" disk users ONIY).
☐ VISA/Mastercard # exp. date exp. date
□ Check
☐ Please send more information
Name
Address
City State Zip
Phone
Send to: OCCO, Inc. 28 Claflin St., Milford, MA 01757

Pascal Procedures

By John P. Jones

6245 Columbia Ave. St. Louis MO 63139 (314) 645-1596

Even the cheapest dot matrix printer is capable of creating very high quality characters. If you understand the graphics modes for these printers and a little Pascal you can create your own character sets and type faces. In this issue John covers the theory and practice of making a great impression.

Many of the newer dot matrix printers provide a Near Letter Quality (NLQ) print mode in addition to the normal draft quality. Since I have an occasional need for higher quality printing, but can't justify a new printer, I decided to emulate NLQ printing with a Pascal program. The idea is certainly not an original one — there are several fancy print programs on the market. Written for a Star Micronics Delta 10 printer, the program can be easily modified for any printer which has bit mapped graphics capabilities.

Printer Problems

The problem with draft mode printing on inexpensive printers is that they print a minimum number of dots per character. The standard arrangement for a 9 wire print head is a character 9 dots high by 12 half dots wide. In practice, however, characters are usually only 7 dots high (either the top 7 wires in the printhead or the bottom 7). Also, horizontal dots are spaced quite far apart.

Bit graphics are handled quite differently. Every dot must be specified. The standard method for this involves a command to enter the graphics mode followed by the number of dot columns to be printed in the current pass, and finally the string of dot data bytes. Normally 8 dots can be defined for each dot column. It will depend on the model of the printer whether the top dot of the print head is the high or low order bit of the data byte.

The Delta 10 has three horizontal densities for bit graphics. I chose 120 DPI because this is the same dot density as standard 10 pitch print — 12 half-dot widths per character. In graphics mode adjacent dots can be printed at half-dot spacing. The printer can also do fractional line feeds, as

small as 1/144 inch (approximately half a dot).

On the Delta, two print passes is sufficient. A half-dot line feed between the passes interleaves the dots vertically. The net result is a character formed from a matrix 12 half-dots wide by 16 half-dots high with no restriction on adjacent dots. This roughly quadruples the total number of dots that can be printed per character.

Designing The Characters

Here's the real work in this project. Designing the characters is tedious, and it's easy to make mistakes converting dot patterns to numeric values. Plan on using lots of graph paper. I designed my characters manually (actually I borrowed most of them from another printer) and used a quick and dirty program to enter the data into a file. A good project would be to write a screen oriented input program that would show the dot patterns as they were entered.

Listing 1 is the program for printing a text file in NLQ mode, and Figure 1 shows normal draft mode, print pass 1, print pass 2, and full NLQ print.

The program is straightforward and explained in the comments. Modifying it for other printers should not be too difficult as long as you use the same basic method for bit image graphics. The places where changes may be needed are in the procedures PREFIX, HALFDOTLF, and in the body of procedure PRINTNLQ.

Expect the printer to take at least 3 or 4 times as long to print your text. I have a parallel interface to my printer so data transfer doesn't take long, but with a serial printer (and no buffer) you'll notice a big delay between passes of the print head. The way the program is set up, as many as 964 bytes have to be sent for each print pass. At 9600 baud that's about a second just to get the data to the printer.

(continued next page)

```
Figure 1 - Examples of Printing
           This is an example of draft mode print, 10 CPI.
           This is one pass of NLQ print, pass # 1.
           There is one piece of NLO print, piece II 2.
           This is an example of full NLQ print, both passes.
Listing 1 - Printing a Text File in NLQ Mode
     program print_near_letter_quality;
       Written for Turbo Pascal V3.00 for CP/M-80 and designed to
       be run as a COM file. To run in memory mode, make the changes
       as commented for running with Turbo version 2. Uses printer
       codes for Star Micronics Delta 10 printer but can be modified
       for use with other bit mode graphics printers.
       pass = array [0..11] of byte; { dot columns for 1 pass of 1 char }
       chardesc = record
                                     { file storage record of char dot data }
         ch : char;
         pass1 : pass;
         pass2 : pass;
       end;
       passes = record
                                     { array element for memory dot patterns }
         pass1 : pass;
         pass2 : pass;
       end:
       anystr = string[255];
     var
       descfile : file of chardesc; { dot pattern file }
       infile : text;
                                     { text to print }
       infilename : string[16];
                                     { text file name }
       inpdesc : chardesc;
                                     { temporary for reading dot data file }
                         '..'"'] of passes; { memory dot patterns }
       passdat : array['
       line : anystr;
                                     { text line to be printed }
```

(continued from page 61)

Augmenting Your Program

There are many ways this concept can be expanded as has been done in the commercial programs. You could develop many different type styles (Gothic, futuristic, etc.), set it up for different character pitches, set up for more than 2 print passes to extend the characters vertically, or use more than 12 columns to define a character and thus extend it horizontally. The font data file could also be expanded to define as many as 256 unique characters. (Actually, if the input is a text file you could never print the character associated with ctrl-Z, since that would be seen as end of file.)

Without the font file, this program is not of much value, so I have sent that file and associated maintenance programs to Micro C's bulletin board. Briefly, the files are:

HOW2NLQ.DOC — BRIEF documentation for this set of files.

MAKENLQ.PAS — creates an empty font file for data entry/update.

EDITNLQ.PAS — font data entry/ update program.

DUMPNLQ.PAS — prints the entire font file, each char as a 12 X 16 char matrix. Pass 1 dots are printed as '*' and pass 2 dots as '+'. Simple modification to dump to screen.

PRNTNLQ.PAS — the same program as Listing 1.

ASCII2.NLQ — my current ASCII font file.

All are pretty much "bare bones," but they get the job done and provide a starting point for the real fancy stuff.

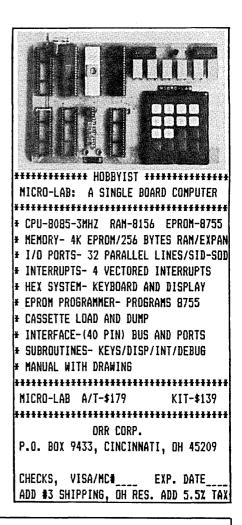
For those of you without a modem, if you send me a blank, formatted disk (either 5 1/4" Kaypro CP/M-80 format or 8" SSSD CP/M-80) in a REUSEA-BLE mailer and \$5 to cover return postage and refreshments, I'll copy the files for you.

Listing continued from page 61 PROCEDURE printnlq(s:anystr); { This procedure prints each line of input text as two passes of graphics dot patterns with a half dot line feed between each. } i : integer; PROCEDURE prefix(nchars:integer); { Send graphics mode command string to printer. For Delta 10 <ESC> 'L' selects 120 DPI then the two binary bytes that are the total number of dot columns to be printed, low byte first } nchars := nchars * 12; { 12 half dot columns / char } write(lst,^[,'L',chr(lo(nchars)),chr(hi(nchars))); end: PROCEDURE printpass(p:pass); { Send data for one pass of one character to the printer. The calling routine has done the table lookup and passes the data as a parameter } { At this point you could prompt for alternate font file or pull an alternate font filename from the command line. There should probably be a check for font file present here. } assign(descfile, 'ascii2.nlq'); reset(descfile); { Read dot patterns from font file, store in data array } read(descfile, inpdesc); passdat[inpdesc.ch].pass1 := inpdesc.pass1; passdat[inpdesc.ch].pass2 := inpdesc.pass2; until eof(descfile); close(descfile); {\$i- turn off I/O checking so don't get runtime error if no text file} infilename := paramstr(1); { comment out this line for version 2 } assign(infile,infilename); { try to open input file } reset(infile); if ioresult <> 0 then { if file open unsuccessful. scream } begin writeln('Input file empty!', G); halt: end: {\$i+ turn I/O checking back on } { read and print each line from input file } repeat readln(infile, line); printnlq(line); until eof(infile); end. var i : integer; begin for i := 0 to 11 do write(lst,chr(p[i])); PROCEDURE halfdotlf; { Tell printer to advance paper 1/144 ". For Delta 10 the command string is <ESC> 'J' followed by the binary # of 144ths to advance } begin write(lst,^[,'J',^a); end: begin { PROCEDURE printnlq } if length(s) > 0 then { anything to print? } begin s := copy(s, 1, 80);{ not real fancy, truncate at max allowed chars }

```
for i := 1 to length(s) do { remove all char codes for which no patterns}
  if not(s[i] in [''..'~']) then s[i] := '';
                              { vertical registration is better if you do this }
      prefix(length(s));
                                120 DPI graphics mode command }
                                now print the first pass of dots }
      for i := 1 to length(s) do printpass(passdat[s[i]].pass1);
      halfdotlf;
                              { advance paper for second pass }
      prefix(length(s));
                              { print the second pass of dots }
      for i := 1 to length(s) do printpass(passdat[s[i]].pass2);
     write(lst, ^[, 'J', chr(22)); { finally, do 11 half dot line feed
                                      to prepare for next line }
   end
   else writeln(lst):
                              { null string, just do line feed }
                              { PROCEDURE printnlg }
 end:

    begin

            { Main program }
 { PARAMCOUNT and PARAMSTR are features of Turbo V3. If you are using
    version 2, comment out the following 5 lines and use the marked code
   instead 1
    if paramcount < 1 then
   begin
      writeln('No text file!', G);
      halt:
 { ******** Use these lines for version 2 *********
write('Text file: ');
    readln(infilename);
                                       End of Listing
```





\$75 Complete*

*Includes S/H U.S. & Canada. Overseas add \$20.00 S/H Special Holiday Sale ends December 31, 1985.

KAMAS is available for most Z80, CP/M Computers. Ask about your system! VISA/MC Call: 503 - 649-3765, or Write:

KAMASOFT, Inc. 2525 S.W. 224th Ave., Dept. 211 Aloha, Oregon 97007

KAMAS, Z80 & CP/M are trademarks of KAMASOFT, Inc., Zilog, Inc., & Digital Research Inc., respectively.

Outline Processing and More for CP/M!

As an idea craftsman, you use your mind like a skilled pair of hands. You take hold of concepts, then manipulate them to discover, refine, convey dynamic new thoughts.

Now, the tool that can strengthen your creative grasp is well within your reach.

KAMAS™, a revolutionary outline processor from KAMASOFT, supports your thinking process and keeps you in touch with your ideas. That's because KAMAS is designed to work the way your mind works — naturally.

Begin by brainstorming. KAMAS enables you to jot down ideas quickly, as you think of them. If you want to elaborate, you can add text with full screen editing.

Then develop your ideas using a familiar outline format. Change the structure as easily as you change your mind. Move an idea and all attached text moves with it.

KAMAS puts full control at your fingertips. You can keep track of your main line of

thought by collapsing the details from view. Then, expand the outline to develop the specifics when you need to. By collapsing and expanding portions of the outline, you can maintain an overview and literally see how your ideas fit together.

And KAMAS is fast. Your ideas remain at your fingertips. KAMAS can locate and retrieve by keyword — even a misspelled one — in less than a second per topic file.

Use as much of the power as you feel comfortable with. KAMAS is menu-driven with over 100 on-line help screens. But you can also open the hood to find a high performance programming environment with the additional horsepower you may need to get the job done. An active user community and the KAMAS Report newsletter keep you in touch with the latest KAMAS applications.

Bring your ideas to life with . . .



Toll Free Order Line Order Line: 1-800-223-EPIC 9AM-6PM CST

EPIC SALES

132 Walnut-Plano Center Garland, Texas 75042

EPIC SALES WINCHESTER SUB SYSTEMS Featuring Drives By Seagate

XEROX 820.820-II.BIGBOARD I.KAYPRO II/IV

- Supports CPM 2.2 operating system
- Host board plugs into Z-80 socket
- WD 1002 controller board external in cabinet
- Boot CPM from 8" or 5 1/4" floppy
- Easy installation

Complete documentation package is available for \$35.00. This package includes all manuals and software on a diskette (if required). The \$35.00 is refundable with the purchase of a Winchester sub-system from EPIC SALES.

S-100.Z-100

- Supports CPM 2.2 operating system
- Host board plugs into S-100 BUSS
- XEBEC S-1410 controller board external in cabinet
- Boot CPM from floppy (8")
- Easy installation

Fast & Efficient Service!

All orders are expedited as a matter of our regular policy. We are proud to have achieved our goal of shipping most orders within 24 hrs. of receipt.

	Seagate ST-212 1/2 High (Low Power)			Seagate ST-225 1/2 High		Erwin 110 Tape Backup	
Type of System	10 MEG Internal	10 MEG External	Dual 10 MEG External	20 MEG Internal	20 MEG External	Internai	External
IBM-PC &	\$599	\$799	\$1199	\$699	\$899	\$595	\$695
TI PC &	\$699	\$899	\$1299	\$799	\$999	\$595	\$695
APPLE	N/A	\$949	\$1349	N/A	\$1049	N/A	N/A
XEROX 820& KAYPRO	N/A	\$899	\$1399	N/A	\$999	N/A	N/A
S-100	N/A	\$999	\$1599	N/A	N/A	N/A	N/A

SATISFACTION GUARANTEED:

1-YEAR FULL WARRANTY

TECH SERVICE HOTLINE

5 1/4" HALF HIGH DRIVES

For IBM PC, TI PC, Xerox 820,

Epson SD-521

test it for 30 days, if not satisfied, return for immediate refundi

Order your EPIC Winchester System now - • Every unit is throughly tested before shipping and our warranty includes both parts and labor.

● If you have a question or a problem Call our service technicians.

and others

8"FLOPPY DRIVES Siemens FD200-8

DSDD 8*Floppy Drives (Shugart 850 Compatible)

\$185 NEW

EPIC SALES SPECIAL

5 1/4" SEAGATE

WINCHESTER DRIVES

ST-212 10 MEG 1/2 HIGH

\$399 \$499

ST-225 20 MEG 1/2 HIGH

(SA-455 Compatible) 40 Track, 48 TPI

> DSDD \$119 NEW

Case & P/S for (2) 5 1/4" Half High Drives.

\$72

8" DRIVE SUB-SYSTEM Includes: (2) FDD - 200-8

DSDD Drives, Vertical Case and Power Supply

\$569 NEW

WINCHESTER CONTROLLER & HOST BOARDS

DTC 5150BX IBM Winchester Controller	\$249
ZOBEX TI PC Winchester Controller	
XEBEC 1410 Controller	\$249
Apple Host (Xebec)	\$125
S-100 Host (Xebec)	\$150
Multibus Host (Xebec)	\$195
Software	\$35
Xerox & Bigboard Host (Epic)	\$95
Western Digital 1002-05HDO	\$295

POWER SUPPLIES

IBM-PC Replacement 135 Watt

\$135

Boshert XL81-5630R 81 Watts Maximum

+ 5/8A,+12/5A, -12/1A

\$39

XEROX 820-I & II

Disk Drives Cables 5 1/4".....\$20 Disk Drive Cable 8".....\$30 8/5 Multiplexer Box.....\$149 (Run 8° & 5 1/4° drives simultaneously)

Tech. Info. (214)272-5724 - TOLL FREE ORDER LINE! 1-800-223-3742

Store Hours:

TERMS: Master Card, Visa, American Express add 3% service charge. Allow 10 days for 9-6 M-F...9-1 Sat. checks. \$4.00 Minimum UPS charge. \$1.65 for COD. Texas Residents 6 1/8% Sales Tax.

NSWEEP And The 32032/MS-DOS Interface

Excerpts From Talks By Dave Rand At SOG IV

Definicon Systems, Inc. 21042 Vintage St. Chatsworth CA 91311 818-341-5654

Dave Rand is well known to the public domain community for creating NSWEEP, a file transferring and handling utility that is at least as famous as Turbo Pascal. Dave's work on the DSI-32 has kept him in the computer community's spotlight, so we were doubly delighted to have him speak at this summer's Get-together.

I developed NSWEEP because I wasn't satisfied with SWEEP. The original SWEEP was written in PL1, the different research compiler, and it was really good. In fact, I thought it was one of the best programs I'd ever seen. The only problem was it took up 38K on my disk, and I couldn't afford that much space. But since I really liked its features, I decided to build an assembly language equivalent. That was the origin of NSWEEP.

NSWEEP In The Public Domain

The first public domain release of NSWEEP was version 1.41, and thank goodness no one still has it. Version 2 was the first one with the SQUEEZE algorithm added.

People have asked me why I didn't sell it. Good question and easy answer.

Because NSWEEP is in the public domain, I've received a lot of positive feedback from people who use the program. If it were commercial, I don't think I would have had that kind of response. I would have been a lot richer, but I'm not in it for the money.

The other reason I work through the public domain is that when I first got into CP/M programming I was lost. I had no idea what CP/M was all about. I started to fumble my way through CP/M, and it was pretty tough. When I found out about public domain and bulletin boards, I thought, "This guy is obviously insane. He's put up his computer as a remote access system. People are just calling in and taking his software."

I couldn't understand the concept, but as I used it I found I was actually learning from other people and from the way they were doing things. The original SWEEP program was a perfect example. I learned enough from that program to enable me to develop the NSWEEP program. But more than that, I learned how to deal with CP/M. So that was the other reason I contributed NSWEEP back to the public domain.

Q: What's the history of the 4KWASH program?

A: The 4KWASH program was a precursor of SWEEP. The very first of these file programs was called CLEAN, and was developed by someone at Cal Tech. It ran only on Z80s, not on 8080s. Its sole purpose was to scan down files and collectively erase them. Hence the name CLEAN, for keeping the disk clean.

The author lost the source code. I gave a copy of the COM file to Mike Karras, who thought it was a great idea, but terrible implementation. At that point, he only had an 8080 so he wrote the first version of WASH. In the process of doing that he decided that deleting files was real nice, but there were a few other things he wanted, too. So he added the LIST option.

He needed a name for the program and since the original name was CLEAN, he called his WASH. SWEEP came next, because if you're not doing your wash, you're sweeping it.

Disk 77 came just before NSWEEP. I had originally intended to modify Disk 77 to have all the features of SWEEP. I went through the source code (typical assembly language programming) and I said, "I can do a better job than this." So I started from a blank screen and added the file delete, then the login, then the space, etc., and built up the command set from that point.

Inside NSWEEP

Q: What are the undocumented flags in NSWEEP?

A: The most common question I get. I was called at 4 in the morning by a person who had set his files to system in read only, and he couldn't unset them.

The Y command is an extension of the Mass commands, (M and the Q). First you tag the files (with the wild card W or the T), then you hit Y, and it asks which flags you want — either 1 through 4, R, S, or A (R is read only; S is system; A is archive).

A lot of people have asked me what the 1 through 4 are for. They're referred to in the MP/M documentation as "compatibility attributes." They determine how MP/M responds to a COM file. If you have a COM file which opens the same file more than once, MP/M normally blows up on that error, because you're trying to open a file that's already open. By setting the compatibility attributes, you can say, "Look, I know that this program does that, but it's okay."

That's what they're used for in the MP/M sense. If you aren't running MPM, you can use them for highlighting files.

Let's say, you have a disk that contains your normal working software, and you like to give your public domain software to people. You want to set up a disk so you can just copy that disk. Compatibility attributes let you do that.

If you have the reverse video enhancement patched into your version of NSWEEP, you can see the attributes on the filenames as reverse video characters, underlined characters, or blinking characters. Then you run down your file list, tag the files you want with the 1 through 4, which are the first four characters of the filename, and then give those away as a common set.

Q: It can reset all the bits?

A: It resets all the bits except the ones you've specified, unlike other programs that only set certain bits, like STAT

Q: Does any capability exist to tag all the files that have one of those bits on?

A: No. About 20 people have asked me for that. If you had an operating

(continued next page)

(continued from page 65)

system that resets the archive bit, you could tell it to tag all the entries that aren't archived and then back them up. You'd then have a better means of dealing with your files.

Q: I still don't fully understand archiving.

A: In NSWEEP, if you tag files and then do a mass operation on them, they get marked with a # sign instead of a star. That indicates that they used to be tagged but aren't anymore. The Again command retags those files that have a # sign beside them. So you would say Again, which would retag those files, Y, to go into set status,

and then 8 to reset the archive bit on those files which you backed up.

Q: How do you deal with programs like WordStar that reset those bits?

A: WS doesn't reset them directly — only when you modify a file.

Q: So if you go in and edit a file, the backup file will have the bits set, but the new file won't.

A: That's correct. Now, believe or not, that's a feature because it allows you to use this archive bit feature of CP/M if your BDOS supports it. If it copied all the attributes of the old file, obviously you'd have problems.

Q: Why isn't there a feature to move a file from one user area to another user area without copying it?

A: That feature bent my head so much you can't imagine. The original version of NSWEEP had it, but I had to pull it out because I had to make direct file calls to do it, and it didn't work on CP/M 3.0, MP/M, or Turbo DOS. I could see no way of actually resetting that user number without going through a BIOS call.

Then Jim (a friend of mine who's written lots of good public domain programs, including the SQUEEZE section of the current NSWEEP) showed me up again. We were talking and he says to me, "Why don't you set the reserved bit and issue a close?" I said, "What?!" And he repeats, "All you have to do is set this undocumented bit here, and issue a close, and it works."

You can do it in one of two ways. The rename function has two modes. The first one is renamed on a file basis. So if you say R, it asks for a new name. Let's say you're in drive B: user 0 and you've got the file NSWEEP.COM. You want to change that to user 14. You say "14:NSWEEP.COM", and it moves



Z SETS YOU FREE!

Z Operating System, an 8-bit OS that flies! Optimized HD64180/Z80 assembly language code — full software development system with proven linkable libraries of productive subroutines — relocating (ROM and RAM) macro assembler, linker, librarian, cross-reference table generator, debuggers, translators and disassemblers — ready to free you!

High performance and flexibilityl Productivity results from dynamically customized OS environments, matching operator, tasks and machine.

Real-time control kernel option allows quick software development for industrial control applications, other tools and utilities for office desk-top personal computing functions, local area networks to Ethernet, AppleTalk, Omninet, ArcNet, PC-Net (Sytek) — from micro to mainframe command, control and communications. Distributed processing application programs are easily developed.

- Extreme organizational flexibility, each directory another environment
- Multiple Commands per line
- Aliases (complex series of commands known by simple names) with variable passing
- Named Directories with absolute password security
- Full-screen command line editing with previous command recall and execution
- Shells and Menu Generators, with shell variables
- Command-file search Paths, dynamically alterable
- Screen-oriented file manipulation and automatic archiving and backup
- 512 megabyte file sizes, 8 gigabyte disks handled
- Auto disk reset when changing floppies
- TCAP database handles characteristics of over 50 computers and terminals, more easily added
- Tree-structured online help and documentation subsystem
- 76 syntax-compatible support utilities

Your missing link has been found — ZI Now fly with eagles! Fast response, efficient resource utilization, link to rest of computing world — shop floor to executive suite, micro to corporate mainframe. Call 415/948-3820 for literature.



Echelon, Inc. 101 First Street • Suite 427 • Los Altos, CA 94022 • 415/948-3820

NEW...FLOPPY DISK CONTROLLER BOARD FOR THE XEROX 820-II

Direct replacement for the standard 820-II Floppy Daughter Board. Uses the FDC1793/9229B for reliable operation. Perfect for surplus 820-II boards.

Assembled/tested \$109.95 Complete Kit \$79.95 Bare Board w/9229B \$59.95 Bare Board w/DOC \$39.95

Include \$3.00 Shipping VISA/MC COD Add \$1.50

REPAIR SERVICE

XEROX 820 I/II BIG BOARD I

THE DATA MILL

12 Crescent Court Montgomery, IL 60538 312-892-6573 the file from user 0 to user 14 in an operating system independent man-

The second way is the wildcard mode. Let's say you want to take all the files in user 0 and move them up to user 14. You say "Rename[carriage return]." It says, "Old name." You say, "B0:*.*". It says, "New name." You say, "14:*.*[carriage return]". And it moves all the files from user 0 to user 14 with no interruption on your part, and it doesn't copy them.

Q: There are a couple of us who have non-video Kaypros. Is there any provision to patch NSWEEP so it can let us know about the bits?

A: A user group in Vancouver wrote me about how they did that. They made the "reverse video on" attribute be a left bracket. The "reverse video off" is a right bracket. It screws up the display a little bit, but it works.

Q: I've been using the Verify function, and it works great on mass copy, but I'm having trouble using it on

CPM-80 LIVES ON YOUR PC

CP/Mulator puts a 4mhz 8 bit CPM-80 emulator in your IBM-PC for only \$99.

- Execute 8 bit CP/M programs at 4 mhz. Stop waiting around for those slow software emulators at twice the price of this speed demon!
- CP/Mulator makes a fantastic CP/M development environment and allows you to use all your CPM-80 tools, and the IBM-PC tools too!
- Why write off that expensive package that you bought for CPM-80 just because you upgrade to a IBM-PC? Apply the \$99 solution and keep it working. No retraining or conversion blues!
- CP/Mulator includes the NEC uPD70108 processor which increases the speed of your IBM-PC by at least 10%. 100% compatible with existing IBM-PC software and 8087 compatible.

PURCHASE THE SOFTWARE ALONE FOR ONLY \$69!!

Source Information P.O. Box 2974 Warminster, PA 18974 Phone (215) 628-4719

individual files.

A: Real common problem. I had to make a decision on how I was going to implement that.

You're sitting on NSWEEP and you issue a C. It asks you for a new file spec. Now that differs from the move which asks you only for a drive and a user number. I was trying to accommodate people who are just copying in between drives with the copy command by allowing these forms: C, C0, C0:, and other similar forms. And you can even type things like 14, which means "Current drive, user 14." You don't have to put the colon; it just figures it out.

You type C0 V, and NSWEEP says, "I'm smarter than he is, so I'll copy it to a file called C0 on the current drive."

Here's how to get around it. You put in a colon which tells NSWEEP it's a drive user specification. Don't forget the space; it has to go in there. And that solves the problem, although it's not an ultimate solution. In the new version, there's an installable option that lets you chose whether you want to verify all the time or not.

Until Dave McCrady, a bulletin board operator in Edmonton, thumped on me for a month, I didn't put the

(continued on page 69)

SINGLE BOARD HIGH PERFORMANCE **ENCLOSURE**

FOR 820, BIG BOARD OR

OTHER SINGLE BOARD COMPUTER High Res 12" Motorola Monitor Big 200 Watt Power Supply

All Wired Up & Ready To Slide in Your SBC

A BEST BUY

\$169.00

Beautiful - Keytronics full parallel ASCII (hooks right up to 820 or BB) Keyboard with numeric keypad/function keys. \$ 39.00 \$ 15.00 Extra for Keyboard Enclosure MONITOR ONLY...... \$ 59.00 BIG POWER SUPPLY ONLY.....\$ 35.00 MATRIX KEYBOARDS...... \$ 15.00 8" Disk Drive Shugart 810 Half Height......\$ 99.00 2 8" Disk Drives in Enclosure with power..... \$299.00 2 51/4" Disk Drives in Enclosure......\$149.00

ENTIRE 820-I SYSTEM IN ENCLOSURE WITH KEYTRONICS KEYBOARD

with 2 8" Drives......\$699.00 (Diablo sold only with complete system)

820-11 INCLUDING LICENSE AND ALL MANUALS 100 AVAILABLE.....\$35.00 ENCHANCED MICRO-CODE QPM BOOTABLE DISC SPECIAL WITH COMPUTER ONLY\$45.00 CENTRONICS PARALLEL PRINTER CABLE 820-1 or 820-II\$35.00 PARALLEL DRIVER(COM FILE).....\$15.00

DIGITAL RESEARCH CP/M WITH BIOS FOR 820-1 OR



SPECIAL ON CP/M

WORDSTAR 3.3 or 3.01.....\$99.00 CBASIC.....\$40.00 SUPERSORT......\$50.00

MAILMERGE..... CALCSTAR OR SUPERSORT FOR APPLE CP/M.....\$50.00

★New AUTOLETTER for Dbase II★ Write form letters or normal letters automatically to your clients, customers or anyone in your database without typing names and addresses! Also does single or multiple envelopes or labels.

Add your own forms or letters.....\$99.00

COMPUTERS (213) 379-1342

Do it yourself...

DESKIOPPUBLISHNE

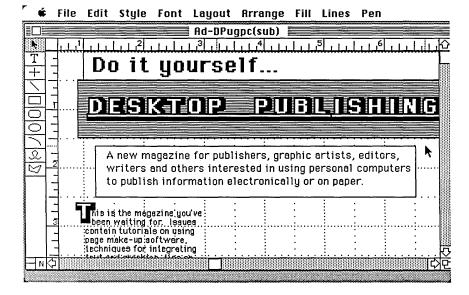
A new magazine for publishers, graphic artists, editors, writers and others interested in using personal computers to publish information electronically or on paper.

This is the magazine you've been waiting for. Issues contain tutorials on using page make-up software, techniques for integrating text and graphics, tips on producing more appealing graphics and typography, and helpful information about data communications and electronic publishing.

The bi-monthly magazine covers the latest products for the newly-emerging desktop publishing market, including laser printers, scanning equipment, page make-up software, archival storage devices, and topics of interest to people who do their own electronic or paper publishing.

The cover price is \$5, but you can save \$11 by ordering a subscription for \$24 and paying with your order. You'll get seven issues for the price of six! And there's no risk -- you can cancel after the first issue for a full refund!

We also publish *User's Guide to CP/M*, devoted entirely to CP/M computer users, and *PC USER*, a new magazine for users of PC-compatible computers and MS-DOS software. Each magazine is \$22 for a six-issue subscription. Send payment now and get seven issues for the price of six!



DESKTOP PUBLISHING	\$24
USER'S GUIDE TO CP/M	\$22
PCUSER	\$22
Name	
Address	
City	
State, Zip	
MC/Visa Exp. Date	

2055 Woodside Rd. #180, Redwood City, CA 94061 415-364-0108 BBS: 415-367-1029 MCI Mail: Tony Bove CompuServe: 70105,722

The Well: t-c

DESKTOP PUBLISHING: for anyone who publishes information using computers.

NSWEEP ___

256K RAMDISK

KIT

Now Only

\$69.00

- dynaDisk makes your spelling checker, assembler, or compiler programs run 35-300 percent faster.
- dvnaDlsk is a 256k ram board that uses 5V at 1/2A and plugs into BB1's parallel interface (J5). It comes with auto-patching software that makes it look like an 8" SS SD disk drive to CP/M. It uses 4164 ram chips, regular TTL, and transfers data 8-10 times faster than a regular floppy. See Micro C#9 for a description and MC#11 for a review of dynaDlsk.

For \$69.00 You Get:

8½" by 6¼" bare PC board Software on 8" SS SD floppy (SOURCE INCLUDED) **Assembly & Operation Manual**

Bare Board Only: \$3995

820 OWNERS 820-II OWNERS

Your hardware will work with minor modifications. Software patches are included in the manual for 820-II owners. See MC #17 for info on adapting Dyna to the Xerox 820.

ALL ORDERS: Please add \$5.00 for postage and handling. All orders shipped first class. Satisfaction guaranteed. Please, no COD's, PO's, or plastic money. **QUANTITY PURCHASES: Buy five of** one item at one time and get one free! Buy ten, get two free, etc.

Send check or money order to:

P.O. Box 5246 Bend, Oregon 97708

L.A. Software 503/389-3452

CP/M is a trademark of Digital Research

(continued from page 67)

verify command in. When I design an operating system, it does verification on the sector level where you have an opportunity to retry and correct your mistake.

At the BDOS level and at the application program level, you have no opportunity to retry. All you know is something's gone wrong. Most BDOSs today are not as adequate as they could be. I've allowed you to install it to verify all the time, so if you're running on a BDOS that doesn't have a built-in verification feature, NSWEEP will do it for you.

32032 MS-DOS Interface On The DSI-

I was responsible for porting all the compilers and interfacing the 32032 operating system to MS-DOS (the 8088/8086 operating system) on Definicon's DSI-32.

There are two parts to the software interface — the 32032 operating system which is resident on the DSI-32 card and handles all the requests of the 32032, and MS-DOS which is resident on the PC.

If you want to open a file, for example, you set up a few registers and issue a service call to open the file. We hand off the I/O processing to the 8088 or 8086 (which works well as an I/O processor since it has substantial memory for buffering).

The interface between the two operating systems is handled through a dual port memory arrangement (both the 32032 and the 8088 can access the 32's memory) and through the segmentation architecture. It was the only way we could interface the PC architecture to the 32032's wide addressing range. The PC can address only 1 megabyte at a time.

Through this interface we've defined a small section of RAM at the bottom of the 1 or 2 megabytes in our card for handling I/O requests.

When the 32032 wants to open a file, for instance, it puts the request in this special part of memory and interrupts the 8088. The 8088 then processes the request and resets a flag to tell the 32032 that it's finished.

The operating system kernel on the

32032 is much like a small UNIX kernel (it has the standard OPEN/ CLOSE/CREATE/READ/WRITE type of interface common to most operating systems). All software (including compilers) works through this interface to talk to the devices on the PC. The compilers, for example, transfer through data this interface at 256K bytes per second - the limit of the PC.

Q: Is the DSI-32 operating system in ROM?

A: No, a PAL tells the 32032 to stop (it executes a DIAG instruction - a branch to itself) which prevents the processor from executing code while you're loading RAM from the 8088 side. When the operating system and the program you intend to run is in ' memory, the 8088 flips a bit, which tells the 32032 to start executing. No ROMS, and no need for ROMS.

Q: How much space does the operating system on the DSI-32 occupy?

A: The local operating system takes about 2K to 4K of memory, but we use a bit more than that for module tables and the C library. 32K is reserved, but you could reduce that to 16K if you needed those last few bytes.

Q: And if you want to use the PC for multi-tasking with the DSI-32?

A: You'll need Concurrent DOS for that.

Q: Can the 32032 read any segment of memory on the PC?

A: Dual porting is uni-directional. The card can't get control of the PC bus. The 8088 always retains control of the bus, an architectural limitation of the PC. But that's not the case in the

The PC is the master of the bus, if you will, and can move anything within the PC address space to anywhere in the 32032 address space. But the 32032 must ask the PC to move memory. A full system call interface on the DSI-32 handles that, so you can do full screen updates, for instance, at 256K/sec (2.5 Megabaud).

High Resolution Graphics Using The NEC 7220

By N.T. Carnevale

High resolution graphics has come into its own as smart graphics controllers have hit the scene. The 7220 does so much all by itself that designing new graphics circuits has become almost trivial and 1024 by 1024 by 4 colors almost commonplace. Hitachi has recently released the 63484 which has many times the resolution as well as a faster display time but the same ease of use. These are the chips that are leading the graphics revolution. If you're thinking of writing software drivers for a smart graphics board, stay tuned.

Sophisticated graphics capabilities are becoming increasingly common on microcomputers, and most of the credit for this can be given to graphics controller ICs. These devices perform tasks that used to require dozens of ICs — drawing characters, points, lines, and geometric figures, and generating the video signals needed to display the image on a monitor. By handling line and figure drawing, a graphics controller can free the microcomputer's CPU for other tasks.

The NEC uPD7220 Graphics Device Controller or its equivalent, the INTEL 82720 GDC, is appearing in more and more equipment with high resolution bitmapped graphics. Some of these products come with software, but there are several "OEM-style" boards that are essentially "code-it-yourself." This article presents the low level routines I use to run an S-100 graphics board with the 7220.

It should take only minor changes to make the graphics routines in this article to make them run on all the boards which contain the 7220.

Background

I set up an on-line data acquisition system in my lab about three years ago. The heart of the system was an I/O Technology A/D/A board (8 channels of 12 bit A/D and D/A conversion) mounted in a NorthStar Horizon.

This board performed both the data capture and the data display functions. The A/D conversion was fast, but the short-persistence oscilloscope I was using for a display had an annoying flicker. Also, the oscilloscope went

blank each time the system sampled data.

As soon as low cost, high resolution graphics boards appeared for the S-100 bus, I decided to get one. The board I chose used the NEC 7220.

The Chip

The 7220 has two basic functions. First, it acts as an interface between the system bus and the graphics memory (the image to be displayed). Just a few bytes from the CPU are enough to make the 7220 write data to or read data from the display memory, or draw points, lines, rectangles, circles, arcs, or graphics characters.

The 7220 is also responsible for translating the contents of display memory into a video signal, complete with sync and blanking pulses. You control the screen format and sync pulses via software. You can even partition, zoom, pan, and scroll the screen on command.

Hardware Requirements

As versatile as it is, the 7220 needs a fair number of support devices including: clock, graphics RAM with refresh, data buffers, address decoders, and drivers for the monitor. Light pen, display zoom, and DMA transfer between graphics and system memory require additional hardware.

After considering several alternatives, I decided on the Pixeltronics 696GC96K. This S-100 board uses the NEC 7220 to display up to three planes of 32K bytes each for eight-color displays, or a single 32 to 96K plane of monochrome graphics. It provides all basic support circuitry. Its lack of a DMA controller is not a serious drawback for most applications.

Programming The NEC 7220

The Pixeltronics board came with full schematics and timing diagrams, theory of operation and application notes, and an NEC 7220 manual. There was also an 8" CP/M disk with Microsoft BASIC programs to put the board through its paces. The software supported several different monitors and sizes of graphics memory. It also included routines for monochrome, col-

State University of New York Neurology Dept. Stony Brook NY 11794

or, interlaced displays, and non-interlaced displays.

Unfortunately, I don't have Microsoft BASIC. Furthermore, my data acquisition software was written in Pascal.

Although the BASIC programs were reasonably modular, it seemed easier to rewrite the low-level graphics routines in Pascal from scratch than to attempt to translate from BASIC. It turned out to be more difficult than I expected because the NEC manual was rather obscure.

Later releases of the Pixeltronics board came with a set of pseudocode listings that would have made the job much easier. As it was, I found someone who was using a different 7220-based graphics board. He gave me a listing of C functions that answered many of my questions.

The low-level Pascal routines presented in this article are based partly on those C routines and partly on examples in the NEC literature.

Choice Of Language

I chose Pascal rather than C for two major reasons. First, all of our data acquisition software is written in Pascal, and I didn't want to rewrite it just to incorporate graphics. Second, Pascal tends to be more legible than C.

A C programmer with some knowledge of Pascal should be able to translate these routines with little difficulty, and may be able to generate more efficient code by careful use of C's special features.

I used Turbo Pascal because of its convenient editor, speed of compilation, and fast integer arithmetic. I have tried to avoid features peculiar to Turbo so these programs should compile under other Pascals with little change.

Low-level Routines

Unlike C80 or Pascal MT+, Turbo Pascal produces Z80 code directly, without generating relocatable files. Therefore it is not possible to build a library of routines that can be selectively searched by a linkage editor. Instead, all routines must be in the source file, or included at compile time with the \$I directive.

I could have put all the low-level routines in a single giant file, but the COM files would have been larger than necessary. Instead, I grouped the routines into multiple "include" files, each of which contains closely related procedures. Then, by keeping track of "external" references, I was able to optimize code size by including only those source files which were necessary.

(Editor's note: Because of the length of the listings, we are not able to publish all of them. Therefore, only listings 1, 2, 3, and 18 appear here. The rest are available on the Micro Cornucopia bulletin board, 503-382-7643.)

Listing 1 contains board and monitor-specific constants. This file also includes the commands and mask bytes used to control and test the status of the 7220.

GDCTYPE.INC (Listing 2) contains TYPE declarations that simplify the coding of some procedures. Although I could have made this short file part of GDCCONST or GDCIO (Listing 3), I felt it was best to keep TYPE declarations separate as a kind of reminder.

Low Level Routines

Most of the low-level routines are straightforward, but some deserve special comment. The lowest-level functions and procedures are all in GDCIO.PAS. Users of other Pascals may find it necessary to replace Turbo Pascal's ported input/output statements —

in_datum:=port[input_port_number];
{get a byte}

port[output_port_number]:=out_datum; {send a byte}

with syntax appropriate to their compiler. The functions 'lo' and 'hi' return the bottom or top byte of a 16-bit integer. The operators AND, OR, etc., perform bitwise operations on bytes or words. If necessary, SHR (shift right) and SHL (shift left) can be replaced by DIV and multiplication.

The only serious violations of Pascal style are in the procedures "wdat" and "rdat." These procedures take advantage of the representation of an array in memory as an adjacent block of bytes, and use pointer arithmetic to facilitate transferring any number of bytes between system memory and display memory. This application of pointers is a common practice in C, which is more hardware oriented than Pascal. The unusual construction —

pointer_variable:=

PTR(ORD(pointer_variable)+1);

is a dodge to increment a pointer, circumventing Turbo Pascal's inability to handle pointer arithmetic directly. Other Pascals may require some other trick, or none at all.

The 7220 reads or writes data at the location in the display memory indicated by the cursor. The cursor address is specified by 18 bits that indicate the location of the target word in graphics memory, and a "dot address" that denotes which of the target word's 16 bits is to be tested or modified.

Procedure "curd" returns the cursor position.

Procedure "initialize" sets up monitor-specific parameters such as the timing of sync pulses, interlace/non-interlaced, lines per frame, and when display memory can be accessed. I set the DRAWACTIVE bit so display memory can be accessed at any time (I prefer to see the monitor flicker so I know something is happening.)

You can calculate the monitor related parameters from specifications of the monitor and algorithms from the 7220's manual. Because the Amdek 310A manual didn't provide the relevant specifications, I had to work these out by trial and error.

SETMON.PAS (Listing 18) makes sync mods easier for those of you who also have to use the trial and error method.

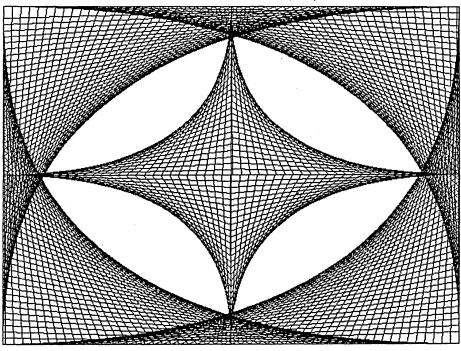
Other parameters set by this procedure include the starting address of display memory, whether or not to show the cursor, and what zoom factors to use for graphics display or write operations. This procedure ends by telling the 7220 to use a solid pattern for drawing lines, and to perform logical ORs when writing to display memory (SET mode).

Demonstration Programs

The first program I ran to test the Pixeltronics board was the simple point plotter POINTEST (Listing 17 on bulletin board). This reassured me that data was being written to display memory, but the sync parameters were incorrect so the display was scrambled.

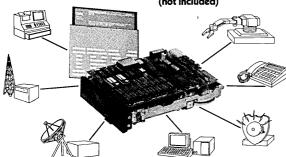
(continued on page 76)

Figure 1 - Computer Generated Graphics (see reference on page 76)



Little Board™/186....\$495 High Performance, Low Cost PC-DOS Engine





- Three times the COMPUTING POWER of a PC
- Data and File Compatible with IBM PC. runs "MS-DOS generic" programs
- 8 MHz 80186 CPU, DMA, Counter/Timers, 128/512K RAM, zero wait states, 16-128K EPROM
- Mini/Micro Floppy Controller (1-4 Drives, Single/Double Density, 1-2 sided, 40/80 track)
- 2 RS232C Serial Ports (50 -38,400 baud), 1 Centronics Printer Port
- Only 5.75 x 7.75 inches, mounts directly to a 5-1/4" disk drive
- Power Requirement: +5VDC at 1.25A; +12VDC at .05A; On board -12V converter

- Software Included:
- PC-DOS compatible ROM-BIOS boots DOS 2x and 3x
- Hard Disk support

OPTIONS:

- Expansion board with:
- 198 or 519K additional RAM
- 2 Sync/Async RS232/422 serial ports
- Battery backed Real Time Clock
- 8087 Math Co-Processor
- Buffered I/O Bus
- STD Bus Adapter

Software Included:

DOS 2.x and 3.x

Hard Disk Support

encrypt/decrypt

expansion bus

Expandable:

- Utilities source code
- TurboDOS / Networking

BOOKSHELFTM

Series 200

Fast, compact, high quality, versatile PC-DOS system



Priced from \$1295.00

10MB System Only \$1945.00

PC-DOS Compatible ROM-BIOS boots

• T/Maker III - Word processing,

Floppy expansion to four drives

• Hard disk and tape expansion

SCSI/PLUS™ multi-master I/O

spelling checker, and data

spreadsheet, relational database,

- Data and File compatible with IBM PC-DOS 2.x and 3.x
- Runs "MS-DOS generic" programs (Dbase II, Multiplan, Wordstar, Supercalc 2, Turbo Pascal, Fortran 77, Microsoft C, Lattice C, IBM Macro Assembler, Intel compilers & tools, GW Basic, etc)
- Works with any RS232C ASCII terminal (not included)
- Compact 7.3 x 6.5 x 10.5 inches. 12.5 pounds, all metal construction
- Based on Little Board/186
 - 512K RAM, no wait states Two RS232 serial ports
 - One Centronics printer port
- One or two 360 Kb floppy drives
- 10MB internal hard disk drive option
 - DISTRIBUTORS

ARGENTINA: FACTORIAL, S.A., (1) 41-0018, MICROCOMPLITERS, (613) 500-0628
TLX 22408 BELGIUM: CENTRE BRAZIL: CNC-DATA LEADER LTDA., ELECTRONIQUE LEMPEREUR, (041) 23-4541, TLX 42621 CANADA: DYNACOMP COMPUTER SYSTEMS LTD., (604) 872-7737 ENGLAND: QUANT SYSTEMS, (01) 253-8423, TLX 946240 REF:19003131 FRANCE: EGAL+, (1) 502-1800, TLX 620893
SPAIN: XENIOS INFORMATICA, 593-0822, TLX 50364 AUSTRALIA: ASP

(41) 262-2262, TLX 041-6364 **DENMARK:** DANBIT, (03) 66-20-20, TLX 43558 FINLAND: SYMMETRIC OY, (0) 585-322, TLX 121394 ISRAEL: ALPHA TERMINALS, LTD., (3) 49-16-95, TLX 341667 SWEDEN AB AKTA, (08) 54-20-20, TLX 13702 USA: CONTACT AMPRO COMPUTERS INC TEL: (415) 962-0230 TELEX: 4940302

IBM®, IBM Corp.; 80186®, Intel, Corp.; TurboDOS®, Software 2000, Inc., Dbase II®, Ashton-Tate; Wordstar®, Micropro, Inc.; Supercalc 2®, Sorcim, Inc.; Turbo Pascal® Borland, Intl., Inc.: Microsoft C®, GW B Multiplan®, Microsoft, Inc.; Lattice C®,



board- and monitor-specific definitions { i/o port assignments } CMD=\$11; PARAM=\$10; FIFO=\$10; GDCRD=#11; (norizontal sync width)
{ vertical sync width)
{ horizontal front porch width)
{ horiz back porch)
{ vert front porch }
{ vert back porch } MONVS=6: MONHFP=3; MONHBP=6; MONVFP=5; MONVBP=12; { line type definitions } SOLID=#FFFF; DOTTED=#9999; DASHED=#C3C3; MIXED=#E187 commands, masks and bit definitions for the NEC 7220 FIFOFULL=#02; FIFOMPTY=#04; DRAWING=#08 DMAEXEC=#10; VERTSYNC=#20; HORIZBLANK=#40; LIGHTPEN=#80; (does not apply to Pixeltronics board) command bytes) reset to idle state }
lsb has master/slave definition }
specify cursor & character row heights }
end idle mode & unblank display }
specify zoom factors }
set cursor position }
define start address & display area lengths }
specify pitch }
write data bytes into display memory }
set anak register. RESETC=0; VSYNCC=#6E; CCHARC=#4B; STARTC=#6B; Z00MC=#46# CURSC=#49; PRAMC=#70; PITCHC=#47; WDATC=#20; { write data bytes into display memory } { set mask register } { specify parameters for drawing controller } { draw figure } { draw graphics character } { read data bytes } { read cursor position } { read light pen address } { DMA read & write operations } { DMA not implemented on Pixeltronics board } HASKC=#4A; FIGSC=#4C FIGDC=#6C; GCHRDC=#68; RDATC=#AO; CURDC=#EO; LPRDC=\$CO; DMARC=\$A4; DMAWC=\$24; reset mode definitions }
GRAFMOD=\$02;
CHARMOD=\$20;
HIXMOD=0;
ILACE=\$09; { interl (interlaced) (interlaced repeat field for character displays) ILRPT=#08: NILACE=O DYNAMIC=504;
DRAWACTIVE=0; { draw during display time & retrace blanking }
DRAWRETRACE=510; { draw only during retrace blanking } (wdat command modification definitions) REPLACE=0; COMPLEMENT=1; (figs command parameter bits) CHARACTER=0; { line or vector } { graphics charact LINE=#08: GRAFCHAR=\$10; { graphics character } { arc/circle } ARC=\$20; RECTANGLE=\$40; SLANTED=\$90; { slanted graphics character } Listing 2 - GDCTYPE.INC { GDCTYPE.INC--type definitions used for NEC 7220 routines } byteptr=^byte; bytearrayarray [0..15] of byte; (used in procedure pram) intarray=array [0..5] of integer; (used in procedure figs) extadr=array [0..2] of byte; (used for first arg to curd and lprd) (end of GDCTYPE.INC)

Listing 1 - GDCCONST.INC

{ GDCCONST.INC--file of various constants for NEC7220 chip on Pixeltronics board }

```
Listing 3 - GDCIO.PAS
                  GDCIO.PAS contains the most elementary commands needed to run the NEC 7220 on the Pixeltronics board. Contains the following routines:
         Contains the following routines:

PROCEDURE fifordy; { waits until 7220's fifo is not full }

PROCEDURE fiforespty; ( waits until fifo is empty )

PROCEDURE outcad(con:byte); (sends a byte to the 7220's

command port }

PROCEDURE outpar(par:byte); (sends a byte to 7220's data port )

PROCEDURE greset(rande,aw,hs,vs,hfp,hbp,vfp;byte);

aliniteger; vbp;byte); ( resets 7220.

All parameters are passed as arguments )

PROCEDURE vsync(vmode:byte); ( sets up master or slave mode )

PROCEDURE tochar(ir,dc,ctop,sc,br,cbot:byte);

( sets up cursor & character characteristics )

PROCEDURE zoom(gchr,disp;byte);

( zoom factors for graphics characters & display )

PROCEDURE curs(ead,plane,dad:integer); ( specifies cursor position )

PROCEDURE pram(sa,n:byte; list:bytearray); ( loads parameter RAM )

PROCEDURE wdat(mode,typ;byte; n:integer; list:byteptr);

( writes data into display memory)

PROCEDURE sendpar(l:integer);

( used by figs to send integer parameters )

PROCEDURE figs(ftype:byte; dilst:intarray);

( specifies drawing parameters )


Not included: dmar, dmaw (use DHA feature which is
 not implemented on the Pixeltronics board)

**)
            PROCEDURE fifordy; ( waits until 7220's fifo is not full )
            VAR status:byte;
           REPEAT status:=port(FIFO) UNTIL (status AND FIFOFULL)=0;
END;
           PROCEDURE fifoempty; { waits until fifo is empty } VAR status:byte; BEGIN
                 REPEAT status:=port(FIFO) UNTIL (status AND FIFOMPTY)<>0;
            PROCEDURE outcmd(com:byte); { sends a byte to command port }
                                                          ( wait for fifo )
                flfordy;
           port(CHD):=com;
END;
            PROCEDURE outpar(par:byte); ( sends a byte to data port )
           BEGIN
fifordy:
                 port(PARAM):=par;
            END:
          All parameters are passed as arguments )
               EGIN

outcad(RESETC); (sends reset command)
outpar(rmode AND $3f); (active word);
outpar((hs AND $1f) OR ((vs AND 7) SHL 5) );
outpar((fix AND 1) OR ((vs AND 7) SHL 5) );
outpar(($fc AND (hfp SHL 2) OR (3 AND (vs SHL 3)) );
outpar(hbp AND $3f); (vs hi bits a h front porch)
outpar(hpp AND $3f); (vs hi bits a h front porch);
outpar(vfp AND $3f); (vs hi bits a h front porch);
outpar((3 AND hi(al)) (1 bits a h front porch);
outpar((3 AND hi(al)) (1 bits a h front porch);
outpar((3 AND hi(al)) (1 bits a h front porch);
outpar((3 AND hi(al)) (2 bits bits a h front porch);
(b) h bits a h front porch);
(c) h back porch)
ND;
            BEGIN
            PROCEDURE vsync(vmode:byte); { sets up master or slave mode }
           outcmd(VSYNCC OR (vmode AND #01));
END;
                 sets up cursor & character characteristics }
           { sets up cursor & character characteristics }
PROCEDURE cchar(Ir,dc,ctop,sc,br,chottbyte);
{ lr lines/character row (1 if graphics row)
  dc dc=1 -> display cursor
  ctop cursor top line # in row
  sc sc=1 -> steady cursor, 0 -> blinking
  br blink rate and attributes
  cbot cursor bottom line # in row
           BEGIN
                 outemd(CCHARC);
                outcad(CCHARC);
outpar(CIT AMD %if) OR ($80 AMD (dc SHL 7)));
( lines/row & displ curs }
outpar((ctop AMD %if) OR ($20 AMD (sc SHL 5))
OR ($60 AMD (br SHL 6)));
( cursor top, steady cursor, low bits of blink rate }
outpar((7 AMD (br SHR 2)) OR ($68 AMD (cbot SHL 3)));
( upper bits of blink rate, cursor bottom }
           EMD:
           PROCEDURE start; { exits the idle mode (opposite of greset) }
          outcad(STARTC);
END;
                                                                                                                                                     (continued next page)
```

Little Board™....\$249

The World's Least Expensive CP/M Engine



- 4 MHz Z80A CPU, 64K RAM, Z80A CTC, 4-32K EPROM
- Mini/Micro Floppy Controller (1-4 Drives, Single/Double Density, 1-2 sided 40/80 track)
- 2 RS232C Serial Ports (75-9600 baud & 75-38, 400 baud), 1 Centronics Printer Port
- Power Requirement: +5VDC at .75A;
 +12VDC at .05A / On board -12V
 converter
- Only 5.75 x 7.75 inches, mounts directly to a 5-1/4" disk drive
- Comprehensive Software Included:
 Enhanced CP/M 2.2 operating

- system with ZCPR3
- Read/write/format dozens of floppy formats (IBM PC-DOS, KAYPRO, OSBORNE, MORROW...)
- Menu-based system customization
 Operator-friendly MENU shell
- OPTIONS:
- Source Code
- TurboDOS
- 7RDOS
- Hard disk expansion to 60 megabytes
- SCSI/PLUS^{1*} multi-master I/O expansion bus
- Local Area Network
- STD Bus Adapter

BOOKSHELFTM

Series 100

Fast, Compact, High Quality, Easy-to-use CP/M System



Priced from \$895.00 10MB System Only \$1645.00

- Ready-to-use professional CP/M computer system
- Works with any RS232C ASCII terminal (not included)
- Network available
- Compact 7.3 x 6.5 x 10.5 inches, 12.5 pounds, all-metal construction
- Powerful and Versatile:
- Based on Little Board single-board computer
- One or two 400 or 800 KB floppy drives
- 10-MB internal hard disk drive option

- Comprehensive Software Included:
 Sof
- Enhanced CP/M operating system with ZCPR3
- Word processing, spreadsheet, relational database, spelling checker, and data encrypt/ decrypt (T/MAKER IIII*)
- Operator-friendly shells; Menu, Friendly™
- Read/write and format dozens of floppy formats (IBM PC-DOS, KAYPRO, OSBORNE, MORROW...)
- Menu-based system customization

DISTRIBUTORS

ARGENTINA: FACTORIAL, S.A., (1) 41-0018, TLX 22408 BELGIUM: CENTRE ELECTRONIQUE LEMPEREUR, (041) 23-4541, TLX 42621 CANADA: DYNACOMP COMPUTER SYSTEMS LTD., (604) 872-7737 ENGLAND: QUANT SYSTEMS, (01) 253-8423, TLX 946240 REF:19003131 FRANCE: EGAL+, (1) 502-1800, TLX 620893 SPAIN: XENIOS INFORMATICA, 593-0822, TLX 50364 AUSTRALIA: ASP


MICROCOMPUTERS, (613) 500-0628
BRAZIL: CNC-DATA LEADER LIDA,
(41) 262-262, TLX 041-0364 DENMARK:
DANBIT, (03) 66-20-20, TLX 43558
FINLAND: SYMMETRIC OY, (0) 585-322,
TLX 121394 ISRAEL: ALPHA TERMINALS,
LID., (3) 49-16-95, TLX 341667 SWEDEN:
AB AKTA, (08) 54-20-20, TLX 13702 USA:
CONTACT AMPRO COMPUTERS INC.,
TEL: (415) 962-0230 TELEX: 4940302



IBM**, IBM Corp.; Z80A**, Zilog, Inc.; CP/M**, Digital Research; ZCPR3'* & ZRDOS'*, Echelon, Inc.; Turbo DOS**, Software 2000, Inc.; T/MAKER III'*, T/Maker Co.

67 East Evelyn Ave. • Mountain View, CA 94041 • (415) 962-0230 • TELEX 4940302 ∓

TOTAL CONTROL with LMI FORTH™



For Programming Professionals: an expanding family of

compatible, high-performance, Forth-83 Standard compilers for microcomputers

For Development:

Interactive Forth-83 Interpreter/Compilers

- 16-bit and 32-bit implementations
- Full screen editor and assembler
- Uses standard operating system files
- 400 page manual written in plain English
- Options include software floating point, arithmetic coprocessor support, symbolic debugger, native code compilers, and graphics support

For Applications: Forth-83 Metacompiler

- Unique table-driven multi-pass Forth compiler
- · Compiles compact ROMable or disk-based applications
- Excellent error handling
- Produces headerless code, compiles from intermediate states, and performs conditional compilation
- Cross-compiles to 8080, Z-80, 8086, 68000, and 6502
- No license fee or royalty for compiled applications

Support Services for registered users:

- Technical Assistance Hotline
- Periodic newsletters and low-cost updates
- Bulletin Board System

Call or write for detailed product information and prices. Consulting and Educational Services available by special arrangement.



Overseas Distributors.

Germany: Forth-Systeme Angelika Flesch, D-7820 Titisee-Neustadt UK: System Science Ltd., London EC1A 9JX France: Micro-Sigma S.A.R.L., 75008 Paris Japan: Southern Pacific Ltd., Yokohama 220 Australia: Wave-onic Associates. 6107 Wilson. W.A.

HIGH RESOLUTION GRAPHICS

(Listing 3 continued from page 73)

XEROX 820-1

FOR 5" DRIVE SYSTEMS:

I. SUPER BIOS

Allows the use of 80 TRACK DS drives.

Aprox. 350K storage on 80 TDS. Compatable with original 40 Tdisks. Supports 80 TDS,

80 TSS, 40 TDS, 40 TSS - NO HARDWARE MODS. Includes source, format, sysgen, single drive copy, parallel and serial printer support - \$34.95

2.MRS/OS DISK OPERATING SYSTEM

Completely CPM compatible disk operating system. with SUPER BIOS installed. We ship bootable disks in 40T and 80T formats. Includes utilities and users manual. If you cant find 5" CPM foryour 820-I then this is the answer. - \$59.95

3. COMPOSITE VIDEO ADAPTER

Plugs directly into Xerox video output port and provides composite video signal for monitors through an RCA jack. Requires minor soldering on the 820. - \$17.95

CPM is a trademark of DIGITAL RESEARCH, MRS/OS of OCCO, INC.

VISA

EUGENE M. TONER P.O.BOX 69 FOUNTAINVILLE, PA 18923 215-249-0240

MASTER CARD

```
type of data xfer--
$00--word, low byte then hi
$08--invalid
$10--low byte only
$18--hi byte only
number of bytes (2*num words) to be sent
pointer to string of n bytes to be sent
                                                                                                                                                                                                          typ
                                                                                                                                                                                                               colm
write(prompt);
REPEAT readin(num) UNTIL (num)-min) AND (num<-max);
       Jurds) to be string of n bytes to be string of cade AND $03)); ( send cade AND $03));
                                                                                                                                                                                                                 intprapt:=num;
                  n
list
     BEGIN
                                                                                                                                                                                                           PROCEDURE chngparms; BEGIN
                                                                                                                                                                                                               END;
        ROCEDURE mask(maskv:integer); { loads mask register }
                                                                                                                                                                                                               CASE ans OF

O: writeln('No change');

1: hsnc:=intprapt('h sync: ',1,100);

2: hfrp:=intprapt('h front porch: ',1,100);

3: hbkp:=intprapt('v front porch: ',1,100);

4: vanc:=intprapt('v sync: ',1,100);

5: vfrp:=intprapt('v front porch: ',1,100);

6: vbkp:=intprapt('v back porch: ',1,100);

ELSE writeln('??');

END:
          outcad(MASKC);
         outpar(lo(maskv)); { mask's low byte }
outpar(hi(maskv)); { mask's hi byte }
     ( used by figs to send integer parameters ) PROCEDURE sendpar(i:integer);
         outpar(lo(i)); ( low byte of parameter )
outpar(#3f AND hi(i)); ( hi byte of parameter )
                                                                                                                                                                                                                END:
                                                                                                                                                                                                           END:
                                                                                                                                                                                                           PROCEDURE init;
                                                                                                                                                                                                                rmode, aw, hs, vs, hfp, hbp, vfp, vbp: byte;
                                                                                                                                                                                                                al:integer;
buf:bytearray;
sad,len,wd:integer;
lr,dc,ctop,sc,br,cbot:byte;
     { specifies drawing parameters
PROCEDURE figs(ftype:byte; dlist:intarray); }
{ ftype CHARACTER=byte or individual dot
LINE=line
GRAFCHAR=graphics byte & area fill
ARC=arc & circle
RECTANGLE=rectangle
                                                                                                                                                                                                                 zfw,zfd:byte;
                                                                                                                                                                                                                 rmode:=(GRAFMOD OR NILACE) OR (DRAWACTIVE OR DYNAHIC);
aw:=WPL-2;
                                       SLANTED-slanted graphics byte
points to an array of integer parameters:
element name function
                                                                                                                                                                                                                hs:=hsnc-1;
                  dlist
                                                                                                                                                                                                                  vs:=vsnc;
                                                                                                                                                                                                                hfp:=hfrp-1;
hbp:=hbkp-1;
vfp:=vfrp;
al:=MONVRES;
                                        dlist[0]
                                                                             dir
                                                                                                   drawing direction (0-7):
                                                                                                                          5 4 3
6 X 2
7 0 1
                                                                                                                                                                                                                vbp:=vbkp;
greset(rmode,aw,hs,vs,hfp,hbp,vfp,al,vbp);
                                       dlist[1]
dlist[2]
dlist[3]
dlist[4]
                                                                                                  drawing count param
needed by all except char mode
                                                                             dc
d
d2
d1
                                                                                                                                                                                                                 { set video sync mode } vsync(VSMASTER);
                                                                                                  needed by line, arc, rectangle needed by arc, rectangle
                                                                                                                                                                                                                { set pitch }
ptch:=WPL;
pitch(ptch);
          outcad(FIGSC);
         ( type & direction ) ( dc )
                                                                                                                                                                                                                END;
                                                                                                                                                                                                                  pram(0.4.buf);
      (end of GDCIO.PAS)
                                                                                                                                                                                                                { set cursor characteristics } lr:=0; { in graphics mode, # lines/row:=0 } dc:=0; { don't display cursor } ctop:=0; { these params don't matter if cursor isn't shown } sc:=0; br:=0; cbot:=0;
Listing 18 - SETMON.PAS
                                                                                                                                                                                                                 cchar(lr,dc,ctop,sc,br,cbot);
     PROGRAM setmon: { used to adjust monitor-specific parameters } { N.T.Carnevale 5/18/84 }
                                                                                                                                                                                                                 ( set zoom factors )
zfw:=0; ( for writing )
zfd:=0; ( and for display )
zoom(zfw,zfd);
     (*I GDCCONST.INC)
(*I GDCTYPE.INC)
                                                                                                                                                                                                           start;
drawmode(SSET); ( select RHW operation )
setpattern(SOLID); ( for solid line )
END;
     TYPE strng80=string(80); {used for prompts}
          i:integer;
          hanc, hfrp, hbkp, vanc, vfrp, vbkp:byte; ans:integer;
                                                                                                                                                                                                           PROCEDURE drawframe;
                                                                                                                                                                                                          (#I GDCIO.PAS)
      (#I LGCHRD.PAS)
      (*I LGCHRU.PAS)
(*I LSETCURS.PAS)
(*I LMODNPAT.PAS)
(*I LCLRPLAN.PAS)
(*I LDRAWLIN.PAS)
                                                                                                                                                                                                           BEGIN
                                                                                                                                                                                                                setparams;
ans:=0;
REPEAT
                                                                                                                                                                                                                     init; (a copy of initialize,
modified to allow parameter changes)
cirplane(0);
      PROCEDURE setparams;
                                     { values determined empirically }
      BEGIN
hsnc:=4;
          hfrp:=3;
hbkp:=6;
vsnc:=6;
vfrp:=5;
                                                                                                                                                                                                                drawframe;
REPEAT chngparms UNTIL ans(=0;
UNTIL ans(0;
                                                                                                                                                                                                           END. (setmon)
     END:
                                                                                                                                                                                                           ( end of SETMON.PAS )
```

(continued from page 71)

Obviously, the next program I ran was SETMON (Listing 18) which I used to set the sync parameters.

It draws a line around the edge of the display. I first adjusted the width of the sync pulses until the image stopped rolling and I was no longer getting bizarre folds. Next I changed the front and back porch settings (the amount of sweep time before the first pixel is displayed and after the last pixel is displayed) to center the display.

The program GRID draws a square grid on the monitor, which is handy for adjusting horizontal and vertical width and linearity controls. SHEAF tests the "drawline" procedure by generating a series of outline hyperbolas (Figure 1). CIRCTEST and RECTEST illustrate the speed of the 7220 in drawing specific geometric figures. The ability to combine figures and

The ability to combine figures and characters into a single display is a very useful feature of the 7220.

CHRTST.PAS and the accompanying FONT1.ASM show how I generated text characters using bit-mapped graphics.

In these programs, each character is a a matrix 8 pixels wide by 8 pixels high (8 bytes). Each byte corresponds to one horizontal row, byte 1 at the top, byte 8 along the bottom. Drawing direction is left to right, so the low order bit of each byte is on the left edge of the matrix. The character set in FONT1 is a "medium fancy" font with serifs, shown in Figure 2.

FONT1.ASM is just a convenient way of holding the HEX codes that represent the bitmapped characters. The ninth byte in each row of FONT1.ASM is the width of the character (used for proportional spacing).

I used ASM and LOAD to produce FONT1.COM and then I renamed it FONT1.DAT. CHRTST reads FONT1.DAT as a file of records consisting of the bit patterns plus the corresponding character widths.

Making FONT1 Turbo Digestible

The conditional portion at the start of FONT1.ASM generates two integers that denote the number of records (characters) and the length of each record (8 bytes for the pattern + 1 byte for character width), which Turbo Pascal expects to find at the beginning of every typed file. Other Pascals may not require or may even be confounded by such information.

Size & Position

CHRTST writes the character set to display memory with a user-specifiable zoom factor, so that the characters can be enlarged, making the position of each pixel more apparent. Descenders are handled by repositioning the cursor downward by an amount appropriate for each character before starting to draw.

Sending The Graphics To The Printer

SCRNDUMP shows how data can be read from display memory and trans-

ferred to another graphics device (in this case a dot matrix printer) to produce a hard copy. This program prints a 7-dot high swath with per each pass of the head. I used it to generate the printouts of the character set in Figure 2 and the display from SHEAF (Figure 1).

The Panasonic KX-P1091 which I used is similar to the Epson dot matrix printers, but you may need to change SCRNDUMP if yours is different. (The printer related code is near the top of the program.) Procedure printit will also need to be changed if your printer addresses the needles differently than mine (usually it's a matter of whether the top or bottom needle is bit 0).

SAVSCRN generates a data file that holds the contents of one 32K page of display memory. FILSCRN reads these files from disk into the display.

I haven't tried to do any data compression, but preliminary tests with SQ and USQ indicate that a 32K screen can be reduced to 4K or less. I recommend that someone add Huffman encoding and decoding to the SAVSCRN and FILSCRN programs (and send them in).

How It All Turned Out

I have added these graphics routines to my data acquisition and analysis programs and the results have been excellent. I've added special functions to: set up markers along the time axis to mark the start and end times for measuring peaks or averages; superimpose multiple waveforms so that latency and amplitude differences are obvious; and print out selected waveforms.

I use keyboard control for cursor positioning, but it would not be difficult to adapt these programs to use some other input device such as a trackball, joystick, or graphics tablet.

Color

The three planes of the Pixeltronics board can be used to generate eight colors, counting black and white. Planes 0, 1, and 2 correspond to red, green, and blue, respectively, so drawing a dot at the same address in all three planes produces a white point

Figure 2 - Printing Done With FONT1, a medium fancy font

!"#\$%&'()*+,-./01234 56789:;<=>?@ABCDEFG HIJKLMNOPQRSTUVWX YZ[\]^_`abcdefghijkl mnopgrstuvwxyz{!}~

!"#\$%&'()*+,-./0123456789:;<=>?@ABCDEFGHIJKLMNOPQRSTUVWXYZ[\]^ `abcdefghijklmnopqrstuvwxyz{}}~ on the monitor. Drawing to planes 0 and 1 results in a yellow dot.

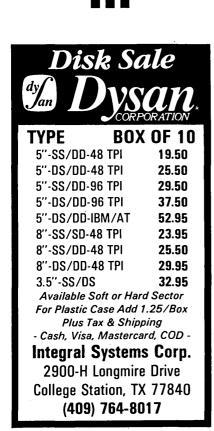
Drawing in colors other than the primaries requires drawing the figure repeatedly in several planes. Therefore, the cursor must be placed at the same starting position in each plane. If starting position is not an explicit argument to your drawing procedures, it must be a global variable.

Finally

The Pixeltronics board has worked without a hitch for more than two years. Because of its excellent performance, I ordered the expansion set that brings it up to full 96K monochrome or 3x32K color capacity. Now that the ICs have arrived, I have a difficult choice to make — leave the board in monochrome configuration, or buy a color monitor. I've never seen a nerve cell produce eight-colored waveforms, at least not yet.

Reference

1. NEC manual for uPD7220/GDC, 1982.





BD Software, Inc., maker of the original CP/M-80 C Language Development System, knows

Time is precious

So the compilation, linkage and execution speeds of BDS C are the fastest available, even (especially!) on floppy-based systems. Just ask any user! With 15,000 + packages sold since 1979, there are *lots* of users . . .

New! Ed Ream's RED text editor has been integrated into the package, making BDS C a truly complete, self-contained C development system.

Powerful original features: CDB symbolic source-level debugger, fully customizable library and run-time package (for convenient ROM-ing of code), XMODEM-compatible telecommunications package, and other sample applications.


National C User's Group provides direct access to the wealth of public-domain software written in BDS C, including text editors and formatters, BBS's, assemblers, C compliers, games and much more.

Complete package price: \$150. All soft-sectored disk formats, plus Apple CP/M, available off-the-shelf. Shipping: free, by UPS, within USA for *prepaid* orders. Canada: \$5. Other: \$25. VISA, MC, COD, rush orders accepted.

]:DSoftware, Inc.

BD Software, Inc. P O Box 2368 Cambridge MA 02238 617 • 576 • 3828





EXTRA . . . EXTRA . . . EXTRA . . . EXTRA . . .

FACTORY SLASHED PRICES

Everyone has heard it already, BIG BLUE is still there; just cheaper! Due to the competitiveness of the current computer industry and Japanese influence, GEMINI has found it necessary to rethink its buying and marketing strategies. Now with new purchasing agreements in hand and added buying power GEMINI is proud to announce the ZORBA at a New Lower than Low Price. The heat is on for MS DOS! CP/M is still alive, and now more affordable!

THE PUBLICS LEARNING WHY THE ZORBA IS STILL AND ALWAYS HAS BEEN THE EXPERTS CHOICE.

FEATURES:

- 9" GREEN OR AMBER CRT
- 19 INDEPENDENT, 55 PROGRAM-ABLE FUNCTION KEYS
- TWO 400K DSDD DRIVES
- 64K BYTES 150 NS RAM
- C BASIC COMPILER
- IEEE 488 BUS MASTER PORT
- 24.6 LBS
- . CPM 2.2 OPERATING SYSTEM
- M80 (L80, LIB80, CREF80)
- SOURCE CODE OF THE BIOS PLUS UTILITIES
- DATA COMMUNICATIONS SETUP PACKAGE
- SERIAL & PARALLEL PRINTER PORT
- DATA COMMUNICATION PORT

699.00


with two 400k or 800k Drives

General Specifications

ZORBA is the lowest cost full featured portable computer. This light weight computer is ruggedly packaged in a convenient carrying case. The case surrounds a strong inner chassis which further protects the Z80A based computer with its the daily sided double density disk two double sided double density disk 400K drives, large easy to read 9" display screen and well designed detachable keyboard.

ZORBA uses CP/M, the industry standard operating system, which means that a wide range of existing software is readily available to the user.

The ZORBA users manual covers operation of the unit, all suppllied software and all interface and internal information. A asystem diskette is supplied with all system files and utilities. A second diskette contains the sources for all ZOR-BA software including BIOS, SETUP, FORMAT, and PATCH.



OPTIONS:

- 16 BIT 256K RAM UPGRADE (8088 CPU) \$600.00
- 800K DSQD 96TPI DRIVES
- COMPOSITE VIDEO OUTPUT \$100.00
- SOFT VINYL CASE \$25.00
- TUTOR KIT; \$15.00 (CPM, WORDSTAR, CALCSTAR)
- SCHEMATIC SET \$10.00



BUNDLED WITH WORDSTAR, MAILMERGE, SPELLSTAR, DATA STAR, REPORTSTAR, CALCSTAR

Keyboard

Keyboard communicates serially with CPU Detachable with 2 foot coiled cord 95 keys in standard QWERTY format 13 Key Numeric pad Independent Caps Lock and Shift Lock 55 Software programmable function keys

All keys auto-repeat after 1 second delay All Standard cursor and terminal control keys

Disk System

Controller: Drives:

WD1793 5.25 Double Sided, Double Density, 400K 48 TPI

Built-in disk interchange formats: Xerox 820 (SD, DD), Kaycomp (DD), DEC VT-180 (SD), Osborne (SD) and IBM-PC (eg. CPM/86) and Televideo 802 (Read/Write and Format compatibility)

Specifications General Mechanical and Electrical

Width Height Depth

-17.5 inches (44.45 cm) - 9.0 inches (22.86 cm) -16.0 inches (40.64 cm) -24.6 pounds (11.1 Kg) -80-130 VAC or 190-245 VAC 50/60 Hz

Weight

170 watts max

Display Display Tube: 9" diagonal, Green or Amber High resolution display circuitry 60 Hz refresh rate

Display Format:

25 lines x 80 columns 5x7 Character Font with full descenders

128 ASCII Characters 8x9 32 Characters Graphic Font 2K Memory Mapped Display Buffer

The state of the s



Manufactured By:

<u>electronics</u> ing.

130 Baywood Avenue, Longwood, Florida 32750 305-830-8886 800-327-7182

\$1399.00

with 400K/800K & 10 MB Drive

CPU Board

Z80A CPU running at 4 Mhz with

Z80A CPU running at 4 Mhz with no wait states 64K bytes of 150 ns RAM (58K after CP/M loaded) 16K bytes of EPROM (2732) can be switched in and out by softwai 12K available for user EPROMS 8275 CRT controller, DMA driven 1793 Floppy disk controller, SMC data separator Bipolar proms configure 10 addresses

Bipolar proms configure 10 addresses Fully structured interrupts prioritized by bipolar proms

Interfaces

- Full asynchronous RS232 port with modem control. Baud rates and data
- translation and protocol programmable Full asynchronous full duplex RS232 port with hardware handshake (for printers). Baud rates and protocol programmable. (Serial Printer Port)
- One 8 Bit parallel port with independent strobe and ready lines. Supports Centronics interface with an available
- adaptor cable.
 IEEE 488 Bus Master Port (ie: General Purpose Instrumentation Bus) not Soft-ware Supported.
- 21 Standard Software Programmable Baud Rates: 45.5 to 19,200 BPS

By David Thompson

This column has been a sort of "Travels with Charlie" as I've written about my experiences starting Micro C. This time it's a "Conversation with Lewis." Please forgive the rambling, as we touch on several subjects more than once, but it's the way the morning went and I think you'll enjoy it.

Lewis Sternberg is a senior in electrical engineering at Oregon State University, but he spent the summer writing a fancy genealogy program in Turbo Pascal. (It charts the ancestral theory of relativity.) He called and asked if he could come to Bend and find out how to sell his program. Smelling a potential "On Your Own" column, I said, "Sure."

He did a lot of things correctly. First, he asked for help. Second, he made up a list of questions ahead of time and sent me a copy. Third, he laid out exactly what he was doing and why. I didn't have to waste my time or his playing 20 Questions.

The following is a lightly edited version of the discussion. (I only edited me enough to make me sound good.)

NOTE: In the first part of this article, Lewis' comments and questions appear in boldface. Later in the article, they are in quotes.

First, what is your audience?

Mostly people who have their computers sitting in their closets.

It's going to be fun to reach them. In fact, the first thing I consider when I'm looking at a new product idea is whether I can reach the audience at a reasonable cost (I don't know of a magazine targeted at closet computerists). Then I look at the competition (can I do better for less?). Finally, I look at demand.

If I can reach the audience, beat the competition, and I see a strong demand (those currently in that market are doing well), then I'll look at development costs (a new system? a new employee? no sleep for three months?) and development time (will the market still be there when I'm finished?).

If it still looks good, I'll add up the costs of manufacturing, advertising,

development, documentation, support, and shipping and handling. The rule of thumb is that you at least triple this total (we've been running under this, but I don't recommend it). Many large (and sometimes profitable) companies will not manufacture a product if they can't charge at least 5 times their manufacturing cost, and they prefer to work in the 8 to 10 times range.

You calculate the advertising cost by dividing the total advertising budget by the number of units you expect to sell (your guess on this one). Obviously, if your product sells very well or is very expensive (or both), then advertising may only be 1/10 to 1/3 of the total cost. On the other hand, it's not unusual for advertising cost per item to be 10 times the retail price!

How do I find out how much advertising costs?

It's easy. Call or write to the publications that look like good prospects and ask for rate cards. Rates are generally determined by the circulation (paid subscribers + newsstand sales + free copies), competition, and the desirability of the audience.

A general, low-income, low-tech audience will be the cheapest to reach (per person). A specific, high-income, high-tech audience, in a small-circulation magazine will be the most expensive to reach (per person). Paid subscribers are the most desirable, newsstand sales are second best, and free distribution (often called controlled circulation) is definitely at the bottom. A lot of free issues see the world from the inside of a round file. If the publication doesn't break down circulation by type, call them and find out.

Media kits are a good way to get a lot of information about a publication, but don't ask for any you don't really need, as they are very expensive to produce and mail.

The rate card will tell you whether or not advertising in that publication is even vaguely feasible. If the rates look good, then ask for the kit. Advertising rates run from about \$560 per full page in Micro C to almost \$10,000 per full page in Byte. You have to have the ad designed, typeset, and laid out, so figure those costs, too. (Freelance

graphic designers or typesetting companies are a lot cheaper than advertising agencies.)

What's a good response?

Boy, that's a good question. I guess you could say that a good response is one that makes money. Lots of things affect the response — price of the item, customer need, quality of the ad, size of the ad, location of the ad in magazine (important in catalogs like Byte or Computer Shopper), and the publication itself.

But to give you some round figures, you're very fortunate to get between 1/4 percent and 2 percent of your target audience per insertion (that may be only a small part of the whole readership), with the third ad (in a row) drawing about twice as well as the first. Most advertisers don't test a magazine with fewer than three insertions. Usually, skipping an issue sets you back almost to square one in terms of response.

How do I know if an ad is working?

Assuming you have ads in more than one publication, mark each coupon (use coupons if at all possible, since they improve response) with a special code, or add a department number to the address. You can ask anyone who calls where they heard about you (we do that), or you can do like Borland and have customers specify an extension number.

As a rule of thumb, an ad is effective about three times as long as the magazine's frequency; i.e., Micro C comes out every two months, so a Micro C ad should generate responses for six months. In Micro C, ads often work longer because people keep their issues for reference (and, of course, we sell back issues). Anyway, an ad in a monthly magazine will work about three months, and an ad in InfoWorld will work about three weeks.

People are interesting people. (You heard it here first.) Some people will purchase your item the instant they hear about it. They will call up immediately and insist that Federal Express simply isn't fast enough. But many folks won't even notice you until

(continued on page 81)

ERAC CO.

8280 Clairemont Mesa Blvd., Suite 117 San Diego, California 92111 (619) 569-1864

KAYPRO EQUIPMENT
9'' Green Monitor
12'' Green Monitor 45.00
81 Series ROM's 7.00
Keyboard (new Kaypro)75.00
Keyboard Siemens w/case65.00
Wiring Harness
KAYPRO MAINBOARDS
K2 With Sockets \$39.00
K2 Populated - Tested 129.00
K2 with PR08-3 Mod
drives SS, DS, or Quad drives. New ROM
has screen dump and step speed select.
With manual & software, tested and guaranteed 30 days.
K2 PRO8-2 Mod. EXCHANGE149.00
We will update your K3 or K4 as above.
Mail working Main board.
We can install double or quad drives
and check complete package CALL
K10 Populated - Tested 250.00
CABINETS
K10 or K2X\$45.00 Bottom portion with front and back only.
CRT Bezel12.00
SUBSTITUTE CABINET
This cabinet has a 12" green monitor on top
that swivels left to right with a 3-position
vertical movement. The base is 16"x18"x5" and contains a switching power supply. It
has room for the main board, two drives, a
modem and whatever else you want to stuff in it. It comes with a Siemens keyboard with
case and is programmed like the Kaypro
keyboard with many extra Wordstar and
CP/M commands. The whole cabinet is color-coordinated and sharp looking. Nobody
will ever suspect this is a Kaypro. Now you
can build the classiest Kaypro computer
ever for less than \$550.00. The complete cabinet is a steal at \$179.00
MISC. CABLES
9'' 50 Pin - 50 Pin Header\$2.50
14'' 40 Pin - 40 Pin Header 2.25
9'' Hard Disk - 20 Pin Header 2.00
14'' Dual Inline 16 Pin Male (2) 2.00
I/O Connector for Keyboard2.25
Coiled Keyboard Cable 1.50
FLOPPY DISK CABLE
19'' 2x51/4'' to 34 Pin Header \$5.00
RS232 CABLE
36'' M-M, M-F15.00

5% DISCOUNT ON ORDERS OVER \$100.00!

ERAC CO.

8280 CLAIREMONT MESA BLVD., SUITE 117 SAN DIEGO, CA 92111 (619) 569-1864

STORE HOURS

Mon. · Fri. 9:00-6:00 — Sat. 10:00-4:00

TERMS: VISA, MasterCard, Certified Checks, Money Order, NO COD. Visa and MasterCard add 3%. Personal checks must clear BEFORE we ship. Include shipping charges. California residents add 6% Sales Tax.

Call for our Test Equipment Mailer!

*SPECIALS	· •
CPU/SUPPORT	, ,
MC68000-8 CPU	
Z80 PIO	3.50
Z80A CPU	2.50
Z80A PIO	7.00
Z80A DMA	10.00
8088	
D8288	9.00
4164-15	90
TMS 99532 (Modem)	.\$12.00
TMS 99531 (Dialer)	8.00
FLOPPY CONTROLL WD 1791	
WD 1793	9.00
WD 1797 BAUD GENERATO	
WD 8116	\$5.90
MISCELLANEOUS	#7 E0
WD9216 Synch - Sep	20.00
WD1014	28.00
WD1015	5.50
CA301 Op Amp	35
CA083 Op Amp	
Voltage Regulators LM323K + 5V - 3A	4.50
LM78H12 + 12V - 5A	5.00
6116 2Kx8 Static Ram	
6545	\$7.00
6545A-1	
EPROMS	
2716 2732	. \$3.50 3.75
2764	4.00
2764-25 74LS SERIES	5.00
LS 125	\$.40
LS 373 LS 375	95
4073	35
7406 We Carry Standard TTL, LS,	
LOW PROFILE IC SOC	

8 Pin 50 per Tube \$2.50

14 Pin 25 per Tube 1.50

 16 Pin
 25 per Tube
 2.25

 18 Pin
 25 per Tube
 2.50

 20 Pin
 20 per Tube
 2.00

20 per Tube 2.50

24 Pin

28 Pin

40 Pin

PRINTERS
Centronics 703 \$395.00
Centronics 588
Centronics P1 105.00
Teletype 43KSR
NEC 2000 with Single Bin
Cut Sheet Feeder 1500.00
Transtar 315 Color
S100
CCS 2200 12 slot MF\$375.00
CCS 2810A CPU210.00
2065 64K RAM
2718 I/O 2 Ser., 2 Par225.00
POWER SUPPLIES
- WALL PLUG-IN TYPE -
13.5VDC5A Regulated\$4.25
9VDC3A
6VAC95A
— LINEAR —
Condor Model CP731 DC Power Supply
$+ 14V-4A, + 5V-7A, \pm 15V5A16.00$
Condor Model CP573 DC Power Supply
+ 5V-6A, ± 25V-3A
14KV DC/DC TV Power Supply 4.50
+ 5V/1A, - 5V/.2A, + 12V/1A,
- 12V/.2A, - 24V/.05A Regulated 2½x4x5''15.00
SWITCHERS
5V-9.5A, 12V-3.8A, -12V8A\$49.00
5V-5A, 12-3A, 12-2A, -125A 45.00
5V - 6A
5V - 10A
28V - 1.3A25.00
FLOPPY DISK DRIVES
— ½ HEIGHT —
Mitsubishi M4851 DSDD \$99.00
Mitsubishi M4853 DS Quad99.00
Qume Trak 142 5¼'' DSDD99.00
Tandon TM 848-1 8'' SSDD 149.00 Tandon TM848-2 8'' DSDD 229.00
— STANDARD HEIGHT —
D
Shugart SA850 8'' DSDD199.00
Remax RFD4000 199.00
Persci 277 2x8''
All Instruction Manuals 10.00
TERMINALS
InterTube II Smart (B&W) \$225.00
InteColor 3602 Smart (Color)329.00
X-Y PLOTTERS
11 x 17 from \$300.00
MISCELLANEOUS
Lead Acid D Cell 2V - 2.5A \$1.50
Soldering Irons - 30W 5.95
5 Blade Muffin Fans
Joystick 4 Switches 1'' Knob 5.50
Part Boxes - 6 Compartments 2.00
Elgar 400W Unint. Power Sup 425.00 Handheld 3½ Digit DMM LCD
KD55C50.00
KD615
ZM-11U LCR Bridge79.00
1.0 Lon Shago

(continued from page 79)

they've seen you three times. Ads reinforce themselves.

What about VISA and MasterCard?

This is a tuffy. Chances are about 1 in a googolplex (a bunch) that you can become a VISA merchant without a storefront. Period. Too many ripoffs going around for them to trust anyone, so they make a blanket rule (and there are still ripoffs).

About your only hope is to tie up with a computer dealer in your community who is already a merchant. Set it up so you both make money. But first, make sure he (she) is someone you can live with, since this is going to be a long-term relationship. You may even get more than just access to VISA: you might be able to use his phone number, his order desk, and his address. He has to be there from 9

to 5 anyway.

If you're selling software, maybe you could also sell it bundled with hardware (the dealer gets the hardware sale). The software is \$300 per copy, for instance, but complete with a Commodore and a printer the total might be only \$325. What's the customer going to buy? Even if he already has a computer he'll buy the package and give the Commodore to his kid.

That way the dealer shouldn't mind handling details like taking orders and shipping the product. Plus, he gets national exposure.


What about mail order sales?

If you decide to go it alone you can force your customers to mail in orders with checks enclosed. Just give a post office box number or street address. That way you don't have to deal with phones or VISA cards.

However, this may not work. Unless

(continued next page)

4 MHZ ON YOUR Z80 IS LIKE DRIVING 40 ON THE FREEWAY, GO 60 INSTEAD!



SERVO 8 HIGH PERFORMANCE 6 MHZ SINGLE BOARD COMPUTER

- 6 MHZ Z80B CPU RUNS AT FULL SPEED WITH NO WAIT STATES
- FOUR LAYER BOARD (5.75" x 8") CAN MOUNT DIRECTLY TO MINIFLOPPY
- POWER REQUIRED 5 VOLTS AT 1.4 AMPS. NO OTHER VOLTAGES NEEDED
- UNIQUE FLOPPY CONTROLLER WITH AUTOMATIC SELF-ADJUSTMENT (NO POTS) FOR; 3.5" DRIVES, 5.25" DRIVES, 8" DRIVES, 1.6 MB 5.25" DRIVES
- CONFIGURATION MANAGEMENT UTILITY INCLUDED ALLOWS EASY MENU-DRIVEN SELECTION OF OVER 50 DIFFERENT FLOPPY AND WINCHESTER FORMATS AS WELL AS BAUD RATES, PRINTER PORT SELECTION AND TURN-KEY AUTOLOAD
- S.A.S.I. (SCSI) BUS FOR WINCHESTER CONTROLLER (XEBEC 1410)
- TWO RS232 PORTS WITH SOFTWARE SELECTABLE RATES 300 TO 153.6K BAUD
- STANDARD CENTRONICS TYPE PARALLEL PRINTER PORT
- 2K EPROM WITH AUTO SELECTION FOR BOOTSTRAP (FLOPPY OR WINCHESTER)
- 64K 150NS DYNAMIC RAM WITH 128K EXPANSION AVAILABLE
- 50 PIN SYSTEM EXPANSION BUS WITH Z80 TERMS PLUS ADDITIONAL TERMS
- REAL TIME CLOCK, TENTHS OF SECONDS, SECONDS, MINUTES, DAYS, WEEKS
- NOT A TOY, SERVO USES MIL-SPEC OR INDUSTRIAL GRADE PREMIUM PARTS
- A & T SERVO 8 COMPUTER \$389 FOR CP/M ADD \$70 VISA M/C COD
- CP/M V2.2 CBIOS SOURCES \$50; INCLUDES WINCHESTER FORMATTER, EPROM, CBIOS (Z80 CODE), CONFIGURATION UTILITY (TURBO PASCAL CODE)
- SERVO EXPANSION BOARD WITH 128K ADDITIONAL RAM, CLOCK/CALENDAR WITH BATTERY BACKUP, TWO ADDITIONAL SERIAL PORTS, \$266
- SERVO CONTROL INTERFACE WITH 24 ANALOG INPUTS AND 8 ANALOG OUTPUTS (12 BIT ADC, DAC) PLUS 16 DIGITAL INPUTS, 64 DIGITAL OUTPUTS \$495



SERVO COMPUTER CORPORATION 360B N. ELLENSBURG ST. BOX 566 GOLD BEACH, OREGON 97444 (503) 247-2021

Attention Okidata uline 92/93 owners...Announcing FEDIT

a font editor for your Okidata printer.

FEDIT is a complete system for designing and defining characters for the downloadable character graphics generator (DLCG) in Okidata µline 92/93 printers. The designed fonts are kept in individual files on disk available for editing and/or sending to the printer; all by FEDIT utilities.

FEDIT features include:

- fast, menu-driven execution, easy to learn and
- full-screen control of the character grids using single-stroke control codes like the popular word processor.
- complete, transparent font file handling, including backup files.
- includes a predefined file of greek and scientific characters for immediate use.
- complete documentation including design tips and a sample layout sheet.
- separate Send utility for finished fonts.
- complete, mature system available now.

FEDIT is currently available on 8" SSSD CP/M™ v2.2 for Big Board I (using the on-board video) and Xerox 820. FEDIT is also available on 5/4" CP/M for Kaypro (2, 4, 10). Cost is \$19.95 US / \$25.95 CAN. For information and orders contact:

Brooke Computer Systems Ltd 494 5th Street West Owen Sound, Ontario CANADA N4K 3K4

Shipping and Handling please add \$2.50 (U.S. and CAN). Check or money order only, no C.O.D.'s Ontario residents add 7% sales tax.

and 7 sales tax. CP/M™ is a trademark of Digital Research Inc. (continued from page 81)

you're doing something that they can't get somewhere else, or your price is substantially better, then chances are they're going to purchase from someone who takes calls and cards.

You start out with no reputation and no recognition. People's first impression of you is the one your ad makes. That helps readers decide, first, if they're interested in your product, and subsequently, the ease with which they can get that product, and how well they think they'll be supported.

People like to be able to call you, even if they'll be ordering by mail. If they need support they don't want to wait for the mail; they want to know that they can talk to someone.

What are the costs of doing business?

If you can tie in with someone selling a product to the same market (preferably something that's not directly competitive), it's possible that they'll mail your flyer along with theirs, or they might even sell your product for you.

If you're having them send something out for you, you could offer them something like 10 percent to 30 percent of every order they generate. The customer contacts you directly, you handle the order, you do the shipping, all that stuff.

A mailing to 1,000 people will proba-

bly generate between 20 and 50 orders (2 percent to 5 percent), but the costs can be substantial. That is, buying the label (10 cents), putting the label on (2 cents), providing return postage (permit fee and 35 cents per piece returned), printing, graphic design, typesetting, illustrating, writing, envelope: all add up quickly. In fact, it would be very easy to spend \$2000 or \$3000 for your first 1000 pieces (between \$40 and \$100 per order).

Of course, as you increase the size of the mailing, the cost per contact drops, but even a huge mailing will cost you 40 cents per mailed piece, minimum.

Makes Magazine Advertising Look

As I mentioned earlier, a rule of thumb is that between 1/4 percent and 2 percent of your real audience will order from each ad. If you pay 3 cents per subscriber for a half-page ad (certainly cheaper than direct mail) then it'll cost you between \$1.50 and \$12 per order for space. To that you have to add production (another 25 cents to two dollars per order).

Choice of magazine is just as important as choice of mailing list. If you are selling genealogical software then you probably want to be in a genealogical magazine.

How much should I figure for distribution costs?

Once orders come in, you're going to have a new set of costs. There is the time involved in taking the order (phone or mail) and packaging it up. Then there's the disk, box, label, and postage.

You'll get some of the packages back because: the customers refused them (COD orders), a postal truck drove over them (the boxes looked like a challenge), the disk wouldn't boot (you didn't include a \$150 copy of CP/M or a \$60 copy of MS-DOS with your \$30 product, shame on you!), or the address they gave you wasn't correct.

If you send out orders before the checks clear, you'll have to eat some bad checks (catsup helps). Some people won't like your software and will insist on returning it for a refund (after making a copy or two).

Should I include a manual?

It's very tempting to put the manual on the disk (it's what we're planning for Private Domain). You save on printing, packaging, and postage. However, a large printed manual discourages mass duplication. No one wants to stand in front of a Xerox machine for 25 hours.

You don't have to typeset the manual — a letter quality printer is just fine. One of those quick print places is great for small runs of small manuals, but for larger pieces (20 pages and up) and larger runs (5,000 and up) it may be cheaper to work with a medium size print shop. Whichever route you choose, check with them in advance for tips on how to prepare your original.

Printed manuals are also easier to use than the disk version. The user can refer to the manual while working on the program. You can add an index, quick reference section, and graphics to a printed piece. The manual and the packaging also suggest something about the quality of the software (rightly or otherwise). That's why Ashton-Tate spends huge amounts on fancy boxes and bindings. It makes their software look good and if you are charging a bunch, you owe the buyer a manual.

Ever Wondered What Makes CP/M® Tick?

Source Code Generators by C. C. Software can give you the answer.

"The darndest thing I ever did see..."
"... if you're at all interested in what's going on in your system, it's worth it."
Jerry Pournelle,
BYTE, Sept '83





The S.C.G. programs produce fully commented and labeled source code for your CP/M system (the CCP and BDOS

areas). To modify the system to your liking, just edit and assemble with ASM. CP/M 2.2 \$45, CP/M+ \$75, + \$1.50 postage (in Calif add 6.5%).

C. C. Software, 1907 Alvarado Ave. Walnut Creek, CA 94596 (415)939-8153

CP/M is a registered trademark of Digital Research, Inc.

Is it okay to include the source?

It depends. If the user is a neophyte or if the program is a real break-through, I wouldn't release source. But if you've written yet another keyboard translator or spreadsheet, then I'd say release the source, especially if you are selling to a sophisticated user. Providing the source gives you a sales edge, and it might be enough of an advantage to increase your sales by a bunch.

Of course, purchasers could add a few bells and whistles to your program and then jump into the market faster than if they had to write from scratch, but they would still be faced with all the rest of the startup costs that you faced. Plus, you would have the advantage if they didn't release source.

How do I research the market?

Have you looked at the whole market? How many other people are already selling this kind of package?

(Lewis) "I put out 50 requests for information and wound up getting almost half of them back. Which is good, since the list was pretty old. Some were charging quite a bit for a crummy product. I think if I have something sufficiently better, then people will switch over."

What are the prices running?

"The cheapest was \$25, the most expensive was \$300. The difference between the actual products was not that substantial."

How did you find out about them?

"I got this reference book on genealogy, and in it was a chapter on what software is available. I wrote to everyone on that list."

I assume there are a couple of genealogical magazines.

"Yes, but I haven't really done my research."

You would want to see how many are still advertising. The key is how many people have advertised continuously for the last year. Those are the people who are at least breaking even.

Then you should get a media kit from these magazines to see how much the advertisers are spending and see if it looks feasible to advertise your product.

Complete Packages

You might even consider selling a complete package. Of course, that takes it out of the arena of a struggling student with no phone. But, as we discussed earlier, this might be a great enticement for a dealer to work with you.

Another advantage of a complete package is that you know exactly what customers have. You can tell them which disk to put into drive A (label up), what keys to press to bring up the menu (if it doesn't come up automatically), and which selections to make. The printer comes with all the cables, the system knows how to talk to the printer, and so on.

(Lewis) "I've never heard of people selling a system to go along with their software."

People are buying computers not for the sake of buying computers but because they want to do something. Sure, you could sell your software by itself, but it wouldn't hurt to let them know you offer a complete system.

"All of a sudden I can see porting it over to the Commodore 64."

Or whatever. The Commodore if you want to be (and look) cheap. Or even cheaper, the Adam for \$69. The system might include enough software so that they could also do word processing and spread sheets.

Differentiation

We haven't dealt with a very important aspect, though we've been thrashing around it. That is, what's really unique about your product? What do you have that will make the customer sit up and take notice?

If you can't explain the difference in under six words you have a problem.

"It has better graphics."

Great. Let people see your graphics. Tell them enough about your package so they are really convinced that it has better graphics.

"Could I distribute my software via bulletin board?"

No. Not unless you really limited access to the board. If the board were open, you wouldn't get paid for your software. Plus, only a small part of your audience would have the equipment or the sophistication to use a bulletin board.

Overhead

"I can see that I don't have to worry so much about the labor. It's the advertising and support that are going to kill me."

Yeah. Getting the word out. Letting people know how special it is, setting the price properly. All those are reasons why large software outfits spend \$1,000,000 to introduce a new software product.



		20 pin
to host adapter	Shugart 1610 controller	to drive
50 pin	7 Ī	34 pin

SASI to 5T506/412

51/4" HARD DISK CONTROLLERS

These new factory sealed Shugart controllers come with all documentation. They will control up to two 5¼" hard disk drives with up to 8 heads each. These unique controllers will mount directly on the drive. By the change of an EPROM they change their instruction set to emulate other popular controllers.

*Shugart 1610-3 emulates **Xebec** S1410 1610-1 emulates **DTC** 510 1610-4 SLSI version similar to **ADAPTEC** 4000

Using standard host adapters they work with:

- * Apple II, II+, IIE
- * MAC (see Sept. Dr. Dobbs)
- * TRS 80 model III, IV
- * ISI 5160 (PC clone)
- * Wavemate Bullet
- * All AMPRO boards (little board, etc.)
- * And other systems with SASI Ports or host adapters
- 1 for \$138. ea. 2 for \$125. ea. 100 for \$85. ea. Quantity pricing available.
 - Computer Surplus Store (408) 248-0134 •

Other controllers also available for 8" and 14" drives including Shugart SA1000, 4000 SERIES and Quantum 2000 SERIES (DTC 1404, 1404D, 1403, 1403D, 1408I, 1420-1).

Solderless CAS/MUX Mod

I devised a solderless method of doing the CAS/MUX modification (Micro C, issue 24, page 35).

A 14-pin wirewrap socket is the only part required. I removed pin 5 of the wirewrap socket with diagonal cutters, then bent pins 3 and 4 with longnosed pliers so they line up with holes 4 and 5 of the socket on the motherboard. (See Mortensen Figure 1.) All the pins of the socket were then shortened. I then tapered the pins with a file to make it easy to insert the socket into the main board. (See Mortensen Figure 2.)

To complete the job I removed U66 from its socket, inserted it into the modified wirewrap socket, and replaced the combination in the motherboard, being sure that pins 3 and 4 went into holes 4 and 5. (See Mortensen Figure 3.) The wirewrap socket of necessity stands above the original socket but its stiff pins make it quite solid.

NOW FOR XEROX 820 BB & BBII

LOW COST DISK CONTROLLER

SAVE WEAR AND TEAR ON YOUR DISK DRIVES AND FLOPPIES WITH THE MODEL 3881 ALL SOLID STATE RELAY. SMALL ENOUGH TO FIT EASILY INSIDE YOUR DISK DRIVE, THE 3801 CAN BE INSTALLED IN MINUTES. YOUR BIG BOARD WILL THEN TURN YOUR DRIVES ON AND OFF AUTOMATICALLY AS THEY ARE NEEDED.

- FEATURES -

- * SMALL SIZE 1.75 X 1.40 X
- 0.35 * FAST
- INSTALLATION DIAGRAM INCLUDED
- INCLUDED

 * ZERO CROSSING ELIMINATES

 ALL SWITCHING NOISE

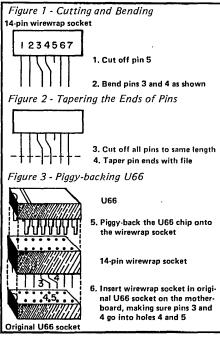
 * TRIAC OUTPUT NO MECHANICAL
- PARTS
 DVDT FILTER INCLUDED
 LOW COST ONLY \$8.80 EACH
 1 YEAR WARRANTY
- 30 DAY MONEY BACK GUARANTEE

COMPANY OF CALIFORNIA 1619 SOUTH MINNIE STREET SANTA ANA, CALIFORNIA 92707

(714) 547-4316

CALIF. RES. ADD 6% SALES TAX ADD \$1.00 EA. POSTAGE & HANDLING

PLEASE SPECIFY BBI, BBII OR XEROX



I also used a wirewrap socket to take care of the U86 modifications for the speed-up. I bent up pins 4 and 5 on a 14-pin socket and soldered the leads from the speed switch to them. Then (as above) I shortened and filed all the pins, put U86 into the new socket, and put the assembly back into the original U86 socket.

The only soldering needed on the board was to the front end of R26 which I could do even with my big, clumsy hands. This method relieves one of the worry of frying a microchip with a soldering iron.

Joseph I. Mortensen 4214 Chelsea Ct. Midland MI 48640

5MHz Without Surgery

Here's an adaptation of Trevor Marshall's excellent 5MHz modification for the BBI (Micro C, issue 11, page 4).

You'll need to buy three 14 header plugs (part# 14pinHP @ \$.65 each) and three header covers (part# 14pinHC @ \$.15 each) from JAMECO Electronics, 1355 Shoreway Rd., Belmont, CA 94002.

First, carefully solder a 3K 1/4 watt resistor between pins 3 and 7 of a header plug, placing the resistor snugly against the pins and in the center part of the plug. Next, solder a small length of wirewrap wire on one end of a 33 ohm resistor. Place this resistor beside the 3K resistor in the center and solder the other end to header plug pin 8. Now take a 74S04, bend pin 8 up, and solder all pins (except pin 8) to the header plug. You may now solder the wirewrap wire to pin 8 of the IC. If you've been careful with your soldering, the header cover will snap nicely on top of the assembly making a neat little module to insert in place of U77 (74LS04).

Remove U96 and bend pin 4 up. Bend pin 5 out just slightly. Solder all pins of U96 (except pins 4 and 5) to the corresponding pins on a second header plug. Now bend pin 5 slightly on the left so it rests on header plug pin 4 and solder it there. You may now snap the cover and put this module in socket U96.

Remove U76 (74164) and bend pin 5 completely upwards. Bend pins 3 and 4 slightly out. Solder all pins of the 74164 (except 3,4, and 5) to the corresponding pins on the third header plug. Now bend pin 4 slightly to the right so that it rests on header plug pin 5. The same with pin 3 so that it rests on top of header plug pin 4 and solder both in place. Snap the cover and plug module in socket U76.

All that's left to do is change transistor O2 to an MPS 3640 inserting a 33 ohm resistor in series with the collector lead.

This modification has been in operation for several hundred hours in my system with 100 percent reliability. I use B types for all Z80 chips and memory is 200 ns. 4116s.

Christian Phaneuf 972 Guillaume Boisset Cap-Rouge G1Y 3E4 P.Q. Canada

Xerox Formatter Fix

If you have a Xerox 820-I, you may have experienced the same problem I did with the format programs from user's disk #1. They didn't work! To make matters worse, a pre-formatted disk would shortly become un-preformatted. But since the user's disk also includes the formatter source code, a fix is a relatively simple mat-

ter. Just insert a short loop after the write track procedure that will test the 1771's busy status bit until it is ready for the next seek command. Xerox uses the same routine in its system monitor for all disk reads and writes.

NXTBYT: HALT OUTI NZ, NXTBYT JR DEC NZ, NXTBYT Insert Loop ; here BUSY: IN A, (WDSTAT) BIT NZ, BUSY JR

; PRINT TRACT # AND

Now you just reassemble and go, right? Well, maybe. If you are using the Crowe assembler from user's disk #1 you still have a little work to do. Although Croweasm has been fairly well discussed in several early issues of Micro C, here's what it needs in order to assemble the formatter programs:

- 1. The long ASCII strings near the end of the program must be broken down into multiple strings no greater than 32 characters and redefined using the pseudo-op DEFM instead of DEFB. Sometimes you might just want to shorten the message, but in some cases you'll need to define a long display (such as the track header and the track number display) with two or three sequential DEFMs.
- 2. The multi-byte definitions used in the programs must also be broken down. DEFB CR, LF, LF has to be divided into three separate statements for Croweasm.
- 3. Croweasm has a problem with relative addressing when it encounters decimal numbers greater than 2559 as it does in this formatter program. But Croweasm doesn't mind hexadecimal numbers, so that's how we'll get around it.

01d: LD SECT1+4836

Change to: LD SECT1+12E4H

Now you can reassemble and go. Les Garrenton 3305 Scott St. Portsmouth VA 23707

Some Like It Hot

My Kaypro 4 (1983 version with sockets for all the ICs) refused to boot properly for the first minute after turn on. It would give the A> prompt but would then respond to DIR with a question mark.

Replacing the 1793 and 9216 did practically no good. Replacing the A drive did no good, either.

I noticed that the time wait for correct action was worse with the cover off, and the only source of heat

was the CRT. With the unit warmed up and operating correctly, I sprayed the eight 4164 250 ns. RAM chips with freeze spray and did a DIR. The problem was back. Then I warmed the RAM chips with a lamp. The problem was gone!

Replacing the RAM chips with 200 ns. devices has resulted in perfect operation.

John C. Reis Box 874 Bensenville IL 60106

NOW AT THE SBC M

POWER SUPPLY

- 135 Watts
- side switch
- top quality
- one year warranty
- standard cables for 4 disk drives
- Model PS-135 power supply regularly \$129, now only \$95

CASES



side-switch

flip-top

• reg \$95, now \$69

HARD DISKS




- complete 10MB Kit
- special, only \$450
- complete internal 1/2-high 10MB kit, incl. controller and cables, special \$450
- complete 10MB kit with low-power 3-1/2" half-high drive, fits 5-1/4" slots, \$485
- ★ 20MB half-high drive HD-2 now \$445

HARDWARE SPECIALS

- keyboard 5150 style regularly \$125, Model KB-3 only \$90
- keyboard 5151 style regularly \$195, Model KB-3 only \$129
 - memory nine 150ns DRAMs Set ID-64 64K reg \$8, now \$5; Set ID-264 264K reg \$55, now \$39
- no better DS/DD drives anywhere, Sanyo 48tpi F-4 \$99; F-9 96tpi \$129

MOTHERBOARDS



- full IBM PC/XT compatibility
- 8 I/O slots
- runs IBM's PC-**DOS 3.1**
- BASIC interpreter available
- great foundation for business or personal system
- 1 year warranty
- Model MB-1 256K motherboard with 0K regularly \$295, now \$220
- Model MB-3 640K motherboard with 0K regularly \$399 now \$290
- Model MB-2 640K motherboard, 4.77 and 6.67MHz clock, w/256K Reg \$449, now \$399; w/0K Reg \$409, now \$369, this is a fast board

LAST MINUTE SPECIALS

- * OMTI hard disk controller, up to 2 drives, with cables, super fast!
- floppy disk controller, any mix 1 to 4 reg 48tpi or 96tpi quad drives \$74
- * Hercules equiv monochrome graphics card, runs 123, etc w/printer port \$145
- multifunction 384K RAM, clk/cal & S, P, game ports w/OK \$145, w/384K \$170

COMPLETE IBM PC COMPATIBLE SYSTEM

* 256K RAM, keyboard, 48/96 floppy controller, 360K floppy, mono or color card, case, power supply, w/IBM PC DOS 3.1 \$839 w/o IBM PC-DOS ONLY

Visa/MC/AmEx ORDERS: (619) 375-5744

The SBC Mart, 821 Commercial St., P.O. Box 1296, Ridgecrest, CA 93555

Shipping and handling: drives/mother boards/cases/power supplies \$4.50 ea, software \$2.50 ea, cards \$2 ea, keyboards \$4. CA residents add 6% sales tax.

SBC PLEDGE

- service after sale technical support
- low prices - one-year warranty

(continued from page 1)

Finally I remembered the outfit selling replacement IBM compatible keyboards at the West Coast Computer Faire. I had bought a replacement for my K16 keyboard from them. It was cheap, it was Taiwanese, and it worked.

Sandy dug up the receipt (Sky High Company), and I called them. Sure enough, they had Taiwanese everything. Did I want to buy an assembled system?

No, I wanted boards, cabinet, power supply, keyboard, monitor. Pieces. So they sent me their literature. When I saw the prices I knew I had found the source. See the "Dirt Cheap Clone Anyone Can Build" article for details.

Why All The Fuss?

So why all the excitement now? When the Kaypro 16 arrived (our very first clone) we were all curious about it. It introduced us to the peculiarities of MS-DOS (it's not very different from CP/M, so moving back and forth is easy). But the 16 was too expensive,

too inscrutable, too much like a black box. (I'm not going to mess with anything that expensive and that poorly documented.)

You take it out of the box, turn it on, and hope it runs. If it doesn't you send it back.

That's no fun. If you open it up, you probably won't know which boards do what, and you can't operate the K16 with the boards exposed.

Anyway, it's a lot easier to futz with a system if zapping a board won't cost you the better part of a grand. (IBM wants \$720 for an XT processor board.)

PC Resistance

I resisted moving into the PC environment for several reasons. First, PC software was more expensive than the equivalent CP/M software. Second, the clones offered no speed advantage over a 4MHz Z80 (sometimes, depending on the software, they were a disadvantage). Third, I resented IBM's loud proclamations that their "16-bit" 8088 was much more powerful than

the "outdated" 8-bit machines. Well, the 8088 looks a lot more like a Z80 with bank select than a 68000. Fourth, I felt that Intel's convoluted segmented addressing scheme was a pain I didn't need.

There had to be some very good reasons before I would get excited about the clonal market. I finally found some.

First, clones are finally cheap, about half the price of the cheapest Kaypro Z80 system if you already have a couple of drives.

Second, you can put a clone together, futz with it, and add additional boards (there are lots available), all by yourself.

Third, the software is coming way down in price and going way up in function. The compilers are getting better and some folks are even writing in assembly language.

Fourth, unlike bank switching, you can really use the additional memory. A Pascal program that requires five or six overlays in CP/M will compile straight (and run faster) under MS-DOS.

Fifth, MS-DOS has some advantages over CP/M such as: named directories, redirection, built-in port drivers, and room in memory to add new features. The Z system (ZCPR3) has some of these features but it's larger than CP/M, and that is a definite penalty when you're confined to 64K.

Cheap Winchesters

The size of the PC environment and the surplus of imported hardware have cut sharply into the cost of winchestering a PC. For instance, you'll pay \$1100 to \$1200 for a 20 meg hard disk package for your Kaypro, but for about \$1300 you can put together a complete XT with two floppies, 20 meg winchester, 640K, color and B/W graphics — the works.

DSI-32

Another reason that I started the search for a really cheap (and easy) clone is that the biggest cost of running a DSI board is the system it runs on (if you don't have one already). So, if you can put together a clone for \$600, borrow the drives out of your Kaypro for \$0, and then add a DSI

IBMPC/MSDOS/CPM SOFTWARE

MBACOUNT/\$89.00: Small business double entry accounting. Up to 40 asset, 40 liabilities, 40 income, 80 expense & 20 capital accounts user assignable. Prints checks, P & L, balance sheet, chart of accounts, single account details, check ledger, etc. Generates a printable detail journal for audit trail.

A/R, A/P, PAYROLL INVENTORY: These programs are available as either stand alone software or MBACOUNT integrated modules. Stand alone \$79.00 ea. Integrated \$50.00 ea.

PROFBILL/\$149.00: Time keeping and billing for all professional people who bill at various hourly rates. Handles 400 clients, 10 partners/employees. Prints billings, statements, aged billings, partner/employee hours, etc. May be used stand alone or integrated with MBACOUNT.

SBACOUNT/\$79.00: Small business single entry system. Up to 99 income and 99 expense categories, user assignable. Prints checks, P & L (month, quarter, YTD), single account details, check ledger. Generates a printable income/expense journal for audit trail.

MAILLIST/\$89.00: Mailing list/filing program. 10 fields per record and up to 900 records per file, files limited only by disk space. Sort/print all or partial list by most fields on 1, 2, or 3 across labels on 80 col. printer. Search, add to, delete or edit by most fields.

MBADATA/\$89.00: A data/base-filing system usable without learning any special language or control codes. Up to 253 characters, 24 fields, 900 records per file. Sort, print, display any fields in any location in any order desired. Menu driven with step by step prompts!

STANFORM/\$79.00: Need to fill out pre-printed forms? Then this program was made for youl Generates programs for printing data in the proper location on any pre-printed form that will fit into your printer. Each form need be generated only once as it is saved on disk.

\$FINANCE/\$79.00: Personal finance, prints checks, posts to as many as 120 user assignable expense categories, posts checks & deposits, reconciles multiple checking accounts, etc. Similar program for up to 9 charge cards. Extracts/prints listings for various categories.

TOUCHTYP/\$49.00: Parallels high school/college level touchtyping course. Displays typos, final score. Timed speed drill mode. Electronic typewriter mode converts your printer to a one line memory electronic typewriter with settable margins, tabs, line spacing, etc.

MSBCHART/\$49.00: Prints alphabetized list of all variables & line numbers referenced in any program written in basic cross referenced to the line number where used. A godsend when writing or modifying basic programs.

Place your order or request **FREE** catalog by mail or if using COD or credit card, telephone anytime of the night or day. Add \$3.00 shipping & \$3.00 additional for COD. Shipment will be no later than next working day by 1st class mail. Californians must add 6% tax to prices.



Micro-Art Programmers

173 Birch Avenue, Cayucos, California 93430 Phone: (805) 995-2329

board for \$1000, you'd have a 6MHz 32032 screamer (just change the crystal for 8MHz) for the power-hungry stuff for \$1600. Plus you'd still have a reasonable machine for the mundane stuff like editing (I do it all the time).

The Key To PC Comfort

If you are thinking about building up a cheap PC, but aren't sure you can handle the transition to another operating system, here are a couple of tips.

The transition will be easiest if you get MS-DOS versions of the software you are already using. For instance, if you do a lot of word processing and are comfortable with WordStar, then get an MS-DOS copy of WordStar (or one of the cheaper look-alikes). If you are working in Z80 dBASE II, then get MS-DOS dBASE II (or III). You'll be right at home because they kept the bugs and the same slow speed.

The Manual Gets Easier

I felt pretty spastic when I first started using the operating system. I couldn't move about among the named directories very dependably. (The manual seemed particularly inscrutible at first, but now that I don't need it, it seems much clearer.) The exact syntax of the commands is just different enough to keep an experienced CP/Mer off balance for a while. You'll get up to speed fastest if you have an experienced MS-DOSer peeking over your shoulder for an hour or two.

However, as an experienced CP/M user, you have some decided advantages over computer illiterates. There are so many strong similarities between the two systems that once you're over a few hurdles (e.g., use COPY SOURCE.FIL DESTINAT.FIL instead of PIP DESTINAT.FIL = SOURCE.FIL), you're on your way.

Voting With Your Wallet

A week ago I was speaking at the Eugene Oregon Kaypro group meeting. There were 12 attendees (down from 30+ two years earlier). The talk was pretty much a freeform question and answer session.

At the beginning we talked about 83

Kaypros vs. the 84 series. This kind of discussion is home ground for me. Then the discussion turned to the MS-DOS world. I talked about the way that CP/M had become the standard operating system for the 8080/Z80 world (rather than such proprietary notables as Heath-DOS or TRS-DOS), and the advantages of having a standard.

Then I mentioned that the PC had become another standard (with MS-DOS riding along on its coattails). Actually, it's an even better standard than CP/M because it defines an upward path (more memory, faster processors, older whiskey...), it supports graphics (all the way to 1024 by 1024), it supports sound (not fancy, but sound), and it has a larger installed base.

We thought we could survive quite a while in the Z80 arena and then leapfrog most of the 8088/86 PC environment. After all, there are bunches of PC rags out there and very few (approaching 0) publications dedicated to CP/M.

But CP/M is really going away, fast. I'm beginning to worry about where people are going to hang their coats as closets fill with Kaypros and Morrows. Even Ciarcia's new board hasn't lit much of a fire under CP/M.

Ciarcia's 64180 Board

Hooray, I thought. Faster than a speeding Z80, leaps half a megabyte in a single JMP, the 64180 deserves a red S and a private phone booth. After all, when you have a fast processor which can directly access 512K of RAM you can run large programs, three or four memory resident helpers (like Sidekick), and a zingy operating operating system, simultaneously (and schedule Lois Lane, too).

I was disappointed when Byte hit the streets. Ciarcia provided no support for a larger program area (I knew it wouldn't be easy, but I was still hoping). There was no support for multi-tasking, and the rest of the on-

(continued next page)

THE BEST Z80 ASSEMBLER ON THE MARKET JUST GOT BETTER! **780ASM**NOW **\$49.95**

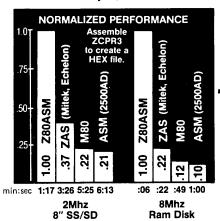
DON'T ASK HOW OURS CAN BE SO FAST . . . ASK WHY THEIRS ARE SO SLOW!

"..a breath of fresh air .."

Computer Language, Feb. 85

". . in two words, I'd say speed & flexibility",

Edward Joyce, User's Guide #15



Now fully compatible with M80 in .Z80 mode with many extensions. Time & date in listing, 16 char. externals, plus many other features.

To order, or to find out more about our complete family of development tools, call or write:

*SLR_S*ystems

1622 N. Main St., Butler, PA 16001 (800) 833-3061, (412) 282-0864 Telex 559215 SLR SYS





C.O.D., Check or Money Order Accepted

SHIPPING: USA/CANADA + \$3 • OTHER AREAS + \$10 Z80 CP/M compatibility required.

(continued from page 87)

board 256K was restricted to RAM disk service.

It would be difficult to tell the 6MHz 64180 from a 5MHz Kaypro in terms of system operation (in fact, for very large assemblies or compilations, the Kaypro with a 1 meg RAM disk might well outperform the 64180).

Plus, you'd have to work very hard to build up a 256K 64180 system for less than you could put together a 640K XT clone. (And what about serial port drivers, winchester drivers, graphics software?) If you want to build up a CP/M system and write your own drivers for it, then do it. It's a heck of an education. However, don't expect to have the most cost effective system around.

Back To The DSI-32 Board

Speaking of "cost effective," munch on the following: Yesterday I was sitting at the Micro C booth at the Oregon State University computer expo. Two booths down, Stride Micro was showing its \$12,000 68000 based super system. No, it didn't have color

graphics, no it didn't run PC software, but it did crunch numbers very well.

At our booth was a system that had a 20 meg winchester, ran all PC software, and because of the 10MHz DSI-32 board, it out crunched the Stride by a factor that wasn't funny (at least not to Stride). Our complete box cost only \$3,000 including the \$1,500 DSI-32.

In fact, a number of researchers at the school stopped by our booth to peek at the DSI-32. One had an economic model of U.S. agriculture (when weather squalls, then corn prices pop and hog prices squeal) written in FOR-TRAN (of course). The program took 80 minutes of CPU time to run on a Cyber (they ran it between 2 a.m. and 6 a.m. because that was the only time they could afford).

He figured that a 2 megabyte version of the 32032 board and the Green Hills FORTRAN compiler running on a cheap clone could not only handle the project but would cost less than what he'd budgeted for a year's Cyber time.

It's been five years since I used a Cyber (no, Micro C has never fired up its Cyber, what with electricity costs and all). If memory serves me correctly, it is extremely powerful (a 64-bit wide processor), extremely unfriendly (the Cyber's text editor almost made me give up writing), and extremely impressive. You can tell just by looking at a Cyber that the numbers it spits out are going to be as correct as numbers can get.

The fact that the obviously intelligent person standing in front of me was considering using the homely little clone on the table in place of a Cyber was pretty impressive. Pretty impressive.

Turn In Your Friendly Neighborhood Dealer

If you know of a bookstore, parts house, or computer store that should be carrying Micro C, send us their name and address, and we'll send them a copy and some information.

If they sign up and you were the first person to turn them in, then we'll send you a certificate good for a free public domain disk. If you send in two

INVENTORY CLEARANCE

EPROM PROGRAMMER

interfaces to the BBI (XEROX 820) parallel port Requires +5v. @ .3A, +25v. @ .1A, interface cable

Program, Verify, Load and Erase check 2716, 2816A, 2516, 2732(A), 2532, 2764, 2564, 27128

15.00
15,00
25,00
60,00
75,00
75,00

Big Board II software and source (uses BB II sockets for programming)

Utility Disk 1

PEG - Universal Object File Translator, Formats supported 8/16 bit Intel and Motorola hex BHLF BPNF ASCII Merge and split of 16 bit data also supported HEXED - A full screen hex file editor (simultaneous editing of both hex and ascii) Full source and documentation on disk 15.00

WADE-I

- 256k bytes of RAM with DMA capability
- 4 fully buffered 8 bit parallel ports configurable EPROM socket (2716 thru 27256)
- 4 fully buffered 8 bit parallel ports
 2 configurable RS232C serial ports
- Complete documentation
- Bareboard

2. Printer buffer EPROM

3. Printer buffer source Specify 8" SSSD or 5.25 Kaypro diskettes *U.S. FUNDS*

include \$3,00 for S/H


39 00

10,00

15,00

Biegun and Associates P.O. Box 4071, Stn "B" Winnipeg, Manitoba CANADA R2W 5K8

CP/M, MS-DOS EPROM PROGRAMMING SYSTEM



2732A 2764A 27128 27128A 27256 27CXX

- SOFTWARE AVAILABLE FOR CP/M-80, CP/M-86 AND MS-DOS SYSTEMS STAND ALONE BOARD BLECTRONIC SWITCHING OF BPROM TYPES USBS 24 VOLIT XFMR FOR POWER ALL SUPPLIES/TIMING ON BOARD NO PERSONALITY MODULES TO BUY LARGE COMPREHENSIVE MANUAL
 - * * PARALLEL PRINTER INTERFACE * *

CONNECTS TO ANY PARALLEL PRINTER INTERFACE — USES 8 OUTPUT DATA BIT'S AND ONE INPUT DATA BIT (BUSY LINE). BUSY LINE IS A HIGH SPEED SERIAL INPUT. PULL EPROM READING AND PROGRAMMING. UNIT MAY ALSO BE CONNECTED TO ONE 8 BIT INPUT/OUTPUT PORT.

* * CONTROL PROGRAM COMMANDS * *

- PROGRAM EPROM(S) FROM DISK RBAD DISK FILE INTO RAM RBAD EPROM(S) INTO RAM RBAD EPROM(S) INTO RAM VERIFY EPROM IS ERASED DISPLAY/MODIFY RAM (MONITOR MODE) WITH 11 SUB COMMANDS FILL-DUMP-XFER-EXAMINE-MODIFY-BIAS-PROGRAM-VERIFY, BTC.)

ASSEMBLED & TESTED UNIT WITH COMPLETE ---> \$199
DOCUMENTATION AND SOFTWARE ON DISKETTE
PARTS KIT WITH SOFTWARE AND DOC->\$179 PCB.SOFTWARE & DOC->\$69
SOFTWARE ON 8 & 5 1/4 DISK FOR KAYPRO, OSBORNE, IBM & OTHER PMTS

TO ORDER SEND CHECK, MONEY ORDER, WRITE OR CALL

ANDRATECH P.O. BOX 222 MILFORD, OHIO 45150 (513) 752–7218

ALL OR WRITE FOR MORE INFORMATION -- ADD \$4.00 FOR SHIPPING OHIO RBS. ADD 5.5% TAX -- VISA/M.C. ACCEPTED -- \$300 FOR COD

winners you get two certificates. (If you show them Micro C they'll probably tell you if they are interested.)

So far, all but two stores that have carried Micro C have sold out of every issue (we've had a total of five returned), and some are now ordering and displaying back issues.

The shops which should be most successful carrying Micro C are the ones with a good selection of really technical computer books (compiler design, hardware design...).

Send names and addresses to:

Turn In A Dealer Department Micro Cornucopia PO Box 223 Bend OR 97709

In This Issue

How to build a really cheap XT or AT is the feature article this issue. After several other magazines ran similar articles for high priced versions, I figured they could be beat for cheap (after all, that's the main reason we've been building all along).

We're including a short overview at the beginning of each article and column, these overviews should give you a good feeling for what the pieces cover and why we selected them for publication.

Coming Up In Micro C

The Turbo Pascal contest deadline has come and gone, and we'll be making February "National Turbo Month." We received more than 100 entries, much of them containing really good stuff! All the Pascal you ever thought possible and more will be in this special February Turbo issue (great for those cold winter days).

April (no foolin' — we're having another April issue) will be our 68000 issue. This means a close look at Amiga (its lack of appearance hasn't stopped anyone else from pretending it's real), plus an answer to the burning question: Do real programmers prefer doing it on the 68000? (If you want a clue to the answer, check out


the instruction set on the 8086/8088.)

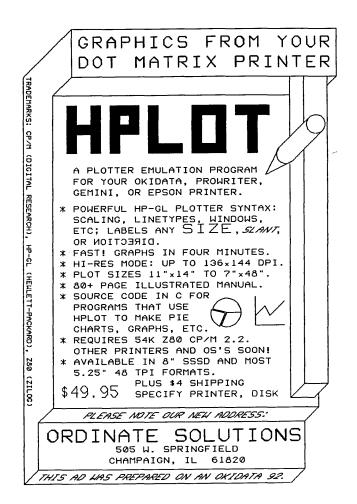
If you have any ideas for articles on Turbo, 68000, Amiga (or ST), XTs, ATs, an 8088 instruction set primer, 32000, you name it, then let us hear from you. If it's new and you're excited about it, then let us know.

Back Issues, Half Price

Over the first four and a half years we've kept all the issues of Micro C in print. But now, as we make our move to new systems and processors we're going to clear those back issues out of the basement. (This is going to shake up some very settled spiders.)

If you order six copies or more you pay only \$1.50 each if you're a U.S. resident, \$2 each if you live anywhere outside the U.S. (surface shipping). If you've been working with a partial deck and have considered filling out your collection of Micro Cs, this is definitely the time to do it. We currently have copies of all our back issues, but once they're gone, they're gone.





MAKE YOUR KAYPRO SPECIAL!

The Kaypro Disk Library

37 Disks of Selected Public Domain Software

KAYPRO DISK K1 Modem software KAYPRO DISK K2 KAYPRO DISK K3 Games KAYPRO DISK K4 Adventure
KAYPRO DISK K5
MX-80 Graphics
KAYPRO DISK K6 Word Processing Utilities KAYPRO DISK K7 Small C Version 2 Compiler KAYPRO DISK K8 Small C Version 2 Source KAYPRO DISK K9 ZCPR KAYPRO DISK K10 Assemblers KAYPRO DISK K11 Library & Checkbook Programs KAYPRO DISK K12 KAYPRO DISK K13 Source of fig-FORTH KAYPRO DISK K14 Smartmodem Program KAYPRO DISK K15 Hard Disk Utilities KAYPRO DISK K16 Pascal Compiler KAYPRO DISK K17 Z80 Tools KAYPRO DISK K18 System Diagnosis KAYPRO DISK K19 Prowriter Graphics KAYPRO DISK K20 Color Graphics Routines KAYPRO DISK K21 SBASIC Routines & Screen Dump KAYPRO DISK K22 ZCPR (Again) KAYPRO DISK K23 Fast Terminal Software & New BYE KAYPRO DISK K24 MBASIC Games & Keyboard Translater KAYPRO DISK K25 Z80 Macro Assembler KAYPRO DISK K26 EPROM Programmer & Character Editor KAYPRO DISK K27 Typing Tutor KAYPRO DISK K28 Modem 730 KAYPRO DISK K29 Turbo Pascal Games 1 With Source KAYPRO DKSK K30 Turbo Pascal Games II With Source KAYPRO DISK K31 Turbo Bulletin Board KAYPRO DISK K32 Forth-83 Much Fancier Forth KAYPRO DISK K33 A super utilities disk KAYPRO DISK K34 Five games plus source (mostly Turbo) KAYPRO DISK K35 Small C Compiler & Source - Vers 2.1 KAYPRO DISK K36 Small C Library of 100 functions

Disks \$12.00 each

ROMS

Pro-8 Version 3 for Kaypro 4-83

Features include:

- 1. Screen dump with selectable dump character.
- 2. Select slow or fast step rate for each drive.
- 3. Automatically figures out what type of drive you are using.

Plus: User selectable cursor (blinking or not), ignores nulls, and your choice of 1-4 drives of the 191K, 390K, and 784K variety. (Use of 3 or 4 drives requires decoder.)

Installation requires no cuts or jumpers. The ROM simply plugs into a Kaypro 4-83 (or II-83 with a Kaypro 4 processor board). If you have a Kaypro II with the original II processor board then you must do the II to 4 upgrade. See issue #21 for details. Your Kaypro II has the original II board if the monitor ROM (a 20-pin chip with paper stuck to its top) is marked 81-149. The 4 ROM is marked 81-232



Pro-884

This ROM lets you run any mix of quad density (784K) drives and double-sided double density drives as A: and B: on you 84 Kaypro. Plus, if you plug-in the decoder board, you can run up to four drives.

Pro-884 MAX

The MAX gives you all the advantages of the Pro-884, plus faster screen scrolling, ZCPR in ROM (you 'warm boot' on any disk, whether it has system tracks or not), screen dump, ctrl-p type printer output, and VT52H/19 terminal emulation in addition to the original ADM3, to name a few. (We worked on this hummer for nearly a year.) If you need more information on the Pro-884s or our '83 compatible ROMS, call, write, or yell for our KayPro Users Catalog

Pro-Monitor ROMS

Pro-8 Ver 3	. \$49.95
Pro-884	. \$59.95
Pro-884 MAX	. \$79.95
Decoder Board	.\$39.95

Kaypro Add-Ons

Eight Inch Adaptor Board

OK, you asked for it: the 8 inch adapter board for the Kaypro. Now you can have: 1. 4 drives 2. Up to 1.3 meg of storage per disk. 3. Access to SIGM and CPMug software. 4. Super fast data access. The circuit board, ROM, and disk in this package will let your Kaypro run up to four drives. A and B have to be 5" drives, C and D can be either 8" or 5". The eight inch drives can read and write single density, double density, or double-sided double density. Plus, if you have an 84 2 or 4 you get all the Pro-884 MAX features.

The 8" adapter board plugs right in (no cuts, jumpers, or soldering — unless you have a Kaypro II, then you have to do a II to 4 upgrade.) You supply the drives, cabinet, and power.

8" Adapter Board \$190.00

Schematic Packages

Finally, a schematic of your processor board, logically laid out on a single 24" by 36" sheet, plus a very complete, illustrated, Theory of Operation that's keyed to the schematic. You'll get information that's available nowhere else.

KayPro Schematic Packages

Kaypro II	& 4 (pre-84)	 ٠.				. \$20
Kaypro 10	(pre-84)	 				. \$20
	series (II, 4					

SPECIAL PRO-884 NOTE:

(And for 8" Adaptor Board)

The Pro-884s are sensitive to the version of CP/M you are running.

1. Neither the Pro-884 nor the Pro-884 Max will run on CP/M 2.2U. However, if you can locate a CP/M 2.2F or 2.2G system disk (your dealer should have a copy) you should be able to run our 884 monitors. (Don't try to boot F or G before you change monitors.)

2. There are two distinct versions of CP/M 2.2G. Only the Pro-884 Max is sensitive to the version of 2.2G you have - it's the ZCPR in ROM that's the problem. (If you have CP/M 2.2F then you have a Normal CP/M.) So, before ordering the Max, boot up your original system disk and read the sign-on. If it's CP/M 2.2G then we need to know whether it is the high (normal) version or the low (minus) version.

To determine your G version (you'll become a G Whiz!):

A>DDT <cr>
L5 <cr>
(ddt's response)

The first line of the response will be a JMP D600 or a JMP D800. The JMP D600 means that you have a low (minus) version, and the JMP D800 means that it's a normal version. When you order your Pro-884 Max, be sure to specify whether you want the normal Max or the minus Max. Otherwise, we'll just guess that you need the normal Max.

MICRO CORNUCOPIA

P.O. Box 223 • Bend, Oregon 97709

9

Order Number 9-5 PST (503) 382-5060 • Technical Information 9-Noon PST Only (503) 382-8048

WE'RE CLEARING THEM OUT!

BACK ISSUES OF MICRO C

Only \$1.50 each when you order 6 or more All Foreign \$2.00 each for 6 or more

(includes surface postage)



ISSUE NO. 1 (8/81) Power Supply RAM Protection Video Wiggle 1/2 PFM, PRN 16 pages

ISSUE NO. 2 (10/81)
Parallel Print Driver
Drive Motor Control
Shugart Jumpers
Program Storage Above PFM
1/2 PFM, PRN
16 pages

ISSUE NO. 3 (12/81)
4MHz Mods
Configuring Modem 7
Safer Formatter
Reverse Video Cursor
FORTHwords Begins

ISSUE NO. 4 (2/82)
Keyboard Translation
More 4MHz Mods
Modems, Lync, and SIOs
Undoing CP/M ERASE
Keyboard Encoder
20 pages

ISSUE NO. 5 (4/82) Word Processing Two Great Spells Two Text Editors Double Density Review Scribble, A Formatter

ISSUE NO. 6 (6/82) BBI EPROM Programmer Customize Your Chars Double Density Update Self-Loading ROM Terminal In FORTH 24 pages

ISSUE NO. 7 (8/82) 6 Reviews Of C Adding 6K of RAM Viewing 50 Hz On Your Own Begins 24 pages ISSUE NO. 8 (10/82) Drive Maintenance Interfacing Drives Installing A New BIOS Flippy Floppies C'ing Clearly Begins Xerox 820 Begins

ISSUE NO. 9 (12/82) BBII EPROM Program Relocating Your CP/M Serial Print Driver Big Board I Fixes Bringing Up WordStar Cheap RAM Disk 32 pages

ISSUE NO. 10 (2/83) Saving A Flakey Disk Hooking Wini To BBII The Disk Inspector JRT Fix Serial Keyboard Interface Pascal Procedures Begins 36 pages

ISSUE NO. 11 (4/83)
BBI Expansions
BBII Details
Dyna, RAM Disk Review
Easier Reverse Video Cursor
PlannerCalc Review
Kaypro Column Begins
36 pages

ISSUE NO. 12 (6/83)
256K For BBI
Bringing Up BBII
dBASE II
Look At WordStar
Double Sided Drives For BBI
Packet Radio
5MHz For Kaypro
40 pages

ISSUE NO. 13 (8/83)
CP/M Disk Directory
More 256K For BBI
Mini Front Panel
Cheap Fast Modem
Nevada COBOL Review
BBI Printer Interface
Kaypro Reverse Video Mod
44 pages

ISSUE NO. 14 (10/83)
BBII Installation
The Perfect Terminal
Interface To Electronic Typewriter
BBI Video Size
Video Jitter Fix
Slicer Column Begins
Kaypro Color Graphics Review
48 pages

ISSUE NO. 15 (12/83) Screen Dump Listing Fixing Serial Ports Playing Adventure SBASIC Columns Begins Upgrading Kaypro II To 4 Upgrading Kaypro 4 To 8 48 pages

ISSUE NO. 16 (12/84)
Xerox 820 Column Restarts
BBI Double Density
BBII 5"/8" Interface Fix
Kaypro ZCPR Patch
Adding Joystick To Color Graphics
Recovering Text From Memory
52 pages

ISSUE NO. 17 (4/84)
Voice Synthesizer
820 RAM Disk
Kaypro Morse Code Interface
68000-Based System Review
Inside CP/M 86
56 pages

ISSUE NO. 18 (6/84)
Kaypro EPROM Programmer
I/O Byte: A Primer
Kaypro Joystick
Serial To Parallel Interface
Business COBOL
60 pages

ISSUE NO. 19 (8/84) Adding Winchester To BBII 6MHz On The BBI Bulletin Boards Track Buffering On Slicer 4MHz For The 820-I 64 pages ISSUE NO. 20 (10/84)
HSC 68000 Co-Processor
DynaDisk For The BBII
Serial Printer On BBI Sans SIO
Cheap & Dirty Talker For Kaypro
Extended 8" Single Density
72 pages

ISSUE NO. 21 (12/84) Analog To Digital Interface Installing Turbo Pascal Low Intensity BBI Video Turbo Pascal, The Early Days 80 pages

ISSUE NO. 22 (2/85) Xerox 820-II To A Kaypro-8 Sound Generator For The STD Bus Reviews Of 256K RAM Expansion In The Public Domain Begins 88 pages

ISSUE NO. 23 (4/85)
Automatic Disk Relogging
Interrupt Driven Serial Printer
Low Cost EPROM Eraser
Smart Video Controller
Review: MicroSphere RAM Disk
Future Tense Begins
88 nages

ISSUE NO. 24 (6/85) C'ing Into Turbo Pascal 8" Drives On The Kaypro 48 Lines On A BBI 68000 Vs. 80X86 Soldering: The First Steps 88 pages

ISSUE NO. 25 (8/85)
Why I Wrote A Debugger
The 32-Bit Super Chips
Programming The 32032
Modula II
RS-232C: The Interface
104 pages

ISSUE NO. 26 (10/85)
Inside ZCPR3
Two Megabytes On DSI-32
SOG IV
The Future Of Computing
MS-DOS In The Public Domain
Graphics In Turbo Pascal
104 pages

BACK ISUES

U.S. Regular Price 6 or more 1/2 price	
Regular Foreign Price (air mail)	

Surface Postage Included



MICRO CORNUCOPIA

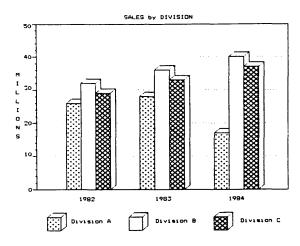
P.O. Box 223 • Bend, Oregon 97709

VIII

Order Number 9-5 PST (503) 382-5060 • Technical Information 9-Noon PST Only (503) 382-8048

CP/M-80

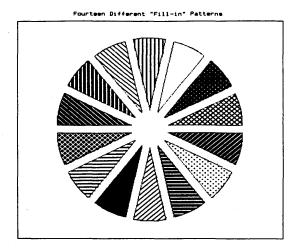
MS-DOS / PC-DOS



the complete BUSINESS and SCIENTIFIC printer graphics program

BUSINESS APPLICATIONS

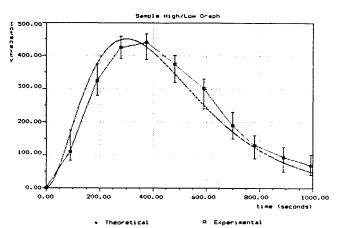
- * display floating point data directly from spreadsheets, data bases, and word processors (or the keyboard) in a wide variety of bar, pie, line, and scatter plots
- * plot and group up to 6 different variables on a single graph, distinguished by up to 14 different "fill-in" patterns and 8 different point-plotting symbols
- menu driven operation supporting automatic graph scaling, labeling, and legend creation
- * program default values may be set once and for all



SQUARE WAVE APPROXIMATION 1.0 0.3 -0.5 -1.0 0.0000 1.5708 5.1416 4.7124 6.2832 X AXIS

SCIENTIFIC APPLICATIONS

- * simple interface allows plotting floating-point data obtained from all popular programming languages
- * plot any number of curves (e.g. experimental data vs. theoretical values) on the same graph, choosing from 8 different plotting symbols.
- * automatically created legends distinquish variables
- * add up to 5 different-density grid lines, and choose from a wide variety of numerical labeling options
- * high/low graphs are supported directly



TERMS: We ship via first class mail. The above prices include \$5.00 for s/h. (Orders outside USA require additional \$5.00 for postage. NY residents add 7½/tax.) When ordering you MUST state your computer and printer make and model. We support MS-DOS (PC-DOS) version 2.0 or later on computers with at least 192k RAM, and CP/M-80 version 2.2 or later on 280 computers (other than Apple) supporting a TPA of at least 54k (requires 64k of RAM). Most soft-sector disk formats are available. (If you can read several formats, please send us a list.) GRAF 3.0 works with any printer fully compatible with one of the following: Epson FX, RX, LX, MX (with GRAFTRAX), or LQ-1500; C. Itoh Prowriter; NEC 8023A, Star Micronics Gemini 10X, 15X, SG-10, SG-15, IBM Graphics Printer, Okidata 192, and earlier Okidata models equipped with the "IBM Plug 'n' Play' chips. (If you have an Okidata printer, other than the 192, the Plug 'n' Play chips are required!)

GRAF 2.0 Update Policy: Returning your original GRAF 2.0 disk to MSC entitles you to \$20.00 off the above prices.



27 Forest Avenue

Port Jefferson Station

New York 11776-1820

CP M DRI MS-DOS MicroSoft

ATTENTION!

DDT, SID and ZSID USERS!

Why are you wasting your time with outdated debugging tools when you could be using DSD80 by Soft Advances?

DSD80 is unmatched in the CP/M-80 world and even makes most 16 bit PC programmers green with envy.

- Full Screen Display ■
- DDT Command Compatibility ■
- Software In-Circuit Emulator ■
- Superior Symbol Support ■
- Intel and Zilog Mnemonics ■
- 8080 and Z80 Support ■
- Single Step Subroutines ■
- ASCII and Binary String Searching
 - Port Input and Output
 - View Disk Files ■
 - Uses only 16k of TPA
 - Stack Display ■
 - Highlighted Memory Display
 - Dual Monitor Support ■
 - User Writeable Display ■
- 30 Day Money Back Guarantee ■


You can experience the power of DSD80 for only \$125. Our money back guarantee will protect you from overloads.

Soft Advances

P.O. Box 49473 Austin, Texas 78765 **512-478-4763**

"Programming for Productivity and Profit"

Please include \$4 for shipping. DSD is a trademark of Soft Advances: CP M. SID & ZSID are trademarks of Digital Research Dealer inquires invited. Ask us about DSD86 for the IBM PC.



WANT ADS

The following folks are reaching you for only 20 cents per word. If you would like to reach the same audience, send your words and 20 cents for each to Micro Cornucopia.

Disk Drive Sales & Service. For Sale — Shugart SA 800-2, \$79; SA 850, \$129; SA 850/851R, \$139; MPI 525 5.25" DSDD, \$55; New TEC FB 501 5.25" SSDD, \$59; Case w/ power supply for two half-hgt. drives, \$59. SERVICE — SA 800/801, \$25; SA 850/851, \$35; 5.25" SS, \$30; 5.25" DS, \$40; 8" SS, \$40; 8" DS, \$50. All drives and service gruaranteed for 60 days. Prices do not include parts or shipping. LDL ELECTRONICS, 13392 158th St. N., Jupiter, FL 33458 (305) 747-7384. 28LY

All types of PROMs, EPROMs and PALs programmed. Very reasonable rates. Send \$1.00 (refundable with purchase) for price list and instructions. Programming, 10663 Maple St., Cypress, CA 90630. 27VO

Hardware for the Kaypro Computer voice synthesizer unlimited speech \$70. EPROM programmers 2516, 2716, 2532, 2732, 2764 \$110. General purpose power supply used with EPROM programmers, \$30. All hardware comes in kit or bareboard form with software and schematics. Call or write Busch Computer, 395 Totoket Rd., Northford, CT 06472, (203) 484-0320. 29BU

15" Green Monitors. New separated sync 15.7KHz for Xerox or 18.6KHz for IBM, \$30. Cases extra. Also, new green CRTs 12", \$15, 15", \$20. 8" disk drives cheap!! Call evenings R. Breinlinger, Hampstead, NH (603) 329-5838. 27BR

For Sale — Billings Computer system, 4MHz, 64K, 2 DSDD 8" disk drives, Oasis O/5, COBOL, FORTRAN, BASIC, \$650. TI 810 printer, \$550. BBII bare board with extra parts, \$120. Two FDD-100-8 disk drives, \$95 each or both for \$175. Will pay shipping on all above items. Duane Uhlenkott, 866 Olympic, Medford, OR 97504, (503) 773-5403. 27UH

For Sale: CompuPro CPU-Z 6MHz, \$125. Disk 1A and CP/M-80, \$475. 64K static RAM, \$97. ALL equipment is in new condition. James Walker, 1205 N. Main, O'Fallon, MO 63366. 27WA

Public Domain UG Software Rental: CP/M UG Vol 1-92 on 46 8' flippies, \$45, SIG/M UG Vol 1-216 on 108 8' flippies, \$125. PICONET Vol 1-34 on 17 8' flippies, \$25, Pascal-Z UG Vol 1-25 13 8' flippies, \$25, KUG (Charlottes-ville) 39 disks, \$25, IBM-PC SIG 1-300 PC-DOS, \$325, PC-Blue 1-110 MS-DOS, \$125, directory disks \$5 PP. Also available on 209 5.25' formats. Rental is for 7 days after receipt with 3 more days grace for return. Credit cards accepted (preferred). Downloading-disk format conversions. Call. User Group Software Automatic Update Service, \$7.50 per 2 volume set PP. 619-727-1015 24 hrs. 619-941-0925 info. 9-5. National Public Domain Software Center, 1533 Avohill, Vista, CA 92083.

TBKUG/Data COM Network supports CP/M-80, CP/M-86, Kaypro, S-100, IBM, and compatible users with public domain software via modem. We have three on-line databases holding over 40mby of CP/M and PC/MS-DOS programs available 24 hours at either 300 or 1200 baud. We specialize in CP/M disk utilities, ZCPR2 & 3, MEX, DOS utilities, Turbo Pascal, word processing, RCP/M utilities, BBS software, library utilities, catalog utilities, and much more. The Florida systems will soon be merging into one large multi-user system with many incoming lines. The TBKUG has 63 specific user disk volumes for Kaypro owners and over 5,000 files available by mail. We sponsor a monthly magazine that is distributed electronically by various national bulletin boards called the \$R/O Read Only. It has many product reviews, public domain update information, Turbo Pascal column, and others of interest to CP/M and DOS users. The TBKUG has been in existence for over two years and has more than 600 members worldwide. We have been mentioned in numerous Profiles' articles and proudly support the CP/M users of the world with high quality software. An application may be downloaded via modem by calling (813) 937-3608, or send a SASE to: TBKUG/DataCOM Network, 14 Cypress Drive, Palm Harbor, FL 33563. Annual dues are \$30.00.

Slicer Board For Sale. 8MHz Slicer system board. Includes MS-DOS operating system, BIOS/monitor disk, Slicer manual, disk drive cable, and two header to DB-25 cables for serial I/O. Works perfectly, need IBM compatible. \$500 or best offer. Jim (505) 299-1255 (NM). 27DA

Keyboards for computer builders - 83 keys, full ASCII; upper/lower case, all control characters, numeric pad, caps-lock, repeat, self-test! Brand new, hundreds sold already to builders of Apples, Big Boards, Xerox 820s. Parallel output, positive TTL logic, strobe. Uses only 106mA of +5 volts. Custom case available. 90 day warranty unmodified. Keyboard \$35. Documentation (21 pgs.)/cable package \$5. Spare custom CPU/ROM \$4. UPS included. Call/SASE for detailed spec sheet. Electrovalue Industrial Inc., Box 376-MC, Morris Plains, NJ 07950. (201) 267-1117.

20 Meg. CP/M hard disk computer TeleVideo 802H-20 for sale. CP/M 2.2, plus hardware specific backup, function key & keyboard buffer, programs. Other software including WordStar 3.3. Reduced to \$1500. J.G. Eckmann, 16463 S.W. Boones Ferry Rd., Lake Oswego, OR 97034, (503) 636-8155 M-TH 9-4. 27EC

Mitsubishi M4853 5.25" half-height floppy drive. Double-sided quad density, 96tpi, \$79 each. Seagate ST225 25 megabyte hard disk. New. \$475. Limited quantities. B.W. Systems, P.O. Box 9791, Austin, TX 78766, (512) 255-8350.

Big Board II, keyboard, monitor, printer, software, 5 floppy drives, extras, \$600. (503) 640-5367. 28MU

At last! - Fast, On-screen

FLOWCHARTS

And Organization Charts

Finally! An on-screen flowchart processor that knows about flowcharts and organization charts - not just another "screen draw" program that makes you do most of the work.

Interactive EasyFlow is a powerful full-screen graphics program dedicated to flowcharts and organization charts. This program allows you to easily compose charts on the screen.

Features: Text is automatically centered, character by character, within shapes as you type it. Lines are created by specifying the starting and ending points - the program automatically generates the route. Powerful editing facilities allow shapes and even entire rows and columns of shapes to be inserted or deleted; lines

(613) 542-7270 Ext 4

are automatically re-routed as necessary. •Large chart size (up to 16 shapes wide by 16 shapes high) allows very large flowcharts and organization charts to be handled with ease.

- Charts can be larger than the screen the window into the chart scrolls both horizontally and vertically as necessary. Flexible printer interface allows it to work with all printers, not just dot matrix printers. Wide charts can be printed in strips. Eighteen standard flowcharting shapes included. User defined shapes can easily be added.
- defined shapes can easily be added.

 The manual is extensive and includes many examples. On-line "help" facility provides immediate assistance at any time. Any number of titles can be placed on a chart.

 Commentary text blocks can be placed anywhere in the chart. Plus

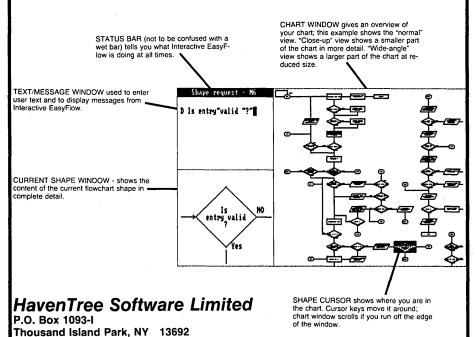
many more features than we can men tion here.

Requires an MSDOS / PCDOS machine equipped with an IBM compatible graphics adapter and at least 256K of memory. Runs under DOS 1; contains full support for DOS 2.

Only \$149.95 + \$2.00 S&H (USA/Canada), \$10.00 (foreign).

Payment by check, M.O., VISA, COD or Company PO.

The sample screen display shown below is typical of what you see while editing a chart. Other screen displays are provided for entering titles, changing options, getting "help" and so on.



By Gary Entsminger



Future Tense Editor

Vedit Plus For MS-DOS & CP/M

CompuView has released two new Vedits — one for CP/M computers and one for PC compatibles. They're bigger (24K and 31K, respectively), a little flashier (although Vedit's never been known for flash), and just as easy to use. They're appropriately titled "Vedit Plus."

The full screen editing mode in Vedit Plus is identical to Vedit, plus includes a lot more registers for storing text or files (0-9 and A-Z), multiple file editing, a calculator for integer arithmetic, operating system commands from within Plus (DIR, DE-LETE), an optional menu (on the CP/M "Plus"), online help, a much improved installation program (on the MS-DOS version), and an extensive macro programming mode.

Several macros come ready to use on the CP/M version — a menu, a file comparison, and a mailing list sort — and the Vedit Plus manual details how you can write your own. (My MS-DOS copy is a Beta Test version and doesn't currently come with ready-to-run macros, but does support the full macro programming mode.)

You can edit files of unlimited size concurrently (very handy for reusing some of the text in a file, editing book chapters, or outlining).

I've been using Vedit (for a year) and Vedit Plus (for 2 months) on a Kaypro, a PC (personal clone), and an AT. I like it. It's a fast, dependable editor with thorough manuals. Costs \$225.

For more info:

CompuView 1955 Pauline Blvd. Ann Arbor MI 48103

Exploring Pascal By Disk, By Book

If you're just starting to learn Pascal or if you want to dig deeper, a book on disk, "Fast Track To Pascal," and a book, "Complete Turbo Pascal," will be helpful.

"Fast Track To Pascal" requires MS-DOS and has the advantage of onscreen graphics (but doesn't take full advantage of them). You can page backward and forward, jump to any subject area (procedures, arrays, records, graphics, etc.), run demonstration programs, and take quizzes. But be careful, you can't abort a quiz once you start it.

I found the prose a little stiff but tolerable (lighten up, you sound like a committee of educators!), but the idea's good, and you'll learn a lot by playing with the demonstration programs.

"Complete Turbo Pascal," on the other hand, is just a book, but a very good one, aimed specifically at teaching Pascal via a useful, available compiler — Borland's Turbo Pascal.

Author Jeff Duntemann (technical editor at PC Tech Journal) argues that standards are fine, but in this case, Standard Pascal can't do anything. "That includes frills like graphics along with nonfrills like disk I/O. The people who developed the ISO Standard definition for Pascal weighed language utility against portability and decided that portability was more important. I disagree strongly; the purpose of a computer is to get a job done, whatever it takes."

Examples are written for MS-DOS and CP/M, so no one gets slighted. The prose isn't light here either — programmers are such serious types — but it's clear and informative.

If you're learning Pascal with Turbo, it's a good tutorial, and for \$10 extra you can get the example programs on disk.

If you've already gotten your feet wet, "The Complete Turbo Pascal" makes a good reference.

\$19.95 buys the book from your local bookstore.

\$10.00 buys the program disk from

Jeff Duntemann 805 Seaword Road Towson MD 21204

For more info about "Fast Track To Pascal" (costs \$39.95) contact —

Congenial Software 203 W. 16th St. Lumberton NC 919-739-3733

DSI-32 Corner

Lots happening at Definicon (makers

of the DSI-32 32032 plug-in board for the PC) this month.

Trevor Marshall, DSI-32 hardware designer, says they intend to release a Virtual Memory Unit and Unix System 5 by early December.

The Virtual Memory Unit will handle 16 megabytes. It requires some added hardware (a Memory Management Unit and possibly an Interrupt Control Unit) and new software (a systems upgrade). The additional memory will especially benefit FORTRAN programmers using the Green Hills compiler.

Green Hills FORTRAN currently requires 2 megabytes of memory because the compiler optimizes more highly than the Green Hills Pascal and C compilers and uses huge modules. Green Hills is working on a version of FORTRAN which will require less memory (both the Pascal and C compilers will run in 1 megabyte and in a limited way in 256K).

Unix System 5 will also require a hardware and software upgrade — an MMU, Interrupt Control Unit, and systems software. No price has been set yet for Unix System 5 or the Virtual Memory Unit.

Also, Definicon has upgraded their symbolic debugger — now it disassembles global symbols. Costs \$95.

Miscellaneous DSI Users Notes — There's a free hardware fix for boards with serial numbers below 20. Stops the CPU from overheating. And (also free) a new loader with full MS-DOS parse and subdirectory capability.

For more info contact —

Definicon Systems, Inc. 21042 Vintage St. Chatsworth CA 91311 818-341-5654

Inside The PC

If you already know more than a little about computers, and you want to read one book about the inner workings of the PC, then "The IBM Personal Computer From The Inside Out" by Sargent and Shoemaker is the one. I began reading it two weeks ago and still haven't finished; it's packed with information.

(continued next page)

(continued from page 95)

Starting from an overview/history of the PC, it covers beginning and advanced assembly language programming, digital circuitry — and such necessary subjects as handling I/O ports, a real-time clock interrupt scheme, data synchronization techniques, keyboard I/O, video display, controlling devices, monitoring devices, data communications, and building your own interfaces.

A useful example from one of the first chapters is a model layout for a simple assembly language program, setting up the segment registers, for the IBM Macro Assembler. See Figure 1.

To use this model for your own programs, replace the three lines of code beginning with "MOV DX,OFFSET MSG" with your own program, and replace the "MSGDB" with the variables and data you need.

"Inside Out" contains many good programming examples and numerous detailed drawings and explanations of PC hardware. In short, if you want to learn a lot about the PC, buy it (and read it patiently).

Have your bookstore order it from Addison-Wesley Publishing. It's \$16.95.

TASM

If you're just starting to learn assembly language programming on the PC, purchasing EDITASM, a macro assembler from Speedware, will make learning a lot easier (I wouldn't want to learn without it).

EDITASM (or TASM) has a built-in editor (which is not easy to distinguish from Turbo Pascal's), and signs on with a similar-looking menu of options (shown in Figure 2).

From the options menu you can choose whether to display the assembly to screen or printer, assemble to memory, wait if error, create a .OBJ or .COM file, and more.

The wait if error option is great for initial debugging. The assembler stops at the error, and after you key in an "escape," it places you in the editor at your mistake. Sounds like Turbo, doesn't it?

TASM purports to be MASM-compatible. I can't yet verify the claim, but

I've assembled short programs quickly and successfully (it's fun and speedy!). Bruce found one bug — TASM wasn't handling NESTED IF THEN ELSE STATEMENTS correctly — which Speedware promptly fixed. Uriah Barnett, vice president at Speedware, says they fix bugs as soon as they're reported. (Hooray for fixed bugs — keeps them from littering your system with buglets.)

TASM is an amazing product, essential for introductory programming, and assuming MASM compatibility, a major step forward for professionals. The built-in editor for interaction is the only way to fly.

TASM without .OBJ capability (won't let you assemble to .EXE files) costs \$49.95. Full macro assembler costs \$99.95.

For more info contact — Speedware 118 Buck Circle Folsom CA 95630 916-988-7426

Modula 2/86

Logitech's Modula 2 is out in an updated version (1.1) and remains microcomputer Modula state-of-the-art despite rumors of a Borland Modula.

Modula 2/86 is complete (albeit expensive and large) and easy to use. It features a native code compiler, an extensive library of standard modules, support for the 8087, support for REAL emulation, support for 1 megabyte of address space, access to underlying hardware and DOS functions, support for overlays, and a symbolic debugger.

<u> </u>				
Figure 1 - Minimal	Assembly	y Program		
DSEG MSG DSEG	SEGMENT DB 'hel ENDS	lo world\$†	;usually all ;data segmen	variables go in the
SSEG	SEGMENT DW	STACK 80 DUP (?)	;DOS will au ;a stack in	tomatically set up the stack segment
SSEG	ends			
CSEG	SEGMENT ASSUME C	S:CSEG,DS:DSEG		
MAIN		FAR DS AX, AX AX		address of program ent on the stack
	MOA	AX, DSEG	;then point	DS AT DATA SEGMENT
	MOA	DX,OFFSET MSG	;here's the	main program body
	MOV Int	AH,09 21H	;it's only 3	lines
MAIN CSEG	ret Endp Ends		;a far retur	n gets back to DOS
	END			
((end 1	isting))			
Figure 2 - Menu o	f Options			
Asse	n Source	Edit Source	Get Source	Write Source
Run	Codefile	Hexdump File	Kill File	List File
Symb	ol List	Irefer List	Directory	New Drive Dir
Ass	Options	Value	Quit	
Figure from Last i	Page - COI	NFIG.SYS COMM	IANDS	
Break Buffers		allows you to se		
COUNTRY		allows you to se lets you set cou		
DEAICE	;	lets you install	device driv	ers
FCBS		lets you set # f open concurrentl		blocks that can be
FILES	;	lets you specify	the max # o	f files that can be
LASTDRI		open concurrentl sets the maximum		rives you can access

It requires PC compatibility with at least 256K RAM, 2 drives, and MS-DOS or CP/M 86 (sorry, CP/M 80 guys, you'll still have to wait for Borland).

Unlike Turbo Pascal, Modula 2/86 doesn't have a built-in editor, so editing, compiling, linking, and executing require separate steps. And Modula 2/ 86 doesn't automatically generate a .COM file. You need to execute your creation with a program called "m2" or use LOD2EXE, a utility which produces a simple .EXE file, that comes with version 1.1.

If you need the flexibility of Modula 2 and need to write large Pascal-like programs, Logitech's Modula 2/86 is the compiler of choice. It's dependable, standard, and the manual and support (at Logitech) are excellent.

But if you're writing smaller programs and have been spoiled by Turbo's built-in editor and non-standard functions, you might want to stay with Pascal a little longer. It's cheaper and easier to use. Modula 2/86 costs a whopping \$495.

For more info contact -

Logitech 805 Veterans Blvd. Redwood City CA 94063

FORTH Interest Group

FIG has moved, but you can reach them at —

P.O. Box 8231 San Jose CA 95155

ICO And LAT Users' Group

If you're using Southern Pacific's single board computer (not the railroad), you might want to contact a users' group that's just organizing -

ICO-LAT-UG C/O Andrew P. Porter 774 Joyce Street Livermore CA 94550 415-443-4041


And That's Tidbits!

BACK UP YOUR BIG BOX

CP/M 2.2 COMPUTER A&T Computer \$450 Z-80, 765 FDC, 256K RAM (192K RAM DISK), centronics parallel, (2) RS-232, 5¼ SSDD drive, DR's CP/M 2.2 in ROM, 120VAC supply 3½ x 7 x 13 in.
Substitute DSDD Drive in above \$525
NEW COMPANION II A&T Computer \$750
64180 (280 superchip), 765 superchip, 256K RAM,
centronics parallel, (2) RS-232, 5¼ DSDD drive, as designed by Steve Ciarcia (Sept BYTE) with BIOS.
CIARCIA'S SBC-180 board only A&T \$370
SBC-180 A&T with BIOS\$500
METAL CABINETS with 120VAC supply, mounting space for drive, SBC-180 and modem.
PORTABLE BOX for 3½ drive
COMPANION BOX for 5¼ drive
WIDE BOX for (4) 5% drives
TALL BOX for (2) 8, (2) 514, (2) 31/2 drives
no supply\$160
INTERCONNECT WITH A.NET™ HARDWARE
RS-232 based *.node™, features channels for easy
NO-202 based indee , readings charmers for easy

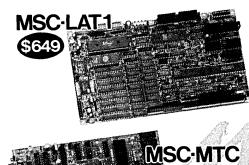
application. Uses existing serial read/write capabilities. Enhance with communications programs. A.NET EVALUATION KIT minimum A.NET purchase includes (3) *.nodes, 120VAC supply and tele-modular cables. Mix or Match. PC.NODE DB-25 female \$50





COMPANION COMPUTER

192 Deerfield Rd. Apex, NC 27502 Call: 919-362-6655



CP/M plus is a registered trademark of Digital Research Inc.
280 is a registered trademark of Zilog Inc.
Turbo Dos is a registered trademark of Software |2000 Inc.
Mountain Side Computer and ZENET are trademark of Southern Pacific Limited

Size: 10 × 6 inch 4 layered

England-Quanta systems 01-253-8423 03-662020 90-692-6297 Denmark-Danbit Finland-BB Soft India-Betamatix PVT Ltd. 0812-71989

ZENET NETWORK though twist pair

- byte on board (256K installed, 384K RAM DISK)
- LAN:ZENET port 800K baud CSMA CD twist pair bus type upto 500 meters
- Floppy: 3.5, 5 and 8 inch, d/s density, d/s sided and d/s track automatic desity/format checking
- Hard disk: SCSI interface on board
- Video: 80 × 24 characters (color) and 640 × 200 pixles color graphic 128K byte video RAM character set is dowloaded from disk
- Timer: battery back up calendar
- 6Mhz HD64B180 (Z80 upward compatible 1) 512K

MSC PCX

World Smallest Computer

• Full personal CP/M system in palm 4mhz Z80 256K RAM (128K RAM DISK)

- Serial: RS232C × 2 automatic baud rate checking
- Pararell: centronics type printer port
- Floppy: 3.5 inch micro floppy disk drive 800K byte (option 5, 3.5 inch drive d/s sided d/s track.automatic density checking)

Full futured CP/M plus system

- Z80 4mhz 128K Byte RAM Floppy: 3.5, 5 and 8 inch d/s density, d/s sided and d/s track upto 4 disk drives Automatic density/format check
- Serial: RS232C X 2
- Pararell: Centronics type, 16 bits I/O, 7/8 bit keyboard port
- Timer: battery back up calendar
- Video: 80 × 24 high speed CRT controller O.S.: CP/M plus bank version included

Manufacturer and international distributer SOUTHERN PACIFIC LIMITED

Sanwa Bldg., 2-16-20 Minamisaiwai, Nishi, Yokohama, JAPAN 220 Phone: 045-314-9514 Telex: 3822320 SPACIF J Advanced single board computer technology company

- Serial: RS232C × 2 and TTL × 1
- Pararell: centronics type, 16 bit TTL, 7/8 bit keyboard port (32 characters FIFO)
- O.S.: Turbo Dos, MP/M (multiuser) banked CP/M plus (single user)
- Size: 10 × 6 inch 4 layered Assembled and tested
- BIOS source code available
 Complete faster than other Z80SBC

8088 expansion card for LAT1 soon available

- O.S.: CP/M plus bank version
- BIOS source code available • Complete faster than other Z80SBC

MSC-MTC/P

Full assembled pcb of MTC Under \$189 in OEM quantity



BIOS source code available

- DRI CP/M plus manual \$50 New word word processor program for
- MSC-ICO ADD \$50

Complete faster than other Z80SBC



Expansion card for ICO RAM disk (upto 2M byte) and SCSI hard disk interface card for ICO with installation program

Write For A Free Info Today.

USA distributer


SOUTHERN PACIFIC (USA) INC.

P.O.BOX 4427, Berkeley, CA 94704-0427 U.S.A Dealer and distributer inquiries welcome

WE BRING ENGINEERS, SCIENTISTS AND THE IBM-PC TOGETHER



Modular Data Acquisition System



- 12-bit resolution
- 24-KHz throughput rate
- 16 channel SE, 8 DI
- LABSTAR Software \$690.00
- 8-bit resolution
- 30 KHz throughput rate
- 16 channel SE, 8 DI
- LABSTAR Software

\$490.00

IEEE-488 GPIB Multifunction Board



- Full GPIB controller capability
 Three 16-bit interval timers
- Inree 16-bit interva
- 24 digital I/O lines
- Software included \$495.00



Waveform Synthesizer Board



- Generates user-definable signal
- Up to 2000 points per envelop
- 200ns maximum output rate per point

\$795.00



QUA TECH, INC.

478 E. Exchange St. Akron, OH 44304 (216) 434-3154

INEXPENSIVE CP/M PRODUCTS

auring.

■ New warranted equipment only

■ Full product support

■ Fix for CP/M 8MB barrier

■ Special dealer and volume pricing

HARD DISK UPGRADE KITS

Internally installed

10MB \$ 995 20MB \$1,550 40MB \$2,550 70MB \$4,800

MAJOR SYSTEM UPGRADE FOR Z80 COMPUTERS — CP/M 3.0

CP/M 3.0 is a powerful upgrade system to CP/M 1.0 - 2.2 for those who require a fast and sophisticated programming, data processing and file serving system in stand alone or multiuser environments.

Features include Hitachi 64180 processor with NCR 5380 SCSI interface.

QUAD DENSITY FLOPPY DRIVE SUPPORT

Drives and PROM's available for any configuration including above listed hard disk kits.

> FORBES ENGINEERING 4023 N. 38th Ave. Phoenix, AZ 85019 CALL (602) 269-9514

IF YOU HAVE TWO OR MORE KAYPROS^{*}

THEY SHOULD TALK!

(* & MORROWS OR XEROX 820-IIS ALL IN THE SAME OFFICE.)

CONNECT THEM WITH THE LAN/ROVER™

The ADEVCO LAN/Rover is a full-feature Local Area Network system which enables KAYPRO CP/M computers to work together. Information from disk drives (including hard disks) can be exchanged with other computers (as many as 60 computers on a network.)

- TRANSFER FILES TO OR FROM REMOTE DISK DRIVES AND USE OTHER PRINTERS OVER 3,000 FEET AWAY.
- FULL SECURITY AVAILABLE WITH ENCODED PASSWORDS AND USER PRIVILEGES.
- FIELD-PROVEN TECHNOLOGY IN OVER 1000 INSTALLATIONS.

Each system includes hardware, software, cabling, full documentation and network management tips.

The LAN/Rover provides a low cost, finely engineered and reliable network for your KAYPRO and other computers. Phone or write for details.



3790 El Camino Real, Palo Alto, CA 94306, 415/493-7466

Kaypo, Morrow & Xerox are registered trademarks of the KAYPRO Corp., MORROW DESIGNS, & XEROX.

A Cube Root Function For Turbo Pascal

By Cheung S. Kwan

4514 Walnut St Philadelphia PA 19139

This is a quick and easy programming project that really does something. In fact, these kinds of little library functions often take the drudgery out of major projects. The key to finding roots quickly is in calculating the next guess. Cheung does this quite elegantly.

I'm a math student and often need to compute the third, fourth, or higher roots of numbers. When I was programming in MBASIC, this was no problem since MBASIC's ' $^{\prime\prime}$ ' operator allowed me to raise a number to any power. To find the cube root of x, just write " $^{\prime\prime}x^{\prime\prime}(1/3)$ " since raising a number to the (1/n)th power is the same as finding its nth root.

Turbo Pascal, my current language, has no such operator, and there is no easy way to find higher roots.

Editor's note: Here is an instance where the real world and mathematics are at odds. Give any guy a shovel and he'll swear that the higher roots are actually easier to find than the lower ones.

Anyway, I decided to put my math education to use and write a function to find the cube root of a number. This function can easily be modified to find the fifth, seventh, eleventh, and higher roots

Finding An Algorithm

Let's say we want to find the cube root of 16. If we let x be the cube root of 16, then the problem becomes that of solving the equation $x^*x^*x-16=0$.

The algorithm might go like this -

- 1. Pick an initial guess for x.
- 2. Plug it into the equation x^*x^*x-16 (from now on referred to as f(x)) and see how close our answer is to 0.
- 3. If it's close enough to 0, then our guess is close enough to the true value of the cube root of 16 to suit our purposes. (For most numbers, we can never get the exact answer since the cube roots of most numbers are irrational, that is, their decimal parts go on forever, never repeating.)
- 4. If it's not close enough, then we find a better guess and plug that in and see if that result is close enough. If it is, we stop.

5. If not, we continue until we find a number that yields a result that's satisfactory.

Example

For the cube root of 16, a good initial guess would be a number that falls between the square root of 16 and the fourth root of 16 since we know that the cube root of 16 falls between these two numbers. In Turbo Pascal we can get the fourth root of 16 by writing sqrt(sqrt(16)). So let's use the number that lies midway between these two numbers, i.e., 0.5*(sqrt(16) + sqrt(sqrt(16))), as our initial guess.

This number turns out to be 3 and, plugging this back into our equation x^*x^*x-16 , we get 11, not nearly close enough to 0. So now we look for a better guess.

Using Newton's Method, we can derive a better guess based on our previous guess. The mathematics of this is a little too complicated to go into here, but we can guarantee that if x0 is our previous guess, then x0-f(x0)/ f'(x0) is a better guess than x0.

F(x0) in this case is x0*x0*x0-16 and f'(x0) is the first derivative of f(x) at x0 or, 3*x0*x0. Substituting 3 for x0, we

get as our second guess 3-11/27, or 2 16/27.

Editor's note: Derivatives are easy to do. You just reduce the power by one and use the old power as a multiplier and drop the constant. E.g., the derivative of Y*Y*Y*Y*Y-30 (Y to the fifth - 30) would be 5*Y*Y*Y*Y (5 times Y to the fourth).

Then the process starts all over again. We plug 2 16/27 into f(x) and get the result 1.426205 which is a lot closer to 0 than 11 was but still not close enough. So we repeat the process until the result is close enough to 0 to suit our purposes.

In Sum

The above method is only one of several for finding the cube root of a number, but it's one of the fastest and simplest. And by making minor modifications to the code we can find just about any root of any number. Hence this function allows us, in a simple way, to make up for the lack of an '^' operator in Turbo Pascal.

```
Turbo Pascal Cube Root Function
    function cbrt (x:real):real;
      var a,b,c,d:real;
      function f(x,c:real):real;
        begin f:=x*x*x-c end;
      function df(x:real):real; { This is the first derivative of f(x) }
        begin df:=3*x*x end;
      begin
        if x=0 then cbrt:=0 else
          begin
            c:=abs(x)
            b:=sqrt(c);
            if c>1 then d:=c*1E-11 else d:=1E-11;
                    { This sets our error tolerance. If c > 1, d = c^*1e-11
                      instead of d = 1e-11 because if c is large enough, then
                      Turbo Pascal can not calculate an accuracy close enough
                      to 1e-11 to stop our loop below. For example, if we want
                      the cbrt(1e21), Turbo Pascal will yield 10000000.000
                      (11 digit accuracy) which, when plugged back into our
                      function, cannot yield an accuracy approaching 1e-11. }
            a:=0.5*(b+sqrt(b));
              b:=f(a,c);
              a:=a-b/df(a);
            until abs(b)<d;
            if x<0 then cbrt:=-a else cbrt:=a
          end
      end:
```

UPGRADES - FROM \$49.95!

If you're one of the many proud owners of 8-bit CP/M micros. boy have we got software for you! Our ConIXIM line of products can upgrade your system with more capabilities than any costly hardware could provide. Here is where the exciting new CP/M software is being developed. See for yourself:

ConIX Operating System: Adds more advanced UNIXTM-like features to any 48K+ CP/M-80 or compatible micro than ever before. Runs with CP/M for 100% software compatibility. Replaces the CCP, providing a greatly superior user interface for increased power, productivity, and ease of system use. ConIX is a total upgrade for CP/M! Look at these features:

I/O Redirection and Pipes (uses memory or disk), perfected User Areas, Command and Overlay-File Path Searching, automatic end-of-screen pause, 8Mb Print Buffering, 22 new BDOS SysCalls, User-Definable Function Keys, "Virtual" disk vesters Archives with time date champ (cause over 50% disk) system, Archiver with time-date stamp (saves over 50% disk), over 100 built-in commands, On-Line Manual, and even more! Uses only 1/2K TPA, 0-27K disk min. 60-second installation!

ConIX Programming System: Enhances the basic ConIX system by adding an extensive shell command programming language with conditionals, loops, subroutines, labels, nesting, interrupt processing, error traps, and debugging facilities. Design intricate menu systems. Includes a special "compiler" that provides string and numeric variable substitution, an integer math package, a relocatable code generator, and more!

ConIX Pull-Down Menu System: Provides a user-friendly interface to all programmable ConIX option settings. Fully menu-driven, with helpful prompts and built-in plain-English explanations of all menu functions. Pulls-down with only one keystroke at the system prompt level. Source code included!

ConIX Library 1 - XCC Utilities: Over 25 utilities written in the ConIX shell language, including hierarchical directories with overlay - adds pathname capability to existing software, interactive debugger, move/copy/link multiple files, print files with pagination, review disk files for deletion, unerase disk with stats, full-screen TYPE, and more. Source code included! Provided with executable modules for ConIX basic system.

"(ConIX) goes a great deal farther in flexibility than any other CP/M shells. . . this system has all of its competitors beat." As reviewed in Computer Language, June 1985.



SPECIAL NEW LOW PRICES!

You have a CP/M computer - and you don't own ConIX? What are you waiting for? Lower prices? Well, if our initial price of \$165 kept you back, you should have no reason to suffer along with plain-old CP/M any more! LOOK!

- ConlX Basic System: List \$99.95, Special only \$49.95
 ConlX Programming System: List \$99.95, Special only \$49.95
 Both Systems 100% Complete: List \$165, Special only \$79.95
 ConlX Pull-Down Menu: List \$35, FREE with any ConlX system

- ConIX Library I: List \$49.95, with any ConIX system only \$34.95
- Manuals Only: 70% off the applicable complete product price

Prices include manual, 8" disk, and user support. 544" conversions 48TPI \$6, other \$10. Shipping: \$4.50 UPS, \$10 Canada, \$15 overseas. NY residents add sales tax. Dealers wanted - special incentives!



Computer Helper Industries Inc. P.O. Box 680 Parkchester Station, NY 10462 800-628-2828 X513 24hr. order hotline - COD only 212-652-1786 M-F:10-6 sales/technical staff

"We're helping your computer work better for you! UNIX: AT&T Bell Labs, CP/M: Digital Research, ConIX: Computer Helper Ind.

Digital dynamics

- NEW SEETIME has alarms! You can set up to 4 alarms, each containing date, time & message.
- NEW Screen saver feature turns off the screen after a set time with no keyboard activity.
- NEW Configuration program to set SEETIME parameters:
- time/date location on screen
- military or civilian display format
- cursor blinking or steady
- screen saver timeout
- **SEETIME** can input the time or date into any program, print the screen and display alarms.
- **SEETIME** is part of TIMEPRO:
 - APPT personal schedule manager
 - TD file time/date stamping & backup
 - LOG computer usage logging

TIMEPRO runs on '84 & later Kaypros with Kaypro, Kenmore or Advent clocks.....\$74.95 SEETIME upgrade for TIMEPRO owners...\$14.95

> (206) 772-0291 Visa, MasterCharge 12448 83rd Ave S., Seattle WA 98178

The professional

Now UNIFORTH is better than ever!

It's been upgraded to the FORTH-83 Standard and extended with lots of new programming tools that will save you time and frustration:

- No vague error messages.
- No jumping back and forth between UNIFORTH and your operating system.

it's all there, in one comprehensive package:

- * Prioritized Multitasking * Multi-file Video Editor
- * Floating-Point Arithmetic * Powerful String Package * Text File Support

Plus, the ability to copy files, search directories, compile . . . whatever!

The Professional comes with a unique 500-page Users/Programmers Guide that will lead you painlessly from the basics to the heart of FORTH. You'll find lots of examples and programming hints inside the ivory slip case.

Need more? Some of the options we offer include:

- * Telecommunications
- * Graphics
- * Cross-Compilers

* Star Catalogs

The UNIFORTH Professional is available for most personal computers and DEC mini-computers. Prices start at only \$1951

For more information, call or write for our free 16-page catalog. We guarantee that you'll enjoy using UNIFORTH, or your money back!

UNIFIED SOFTWARE SYSTEMS

NEW --->>>> P.O. Box 21294, Columbus, OH 43221-0294 <<<<--- NEW Call (301) 552-9590 for new number

8" CP/M 80 Disks from Micro Cornucopia

USERS DISK #2 1-Two single disk drive copy programs, both with

2-Crowe Z80 Assembler source

3-New Crowe.COM file, debugged version

4-New CBIOS with parallel print driver & other extensions for CP/M 1.4 & 2.2 5-Disk mapper with source

USERS DISK #3

1-EPROM burning software for BB 1 2-Reset bit 7 (unWordStar a file) 3-Disk file CRC checker 4-New fast copy program & source 5-DU77, disk inspector/editor 6-FINDBAD, isolates bad disk sectors 7-Print fancy page headings

USERS DISK #4

1-CBIOS, custom bios for Tandon drives 2-ZCPR, dynamite CCP checks drive A for missing .COM files; improved commands 3-ZCPRBLOC, identifies CCP location

USERS DISK #5

1-CAT, disk cataloging routines 2-Modem 7 for Port A 3-Modem 7 for Port B 4-PACMAN, the arcade game 4-FACMAN, the arcade game
5-FAST, buffers the disk to speed up assemblies
6-NOLOCK, removes BB 1 shift lock
7-VERIFY, cleanup & verify a flaky disk
8-DUMPX, enhanced for BB 1
9-UNLOAD, create .HEX file from .COM file

HSERS DISK #6

1-REZ, 8080/Z80 disassembler, TDL mnemonics 2-PRINTPRN, prints Crowe listings 3-RUNPAC, run-time utility package for 8080 assembly language programs. Has 51 functions. Includes

source which assembles under ASM 1-CHNGPFM, PFM monitor mods 2-TERM, terminal routines let you set up BB as simple terminal, as a file receiver, or as a file sender

3-Checkbook balancing package 4-Disk Utilities - copy to memory, from memory, and

USERS DISK #8

1-BDSCIO, custom BDSC I/O for BB 1 (both .h and .c) 2-YAM, Yet Another Modem program in source & COM form. Turns BB into paging intelligent terminal, complete with printer interface, baud rates to 9600 3-ROFF, text formatter 4-SIGNS, prints large block letters

USERS DISK #9

1-ADVENTURE, expanded 550 pt version 2-Keyboard translation program 3-CBIOS, serial & parallel printer interface 4-EPROM programmimg package for BB II, for 2732s

USERS DISK #10 - Lots of Disk Utilities

1-REBOOT, sets up the CP/M auto load 2-SWEEP, directory/file transfer routine 3-A, Lets BB I recognize a double sided drive as one drive with 494K of usable space 4-FIX, super disk utility, does everything, much easier to use than DU77 5-Compare files routine 6-UNERA, retrieve erased files 7-FIND, check all drives on system for a file 8-MENU, menu program for CP/M 9-NEWCAT, enhanced disk catalog program
10-Single drive copy program that does track by track copies rather than file by file

USERS DISK #11 - Printer Utilities

1-Microline 92 printer routine 2-Graphics display package for MX-80 with Graftrax, 3-Epson MX80 setup for BB I with 59.5K CP/M

USERS DISK #12 - Games for BB I

1-ALIENS, a fast, exciting arcade game 2-ZCHESS, chess with a 1-6 level look ahead 3-MASTERMIND, match wits with the computer 4-BIO, Biorhythm charts complete with graphics on 5-LIFE, so fast it's real animation! 6-CRAPS, see how much you'd lose in Vegas 7-WUMPUS, a caver's delight, kill the Wumpus or be

8-PRESSUP, similar to Othello 9-Games, 7 games in one program, includes blackjack,

USERS DISK #13

1-ZZSOURCE, disassembles to real Zilog mnemonics 2-EX14, superset of submit or supersub 3-MOVPATCH, lets you use MOVECPM on other copies of CP/M 4-XMON, 3K expanded BB I monitor, use in ROM or

as overlay
5-CURSOR, prompts you for cursor char you want
6-UMPIRE, very fancy RAM test
7-ZSIDFIX, display improvement for ZSID
8-PIPPAT, modify PIP so you can reset system from

9-@, Lets you use the BB as a calculator, including

10-SORT, sort package written in C80

USERS DISK #14 - BB II Software

1-PRO32, latest 2732 reader & programmer 2-SMODEM2, lets BB II talk to Hayes smartmodem 3-GRAFDEMO, demonstrates BB II graphics (in 4-ATTRTEST, demonstrates BB II graphics (in JRT 5-INITSIO, initializes port B for 300 or 1200 baud 6-MENU, displays menu of .COM files, enter number to run file 7-SETCLK, sets realtime clock built into BB II 8-PRINT2, modified print which accesses BB II clock 9-BOX, draws a thin line box on screen 10-ALIENS, space invaders arcade game 11-LISTSET, printer interface, auto-enables RTS, ig-

USERS DISK #15 - Word Processing

nores DCD

1-EDIT, very fancy line editor similar to EX (Unix) 2-TED, simple minded line editor 3-TTYPE, typing training program written in BASIC 4-TINYPLAN, very simple-minded spreadsheet. 5-C80 Text Utilities 6-CHOP, cuts off file after N bytes 7-ENTAB, replace spaces with tabs where possible 8-MS, double or triple spaces a file to output 9-RTW, removes trailing spaces from file 10-TRUNC, truncates each line to specified length 11-WRAP, wraps at column 80, plus pretty pretty printing, page #s...

USERS DISK #16 - BB I Modem Software 1-RCPM27, list of U.S. bulletin boards

2-SMODEM, interfaces BB I with Hayes Smartmodem 3-PLINK66, easy to use with non-CP/M host 4-BBPAT, menu selection of BAUD rate, bits/char, 4-BBFA1, mona parity, & stop bits 5-MODEM 7+, Modem 7 plus BBPAT, lets you talk to

8"Users Disks.....\$12.00 each

USERS DISK #17 - Small C Version 2

SMALLC2, this substantially expanded version of Small C now includes for, goto, label, switch (case); external declarations; new preprocessor commands; expanded I/O includes redirection; initializers; plus 12 new expressions. The I/O and runtime libraries have been greatly expanded (including printf). Source & documentation on one disk.

USERS DISK #18 - FORTH

IFORTH, this is Idaho FORTH which can be burned into ROM or loaded from disk. It replaces the PFM monitor & handles all the monitor functions.

USERS DISK #19 - BB I Double Density

New BB I Monitor, BIOS, character ROM, Winchester Interface, ZCPR, and formatter from Trevor Marshall. See BB I expansion article in Issue #11.

USERS DISK #20 - Assemblers

CROWEASM: This is the Crowe assembler modified so that it runs on any CP/M system (including the BB I, BB II, Xerox...). LASM: This assembler is similar to the ASM that comes with CP/M except that it can link the ASM that comes with CPIM except that it can link files at assembly time. PRINTPRN: Print routine for CROWEASM.PRN files. LIBRARY: Utilities which let you combine many files into one, then you can run, type, or extrace any file within the larger system.

USERS DISK #21 - Winchester Utilities

BACKUP: Helps you back up the winchester onto multiple floppies. FLOPCOPY: Lets you make floppy copies (with only one floppy drive). BIGBURST: Backs up a very large winchester file onto multiple floppies.
MULTCOPY: Use this like PIP but it prompts you to
change disks. Accepts ambiguous file names. MDIR: Displays files in all user areas on selected drive.

USERS DISK #22 - Pascal Compiler

This is a real Pascal compiler. It supports only a subset of the language (no records, pointers, booleans, reals or complex) but it generates a real .COM file. Everything is on this disk: the compiler, its source, example programs and documentation.

USERS DISK #23 - Xerox Utilities

This disk contains Xerox specific utilities including a screen drump from Wayne Suga (with source); modifications for the SWP package including ZCPR, a new monitor, and a clock/calendar from Mitch Mlinar; and Jim Mayhugh's new monitor (see issue 19). A very special disk for Xeroxers.

USERS DISK #24 - Prowriter Graphics

This is a complete Prowriter printer graphics package written by the same Micro C subscriber who wrote the MX-80 graphics package. Plot points, lines, circles, boxes, and more. Examples, documentation.

USERS DISK #25 - Z80 Macro Assembler

This is a real Z80 macro assembler! Syntax closely follows RMAC and MAC. Also includes pseudo-ops to support conditional assembly etc. No phase or relocata-

USERS DISK #26 - BB II CP/M 3.0 Banked BIOS/ Winchester Support CP/M 3.0 Banked BIOS implementation for

the BB I. Roy Epperson's software to support the Adaptec ACB-4000 SCSI and the Rodime R204 5' Winchester on the BB II (see issue #19). Plus more

USERS DISK #27 - BYE Remote CP/M System

BYE programs to run your BB I, BB II, OR XEROX 820-I as a remote CP/M system using a Hayes Smartmodem compatible modem. Includes programs to allow restricted access.

USERS DISK #28 - VFILER and Extended Single

VFILER is a screen-oriented file manipulation utility, similar to SWEEP, CLEAN, and DISK. Also, Larry Blunk's documentation and software for implementing extended single density (334K) on eight inch disks.

USERS DISK #29 - MODEM740

The latest incarnation of the immortal MODEM7 program. Too many features to list. Versions for both ports of BB I (Xerox 820) & BB II.

We Also Have 8" Disks For CP/M 86 **Ask For Catalog**

MICRO CORNUCOPIA

P.O. Box 223 • Bend, Oregon 97709

Order Number 9-5 PST (503) 382-5060 • Technical Information 9-Noon PST Only (503) 382-8048

BOOKS, MAGAZINES, AND T-SHIRTS FROM MICRO C




Inside CP/M
By David Cortesi
\$27.95 US, Can, Mex
\$37.95 (Other Foreign)
This is one of the best
books on CP/M for everyone, users and programmers. It's our reference
here at Micro C.



Your Fortune in the Micro computer Business

By Victor Wild \$26.45 (US, Can, Mex) \$36.45 (Other Foreign) This is the best, most complete collection of working for yourself information We've found.



ORDER YOUR MICRO C T-SHIRT TODAY!

These two-color tan shirts are the perfect software. Sizes S, M, L, and XL.
Only \$6.95 ppd. (\$8.50 all foreign).



MICRO CORNUCOPIA MAGAZINE



The Small C Handbook

By James Hendrix \$17.95 (US, Can, Mex) \$22.95 (Other Foreign) If you really want to solve the mysteries of the Small C compiler (or compilers in general) you'll want this book. **Subscription Rates**

Inside information on the latest processors and languages.

MICRO CORNUCOPIA ORDER FORM

			PRICE EACH		
QUANT.	DESCRIPTION	U.S.	CAN & MEX	OTHER	TOTAL
	SUBSCRIPTION (6 issues per year) ☐ New ☐ Renewal	1 yr. \$16	□ \$22	□ \$30	
	USERS DISKS: please specify f's	\$12	\$12	\$12	
	KAYPRO SCHEMATIC PACKAGES please specify F's	\$20	\$20	\$20	
	BACK ISSUES: please specify I's	\$3	\$3	\$ 5	
!	T-SHIRT (specify S,M,L,XL)	\$6.9 5	\$8.50	\$8.50	
	FREE CATALOG				
	OTHER ITEMS:				

NAME COMPANY	
ADDRESS	
CITY	
STATE	

☐ Check or money order enclosed (U.S. funds only drawn on a U.S. bank) Prices include postage (Air Mail for Other foreign)

Make checks payable to: MICRO CORNUCOPIA

Micro Cornucopia? ☐ yes ☐ no

What kind of computer do you own/operate?

Card No	Signature
El visa El Mastercara	o de la companya de

TOTAL

MICRO CORNUCOPIA

P.O. Box 223 • Bend, Oregon 97709

200 0040

Order Number 9-5 PST (503) 382-5060 • Technical Information 9-Noon PST Only (503) 382-8048



The Micro C MS-DOS Library

MS-1 Essential Utilities

SWEEP, LU86403, DSKRTN, LDIR103, WHEREIS, SQUEEZE, UNSQUEEZE, WASH

MS-2 Cheap Assembler & Disassembler

CHASM, ASMGEN, MEMBRAIN, UNWORDSTAR, FSPOOL, RAMDISK, SDIR, SDIR SOURCE

MS-3 Adventure

The original and most cussed adventure in C, with source.

MS-4 Single User RBBS

A decent bulletin board with source.

MS-5 File & Directory Utilities

UTIL, Z, VTYPE, ST, PŘOTECT, UNPROTECT

MS-6 fig FORTH

We combined fig FORTH source (MS-7) with this disk so you get both on one disk for \$12.00.

MS-8 Super Games

CASTLE, a graphic and conversational adventure, TREKRUN Star Trek Command adventure, and BOUNCING BABY (a finger exercise).

MS-9 PC Musician, Pascal Games, Calculator

You might call this an educational disk. PC MUSICIAN teaches you music while you're writing songs. They play right on the PC. 15 PASCAL GAMES with source. The games aren't memorable but they are good examples of Turbo code. PORGRAMMER'S CALCULATOR shows the internal workings of a stack, memory, and registers.

MS-10 Modems

QMODEM and KERMIT

MS-11 Multi-User RBBS 12.3

Multi-user Remote Bulletin Board System with source disk (MS-12) included free.

MS-13 Editor & Formatter

ROFF4, PC-WRITE, and manuals on disk. Very popular freeware.

MS-14 FORTH 83

All disks are PC Standard DS/DD 360K — \$12.00 each, ppd.

MICRO CORNUCOPIA

P.O. Box 223 • Bend, Oregon 97709

Order Number 9-5 PST (503) 382-5060 • Technical Information 9-Noon PST Only (503) 382-8048

ADVERTISER'S INDEX

Adevco, Inc98	3
Adevco, Inc98 Advanced Concepts Engineering59 Ampro Computers	,
Ampro Computers 72, 73	3
Anaheim Software31	
Andratech88	
Aprotek	
BD Software77	
BV Engineering47 Biegun & Associates88	
Biegun & Associates88	5
Borland International Inside Front Cover	r
Brooke Computer	
Cal-Tex	,
Cascade Electronics11	
C.C. Software82	
Colonial Data8, 9	
Companion Computer97	
Computer Helper Industries 100	
Computer Surplus Store83	
Computing Technology85	•
Corvatek35	•
Craig's Computers67	
The Data Mill	
Desktop Publishing	
Digital Dynamics100	
Digital Research	
Dr. Dobb's	
Earth Computers12	!
Echelon, Inc	;
EcoSoft	
Emerald Microware32	?
Epic Sales64	ŀ
ERAC Co80)
Ferguson Engineering28	
Forbes Engineering98	3
Gemini Electronics	3
Haventree Software	ļ
Hawthorne Technology59)
The ICU Group27	•
Illuminated Technologies 17	,
Integral Systems77	•
Integrand	,
Kamasoft63	3
Kenmore Computer Technologies 89)
Kamasoft63 Kenmore Computer Technologies89 L.A. Software69	•
L.A. Software) -
L.A. Software69 Laboratory Microsystems74 L-Band Systems7)
L.A. Software69 Laboratory Microsystems74 L-Band Systems7)
L.A. Software	r
L.A. Software 69 Laboratory Microsystems 74 L-Band Systems 7 Manx Software Back Cover Micro-Art Programmers 86 Micro-Code 31) l r
L.A. Software 69 Laboratory Microsystems 74 L-Band Systems 7 Manx Software Back Cover Micro-Art Programmers 86 Micro-Code 31) l r
L.A. Software 69 Laboratory Microsystems 74 L-Band Systems 7 Manx Software Back Cover Micro-Art Programmers 86 Micro-Code 31) l r
L.A. Software)
L.A. Software)
L.A. Software)
L.A. Software 68 Laboratory Microsystems 74 L-Band Systems 7 Manx Software Back Cove Micro-Art Programmers 86 MicroCode 31 MicroComputer Systems 92 Micro Cornucopia 90 91 101 102 103 MicroGlyph Systems Back Cove Micromint 56 Microprocessors Unlimited Back Cove MicroSphere 48)
L.A. Software 68 Laboratory Microsystems 74 L-Band Systems 7 Manx Software Back Cove Micro-Art Programmers 86 MicroCode 31 MicroComputer Systems 92 Micro Cornucopia 90 91 101 102 103 MicroGlyph Systems Back Cove Microprocessors Unlimited Back Cove Microprocessors Unlimited Back Cove MicroSphere 48 Micro Supply 36 37)
L.A. Software 68 Laboratory Microsystems 74 L-Band Systems 7 Manx Software Back Cove Micro-Art Programmers 86 MicroCode 31 MicroComputer Systems 92 Micro Cornucopia 90, 91, 101, 102, 103 MicroGlyph Systems Back Cove Microprocessors Unlimited Back Cove Micropprocessors Unlimited Back Cove MicroSphere 48 Micro Supply 36, 37 Mitek 7)
L.A. Software 68 Laboratory Microsystems 74 L-Band Systems 74 L-Band Systems 74 Manx Software Back Cove Micro-Art Programmers 86 MicroCode 31 MicroComputer Systems 92 Micro Cornucopia 90, 91, 101, 102, 103 MicroGlyph Systems Back Cove Micromint 56 Microprocessors Unlimited Back Cove MicroSphere 48 Micro Supply 36, 37 Mitek 7 Occo 60)
L.A. Software 68 Laboratory Microsystems 74 L-Band Systems 7 Manx Software Back Cove Micro-Art Programmers 86 MicroCode 31 MicroComputer Systems 92 Micro Cornucopia 90, 91, 101, 102, 103 MicroGlyph Systems Back Cove Micromint 56 Microprocessors Unlimited Back Cove Micro Supply 36, 37 Mitek 7 Occo 60 Ordinate Solutions 89) ' ' ' ' ' ' ' ' '
L.A. Software 68 Laboratory Microsystems 74 L-Band Systems 7 Manx Software Back Cove Micro-Art Programmers 86 MicroCode 31 Micro Cornucopia 90, 91, 101, 102, 103 MicroGlyph Systems Back Cove Microprocessors Unlimited Back Cove Microprocessors Unlimited Back Cove MicroSphere 48 Micro Supply 36, 37 Mitek 7 Occo 60 Ordinate Solutions 89 Orr Corp. 63) ' ' ' ' ' ' ' ' '
L.A. Software 68 Laboratory Microsystems 74 L-Band Systems 7 Manx Software Back Cove Micro-Art Programmers 86 MicroCode 31 MicroComputer Systems 92 Micro Cornucopia 90, 91, 101, 102, 103 MicroGlyph Systems Back Cove Micromint 56 Microprocessors Unlimited Back Cove Micro Supply 36, 37 Mitek 7 Occo 60 Ordinate Solutions 89) ' ' ' ' ' ' ' ' '
L.A. Software 68 Laboratory Microsystems 74 L-Band Systems 74 L-Band Systems 74 Manx Software Back Cove Micro-Art Programmers 86 MicroCode 31 MicroComputer Systems 92 Micro Glyph Systems Back Cove MicroGlyph Systems Back Cove Microprocessors Unlimited Back Cove Micro Supply 36, 37 Mitek 7 Occo 60 Ordinate Solutions 89 Orr Corp. 63 PC Tech Inside Back Cove Periphco 55) ' ' ' ' ' ' ' ' '
L.A. Software) , , , , , , , , , , , , , , , , , ,
L.A. Software) ' ' ' ' ' ' ' ' '
L.A. Software)
LA Software 68 Laboratory Microsystems 74 Hand Systems 7 Manx Software Back Cove Micro-Art Programmers 86 MicroCode 31 MicroComputer Systems 92 Micro Cornucopia 90, 91, 101, 102, 103 MicroGlyph Systems Back Cove Microprocessors Unlimited Back Cove Micro Supply 36, 37 Mitek 7 Occo 60 Ordinate Solutions 89 Orr Corp 63 PC Tech Inside Back Cove Periphco 55 Phenix Co 84 PluPerfect Systems 48 Poor Person Software 21 Qua Tech 98)
L.A. Software) '
LA Software)
L.A. Software)
LA Software)
LA Software)
LA Software) · · · · · · · · · · · · · · · · · ·
LA Software)
LA Software)
LA Software)
LA Software)
LA Software)
LA Software)

The Last Page

By Gary Entsminger

If you know how to use BATCH (or SUBMIT) files, you can avoid redundancy and eschew obfuscation. (Let me repeat that...)

BAT And SUB

Both MS-DOS and CP/M allow you to execute programs from special files that have the extensions .BAT (in MS-DOS) or .SUB (in CP/M). You create these BATCH or SUBMIT files with your editor or (in MS-DOS) at the command line.

For example (in DOS), you can link an assembled source file (a .OBJ file) into a .EXE file and then use EXE2BIN to convert it from an .EXE to a .COM file by writing a batch file, EXAMPLE.BAT —

LINK ASMFILE EXE2BIN ASMFILE

Then to execute EXAMPLE.BAT enter EXAMPLE at the DOS command line. MS-DOS has its batch (submit) function built in, so you run a .BAT file just as though it were a .COM or .EXE file.

Note: .EXE files are the default type and can be very large. .COM files are limited to 64K total but load and execute faster than .EXE files. So for smaller programs, it's an advantage to convert them into .COM files.

In both MS-DOS and CP/M you can add parameter substitution within the batch (submit) files. To substitute the first parameter on the command line into the file, you use %1 in MS-DOS and \$1 in CP/M. (Curiously, under MS-DOS, \$0 is the name of the .BAT file itself.)

Thus, if CPYBAK.BAT contained:

COPY %1.ASM %1.BAK TYPE %0.BAT

and you entered on the MS-DOS command line:

CPYBAK ASMFILE

then MS-DOS would do the following:

COPY ASMFILE.ASM ASMFILE.BAK TYPE CPYBAK.BAT

Of course, there are %2, %3, and \$2,

\$3, and so on. Each parameter is the next entry on the command line when you call the .BAT or .SUB file.

AUTOEXEC.BAT And CONFIG.SYS

If you need to execute the same batch of files every time you boot, you can have DOS and CP/M do it automatically — with an AUTOEXEC.BAT. It's similar to other .BAT files, except the command processor searches for it at boot time. And if it finds it, executes it before giving you the green light, the A>.

For example, in MS-DOS I use AU-TOEXEC.BAT and CONFIG.SYS to autoinstall SideKick, Uniform, and to partition off part of memory as a RAMdisk.

CONFIG.SYS contains the commands MS-DOS uses to configure your system at boot time. If you don't write your own CONFIG.SYS file, DOS will assign default values for the configuration commands. (See "Tidbits" for a list of CONFIG.SYS commands. DEVICE, FCBS, COUNTRY, and LASTDRIVE are new commands in 3.0.)

When you boot DOS, it looks for a CONFIG.SYS file just before it looks for an AUTOEXEC.BAT.

In 3.0 we can use DEVICE, one of the CONFIG.SYS commands, in a CONFIG.SYS file to add SideKick, Uniform, and a RAMdisk at bootup (who says man won't use all that RAM?)—

SK
DEVICE = UNIFORM.SYS AT + DR = 1
FC = 1 INDEVICE = MEMBRAIN.SYS

By using several disks and several different AUTOEXEC.BAT and CON-FIG.SYS files you could vary your system from task to task, improving your efficiency while preserving your fingertips.

CRC And COMP

At Micro C we use a BATCH file, CRC1.BAT, to verify the programs on the public domain disks we distribute. First, we create a file called CRCKLIST.CRC and rename it to L.CRC.

Micro C Staff

CRC *.* f
RENAME CRCKLIST.CRC L.CRC

CRC creates a unique code (X^16 + X^15 + X^13 + X^7 + X^4 + X^2 + X + 1) for each file on the disk and writes the code into a file named CRCKLIST.CRC. Unlike the CP/M public domain program, CRC, MS-DOS's public domain version doesn't compare the files on a disk with the CRCs in the CRCKLIST.CRC file.

But we can rename CRCKLIST.CRC to L.CRC so it won't be overwritten when CRC creates another CRCKLIST.CRC. Then you can compare the new CRC file with the one we created. We put CRC2.BAT on each disk to handle this. It contains:

CRC *.* f
COMP CRCKLIST.CRC = L.CRC


Summing, Not Slumming

This is by no means all there is to BATCH processing. But it should whet your appetite. With IF, GOTO, FOR, ECHO, PAUSE, and REM subcommands, BATCH is very powerful.

Nearly anything that you repeat over and over (e.g., compile/assemble/link) can be combined into a .BAT or .SUB file. Now if only we could run the following .BAT file:

FOR ARTICLES – GOOD EDIT
IF NO COLUMNS CALL COLUMNISTS
GOTO TYPESETTING
REPEAT FOREVER





PLUS PC COMPATABILITY!

Features:

- 8 MHz 80186 microprocessor with true 16-bit data bus.
- True PC compatability with our own custom ROM BIOS and PC cardslots for the video of your choice.
 - Standard 512K zero wait DRAM, 640K or 1M options.

8087 numeric coprocessor port.

- On-board floppy disk controller for up to four 51/4" drives.
- On-board SASI hard disk controller port.

FOR MORE INFORMATION CONTACT:



P.O. Box 128 904 North 6th Street Lake City, MN 55041 (612) 345-4555

COD, VISA, MASTER CARD, CERTIFIED FUNDS

Kits

1/2 Height Floppy Disk Drive\$ 125.00

NEW LOWER

Total Solutions:

• 51/4" 48 TPI DS

Assembled and Tested Systems

- Quantity Discounts Upon Request
- Call For Info on Add-Ons, Hard Disks, Etc.

PROMPT DELIVERY!!! SAME DAY SHIPPING (USUALLY)

OUTSIDE OKLAHOMA: NO SALES TAX

V20 CPU JPD70108D-8 \$16.00 8087-2 Math Coprocessors 140.00 DYNAMIC RAM ONE PRICES SHOWN IS 256Kx1 D-RAM @ 5.15 THERBOARD KITS: IBM P Compaq Portable & Plus: 256K 64Kx4 150 ns \$8.45 256K 256Kx1 120 ns 3.25 256K 256Kx1 150 ns 2.47 128K 128Kx1 120 ns 5.20 64K 16Kx4 150 ns 2.75 64K 64Kx1 150 ns 1.00 **EPROM** 27C256 32Kx8 250 ns \$9.99 QUANTI VEW! 10 100. 27256 32Kx8 250 ns 4.75 Kbyte I 150 & 1 27C64 8Kx8 150 ns 3.99 2764 8Kx8 250 ns 2.25 STATIC RAM 6264LP-158Kx8 150 ns \$3.25

OPEN 61/2 DAYS: WE CAN SHIP VIA FED-EX ON SAT.

ORDERS BY DELIVERY

MasterCard/VISA or UPS CASH COD ∞ $q_{\rm LL}$ Factory New, Prime Parts MICROPROCESSORS UNLIMITED, INC. 24,000 S. Peoria Ave., (918) 267-4961 BEGGS, OK. 74421

Prices shown above are for Nov. 18, 1985

Please call for current prices. Prices subject to change. Please expect higher or lower prices on some parts due to supply & demand and our changing costs. Shipping & insurance extra. Cash discount prices shown. Orders received by 6 PM CST can usually be delivered to you by the next morning, via Federal Express Standard Air @ \$6.00, or Priority One @ \$13.00!

LEAP INTO A NEW DIMENSION



Full implementation of "C" with standard floating point, library, and I/O subroutines. UNIX VER 7 compatible. Produces relocatable 8080 (optional 0Z80) assembler code. Relocating assembler and linker supplied with package or use Microsoft M80 and L80, SID/ZSID debugger interface. FAST COMPILATION AND EXECUTION.

AZTEC CII FOR CP/M

(Special price for Micro C subscribers \$149)





VISA

Box 55, Shrewsbury, N.J. 07701 (201) 780-4004

Also available for Apple DOS, HDOS, CP/M-86, PC-DOS

FORTRAN GRAPHICS

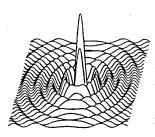
MicroGlyph/SciPlottm graphics library provides FORTRAN routines for scientific and engineering applications.


- Presentation quality high resolution graphics with 240 by 216 dots/inch.
- Software generated text fonts, data centered symbols, uniform or proportional spacing, string plotting with rotation and size scaling capability, 14 sets.
- · Linear or Log scaled axes.
- Vector graphics, point to point plotting with user selectable origin and data scaling.
- Multiple plot frame processing.

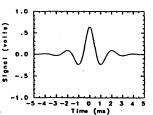
SYSTEM REQUIREMENTS: IBM PC/XT/AT 256k RAM, DOS 2.0, MS FORTRAN-77 V3.2 or IBM Professional FORTRAN, and graphics printer or color card.

100 ns

Trademarks: IBM of IBM, MS of Microsoft.







TERMS: \$59.95 plus \$3.00 shipping. Mass. residents add 5% sales tax.

MicroGlyph Systems P.O. Box 1066 East Arlington, MA 02174

The Micro Technical Journal

97709

FORWARDING & ADDRESS CORRECTION REQUESTED

Forest Grove, (Permit No. 3: BULK RATE U.S. POSTAGE PAID OR