

# Admission Control in IP and MPLS Networks

BRKIPM-3007

Francois Le Faucheur

Cisco Networkers 2007

#### HOUSEKEEPING

- We value your feedback, don't forget to complete your online session evaluations after each session and complete the Overall Conference Evaluation which will be available online from Friday.
- Visit the World of Solutions on Level -01!
- Please remember this is a 'No Smoking' venue!
- Please switch off your mobile phones!
- Please remember to wear your badge at all times including the Party!
- Do you have a question? Feel free to ask them during the Q&A section or write your question on the Question form given to you and hand it to the Room Monitor when you see them holding up the Q&A sign.

#### **Caveat**

- This presentation focuses on Service Provider space
- CAC for Voice and Video in Enterprise is discussed in other Networkers 2007 sessions

e.g. BRKUCT-2010 CAC Design for Enterprise WAN

### **Agenda**

- Introduction and CAC Taxonomy
- Requirements and Business Case
- CAC Methods

Topology Unaware Off-Path
Endpoint Measurement-Based
Endpoint PCN-based
Topology-Aware Off-Path
On-Path RSVP
On-Path Multicast

#### Case Studies

Triple Play Provider: RSVP VoD CAC

Residential Broadband: BPM CAC for Voice and VoD

**PSTN Replacement: BPM CAC for Voice** 

Mobile Phone Trunking: RSVP Aggregation over MPLS TE

#### Conclusions

## **Admission Control: Why?**

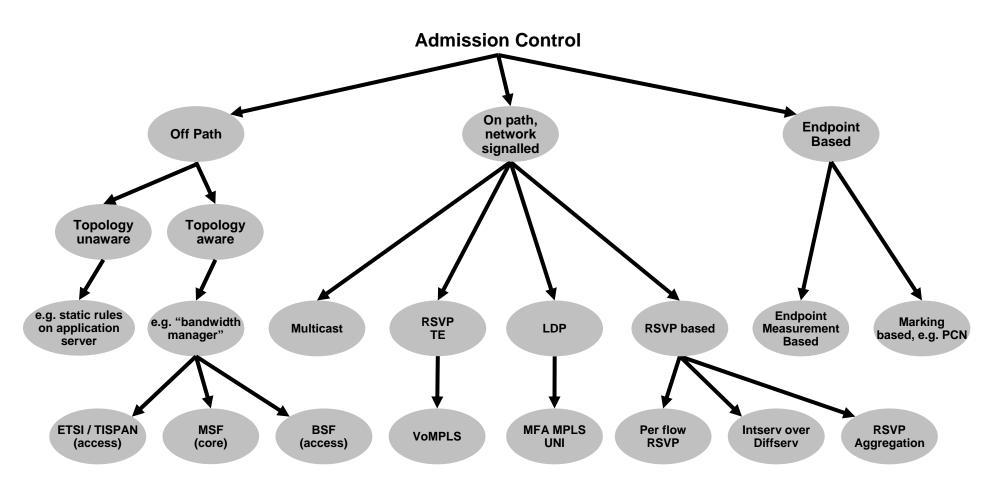
#### **Ensuring Traffic Fits in Network:**

- The Over-Provisioning Model: Adjust Network capacity to peak Traffic
- The TCP Congestion Control Model: Adjust every elastic flow to its share of Network capacity
- The Admission Control Model: Reject Flows that don't fit
- Many environments live happily through combination of Over-Provisioning and TCP Congestion Control
  - e.g. The Internet, Campus networks, ...
- Some environments require Admission Control. Typically, where
  - Important Traffic is inelastic ("steep utility curve"), like Voice/Video
  - inelastic traffic is in high proportion, like Video in Metro Aggregation
  - Determinism is required
    - e.g. Mobile Phone Trunking, Triple Play, Enterprise WAN, Military Ad-hoc networks

#### **Admission Control: What?**

- A technology for:
  - (i) Deciding which flow fits or doesn't fit into network.
  - (ii) Providing explicit notification to Application so it can do the right thing (e.g send busy tone). Often challenging, as it requires the "Network" and the "Application" to communicate

## **Admission Control: How? Taxonomy for Admission Control**



entation\_ID © 2006 Cisco Systems, Inc. All rights reserved. Cisco Confidential 7

## **Agenda**

- Introduction and CAC Taxonomy
- Requirements and Business Case

#### CAC Methods

Topology Unaware Off-Path
Endpoint Measurement-Based
Endpoint PCN-based
Topology-Aware Off-Path
On-Path RSVP
On-Path Multicast

#### Case Studies

**Triple Play Provider: RSVP VoD CAC** 

Residential Broadband: BPM CAC for Voice and VoD

**PSTN Replacement: BPM CAC for Voice** 

Mobile Phone Trunking: RSVP Aggregation over MPLS TE

#### Conclusions

## **Wireline CAC Requirements**

	ACCESS LINK (last mile)	AGGREGATION NETWORK	CORE
VolP	# of calls generally limited at the application level, i.e. call server, and bw requirements small compared to video  CAC only needed as part of call server (eg SBC with on-board P-CSCF)	Bw requirements small compared to video and generally provisioned with sufficient class bw to cope with peak during working and failure case  CAC not generally needed	With the move to NGNs supporting the integration of the PSTN into IP networks, adding support for deterministic admission control is essential  → CAC needed in some cases, generally to cover failures rather than normal condition
Broadcast video (multicast)	Today:Video services generally marketed with total display capacity below access line rate (e.g. 1 SDTV port + 1 SDTV/HDTV port on 12Mb/s line).  # of streams easily limited at the end-system or application level  → no additional CAC needed In the future: Video services could be marketed with total display capacity above access line rate (e.g. 2 SDTV/HDTV ports on 12 Mb/s line).  → integrated CAC solution covering mcast and unicast needed in future?	Generally provisioned with sufficient class bw to cope with peak during working and failure case  → CAC not generally needed In a few SPs, potential for congestion on DSLAM uplink and Aggregation (very high nb of channels, HDTV)  → CAC needed in some cases  Potential for congestion both in working and network failure cases  → CAC highly needed	Some requirements for trunk level admission control (p-mp TE) but not with feedback to the application  Generally provisioned with sufficient class bw to cope with peak during working and failure case  → CAC not needed  Generally provisioned with sufficient class bw to cope with peak during working and failure case  → CAC not generally needed  In few SPs potential for congestion in areas of the network both in working and network failure cases
			→ CAC needed in some cases
Business	Tight SLA commitments not compatible with call blocking probability of CAC. Requires stringent capacity planning (and possibly TE like traffic engineering) both in normal and failure conditions		
	→CAC with feedback to application not needed		

#### **VoD CAC Requirements in Aggregation**

- Each VoD Stream is big (eg. 1.5-4Mb/s SD, 8-12Mb/s HD)
- Aggregation network cannot be dimensioned to cope with simultaneous VoD use by all users
- Aggregate VoD load is very hard to predict (unlike aggregate Broadcast Video load)
  - scales with peak number of simultaneous users
  - depends on many external variables (service uptake, content attractiveness, promotions,...)
- Video encodings intolerant to loss
- If the aggregate Video load sessions exceeds the capacity, ALL Video sessions degrade
- Failures in Aggregation makes problem even worse

#### CAC Highly Needed for VoD in Aggregation

#### **CAC Business Case**

Can be expressed in three ways:

For <given peak load, given QoE target>, reduces required network Bandwidth and hence reduces Capex

For <given peak load, given bandwidth>, increases QoE and hence customer satisfaction

For <given bandwidth, given QoE target>, increases peak load that can be accepted and hence increases revenue

#### **CAC Business Case**

Can be expressed in three ways:

For <given peak load, given QoE target>, reduces required network Bandwidth and hence reduces Capex

#### Example Business Case for Triple Play operator (\*)

#### Assumptions:

- resilient connectivity in Aggregation (ring)
- •trunk failure → 50% capacity lost
- •900 COs, 4 M subs, 15% concurrency, 25/75% MPEG2/4
- •\$500/mo per GE, \$5000/mo per 10GE

#### **Capacity Planning Options:**

- •"Gambler's Approach": Build capacity so that Peak load fits in absence of failure, accept that all VoDs of all users degrade if Failure happens during Peak time (hope it doesn't happen too often)
- •"Rolls Royce Approach": Build capacity so that Peak load fits during Trunk Failure
- "Smart Approach": Build capacity so that Peak load fits in absence of failure, deploy CAC to reject excess load if Failure happens during Peak time

#### Results:

- Smart Approach and Gambler's Approach save ~\$140M over 5 years, vs Rolls Royce Approach
- Gambler's approach generally not acceptable

(\*) Business Case by Network Strategy Partner, more detailed info available on request

## **Agenda**

- Introduction and CAC Taxonomy
- Requirements and Business Case

#### CAC Methods

**Topology Unaware Off-Path** 

**Endpoint Measurement-Based** 

**Endpoint PCN-based** 

**Topology-Aware Off-Path** 

**On-Path RSVP** 

**On-Path Multicast** 

#### Case Studies

Triple Play Provider: RSVP VoD CAC

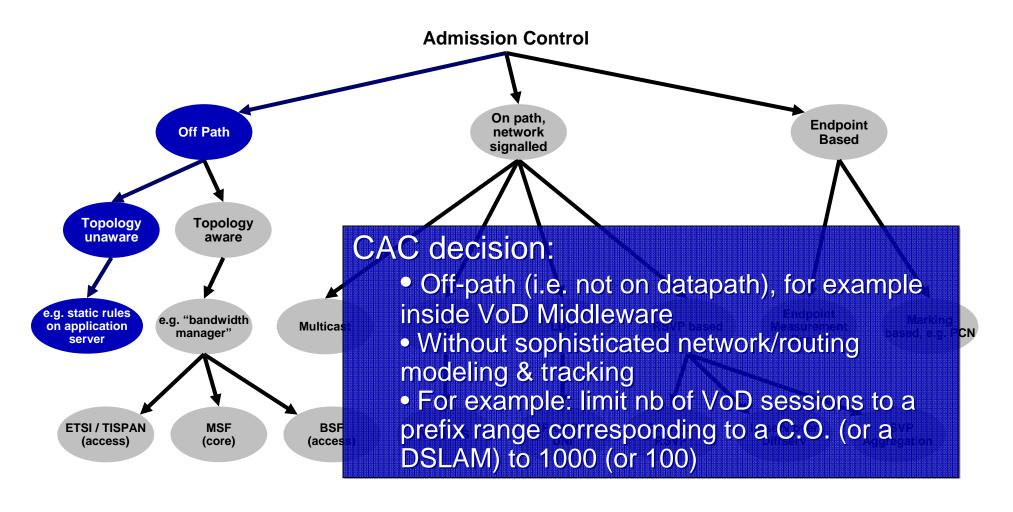
Residential Broadband: BPM CAC for Voice and VoD

**PSTN Replacement: BPM CAC for Voice** 

Mobile Phone Trunking: RSVP Aggregation over MPLS TE

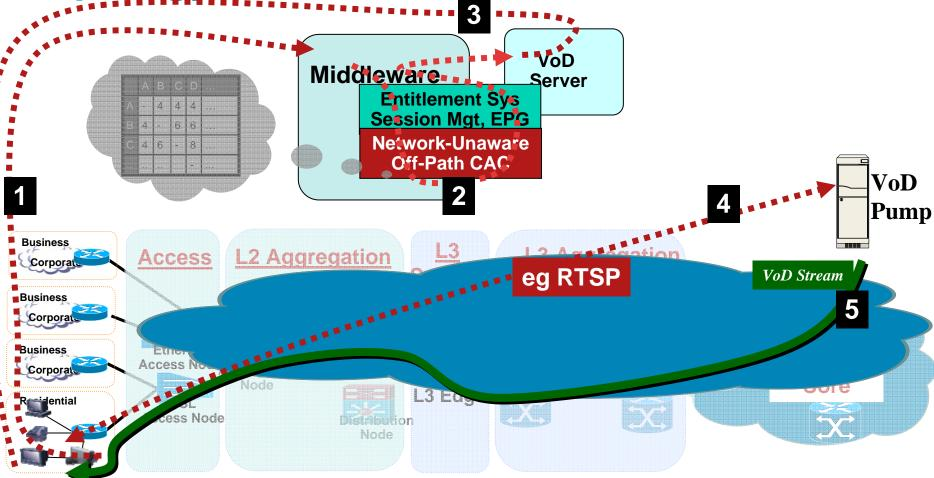
#### Conclusions

### **Topology Unaware Off-Path CAC**



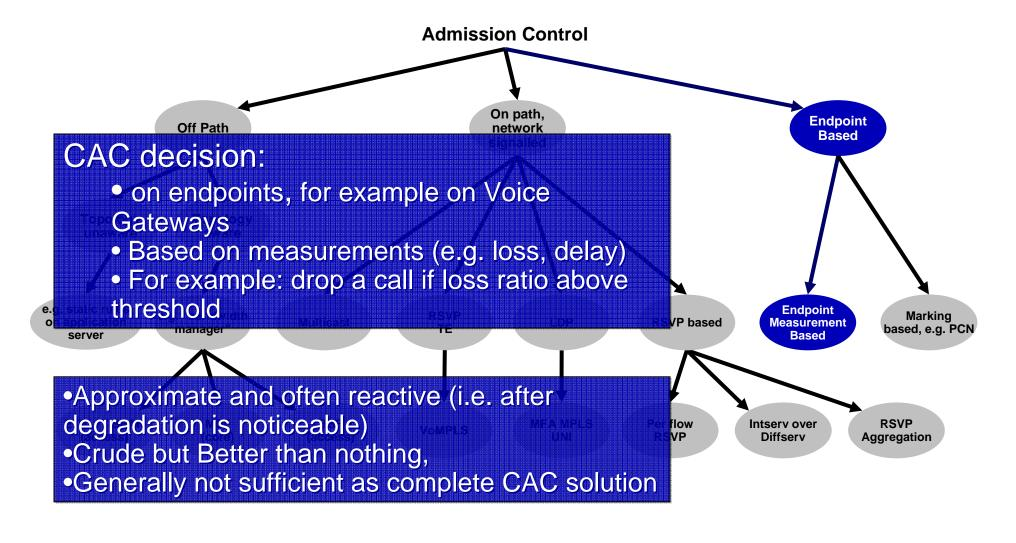
sentation\_ID © 2006 Cisco Systems, Inc. All rights reserved. Cisco Confidential

## Topology-Unaware Off-Path CAC



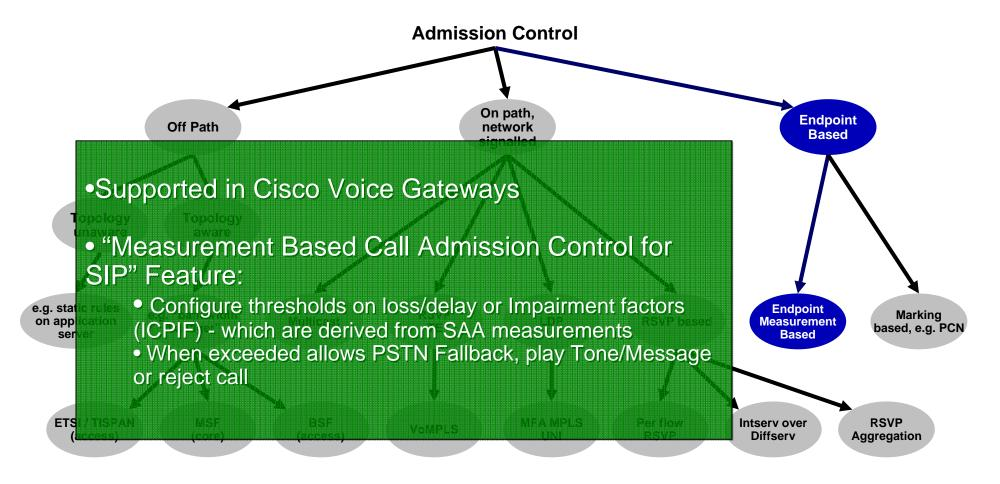
- Very Approximate CAC
- → has to be very conservative (eg in case a link goes down)
- → Very wasteful (eg 50% VoD bandwidth wasted)
- → Sometimes better than nothing but not a "real" CAC solution

### **Endpoint Measurement-Based CAC**



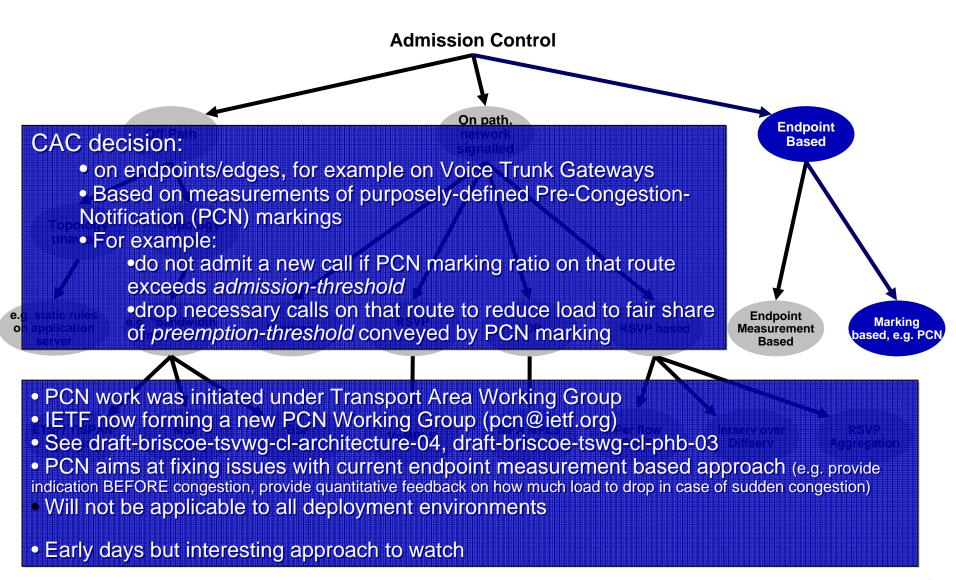
sentation\_ID © 2006 Cisco Systems, Inc. All rights reserved. Cisco Confidential 16

### **Endpoint Measurement-Based CAC**



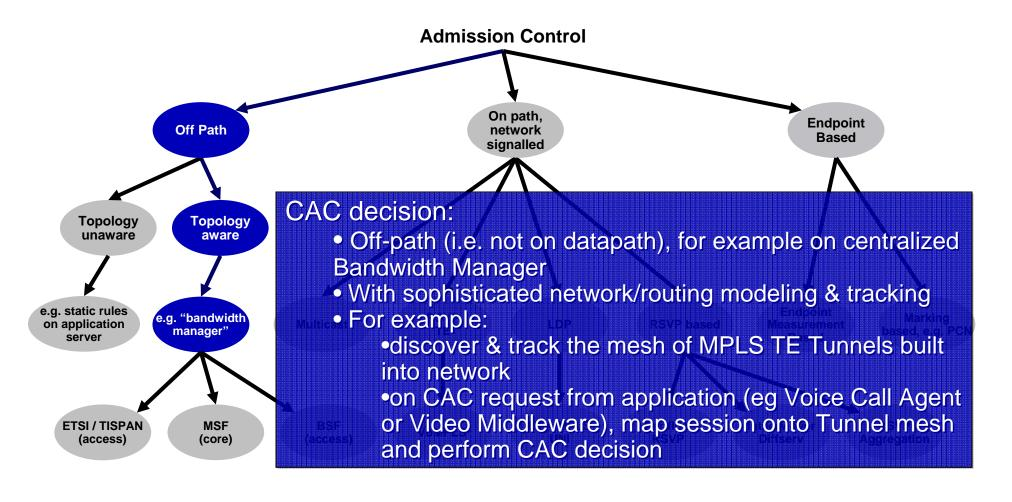
esentation\_ID © 2006 Cisco Systems, Inc. All rights reserved. Cisco Confidential 17

### **Endpoint PCN-based CAC**



resentation\_ID © 2006 Cisco Systems, Inc. All rights reserved. Cisco Confidential 18

### **Off-Path Topology Aware CAC**



sentation\_ID © 2006 Cisco Systems, Inc. All rights reserved. Cisco Confidential 19

### Resource Management Standards Status

 A number of standards bodies are currently defining policy and/or resource/bandwidth management functions:

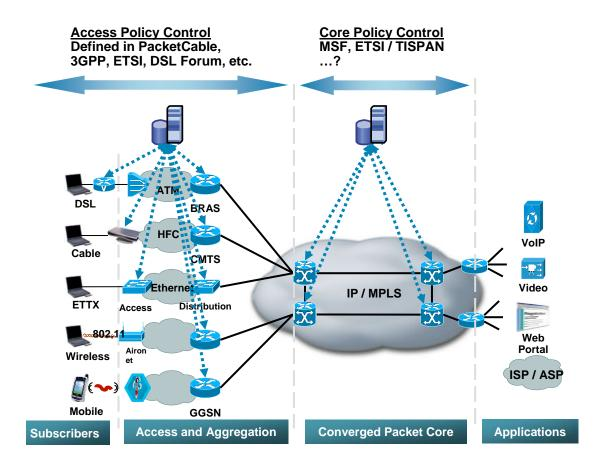
ETSI TISPAN
ITU [TR-RACS]
3GPP [3GPP Draft TS23.802]
MSF [MSF-TR-QoS-001-FINAL]
DSL Forum [WT-134]
CableLabs PCMM

 Some of these standardisation efforts are addressing a wider scope than resource/bandwidth management

Adding application pin holing, and session border control functionality for example

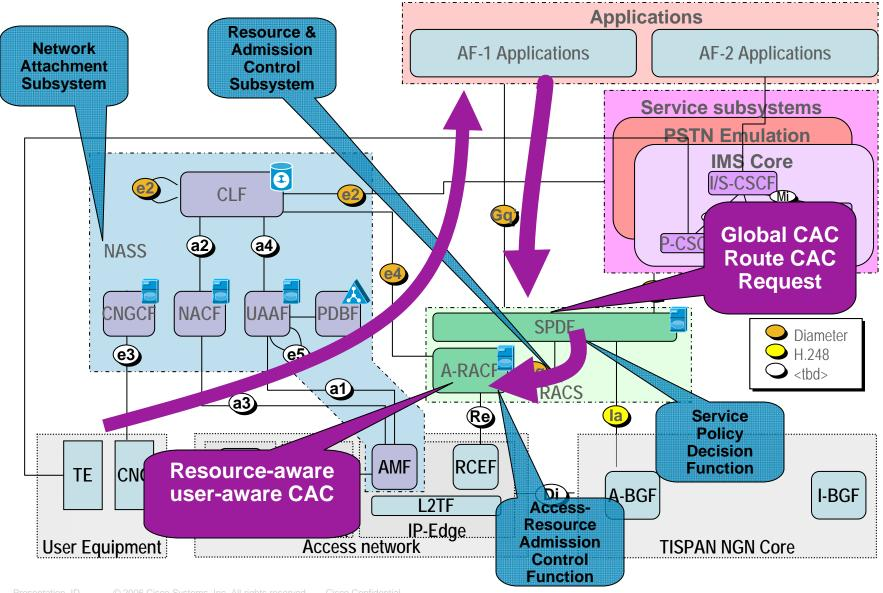
Some standards focus on access specific functions, others on the core

### Resource Management Standards Status

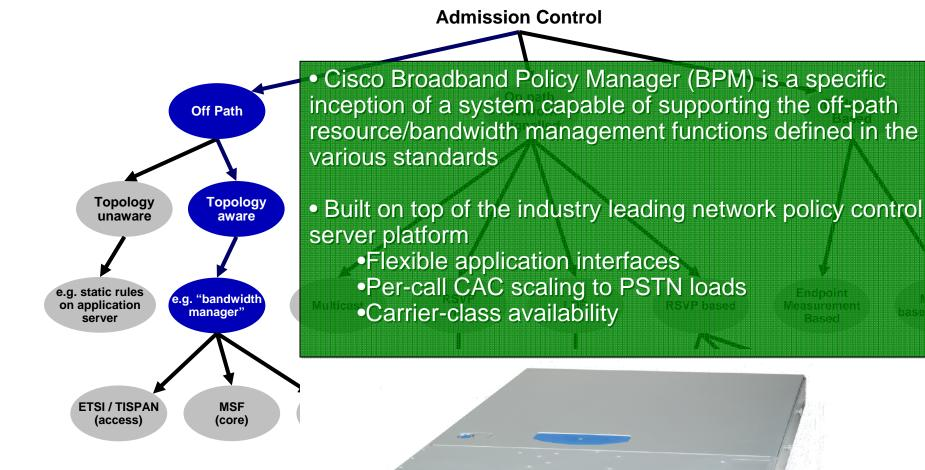


ETSI TISPAN (access) and MSF (core) currently define off-path bandwidth management functionality

#### **TISPAN** Resource Admission Control System



#### Off-Path Topology-Aware CAC with Cisco BPM

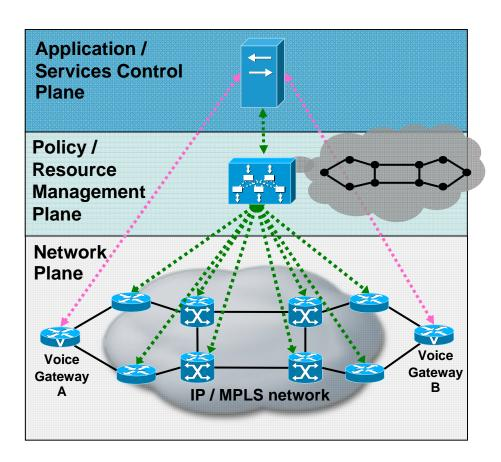


#### Off-Path Topology Aware CAC with Cisco BPM

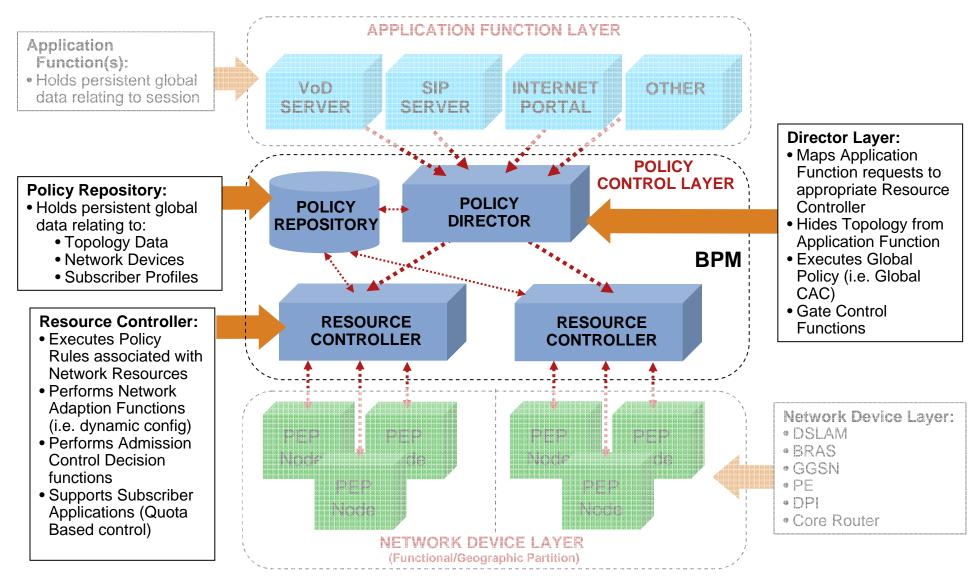
 BPM maintains a view of network bandwidth resources and processes admission control decisions based upon that view

> View may be abstracted from physical topology

- Can be applied to access and core, L2, L3 and MPLS
- Can be applied to heterogeneous service environments (Voice, Video, Gaming,...)
- Integral part of Cisco Policy Control solution

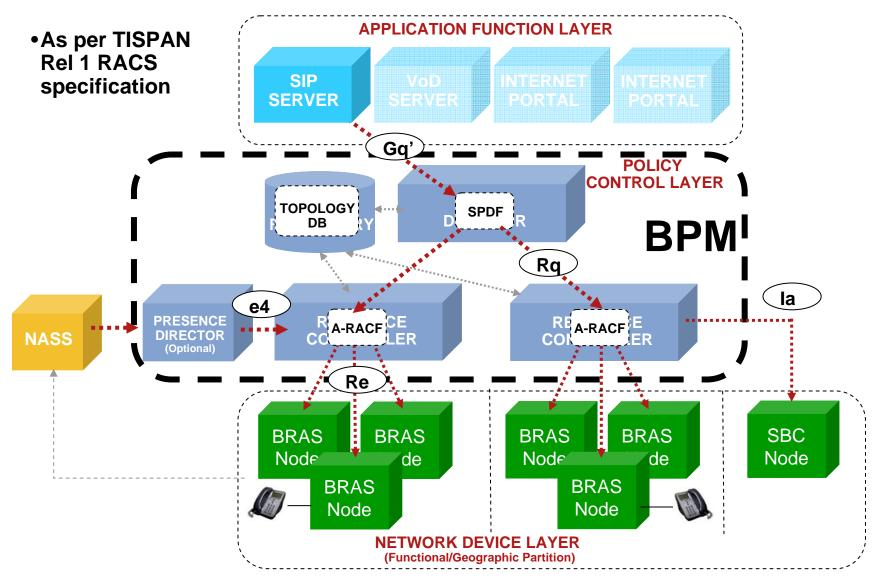


## **Cisco BPM: Component Overview**

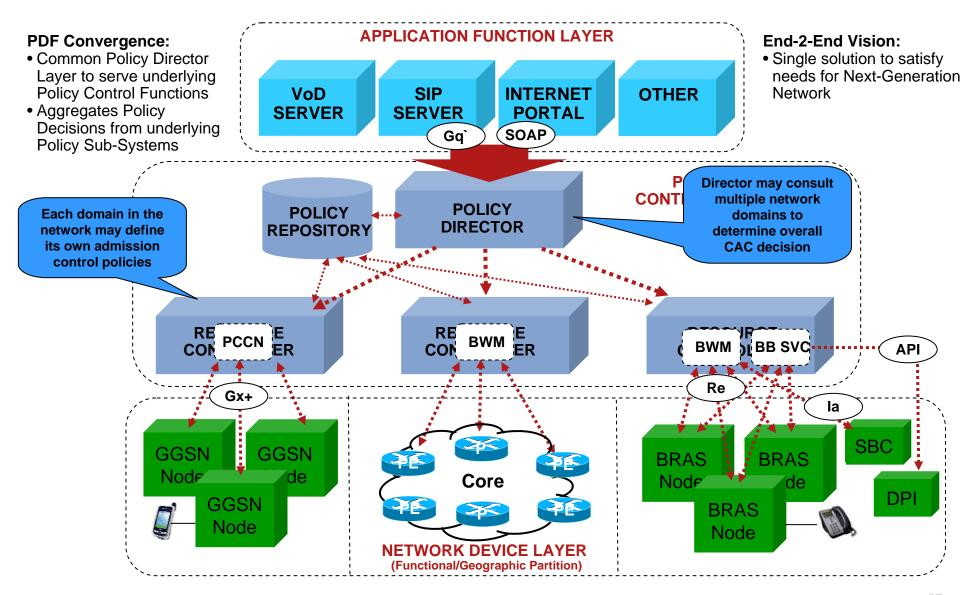


resentation\_ID © 2006 Cisco Systems, Inc. All rights reserved. Cisco Confidential 25

#### **Cisco BPM: Application to TISPAN / RACS**

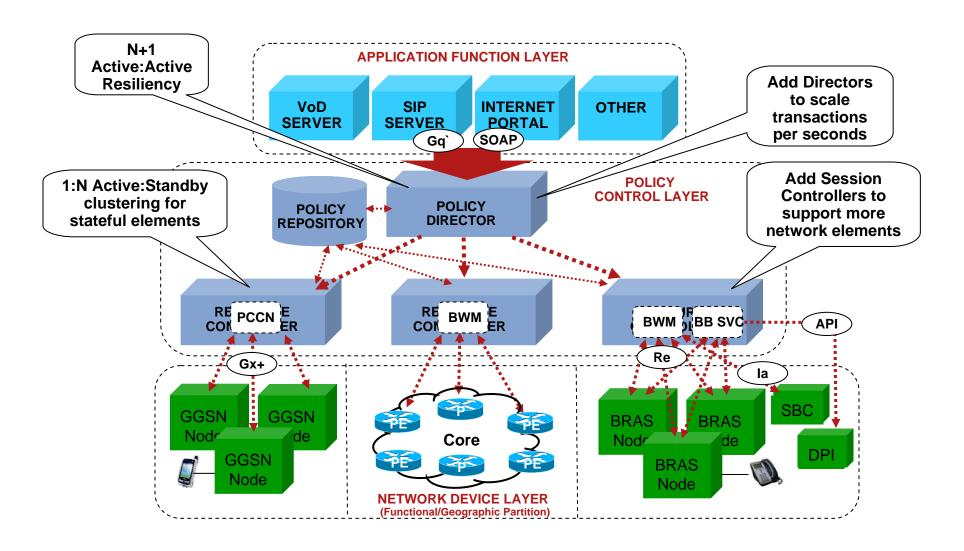


## Cisco BPM: Multi-Domain Admission Control



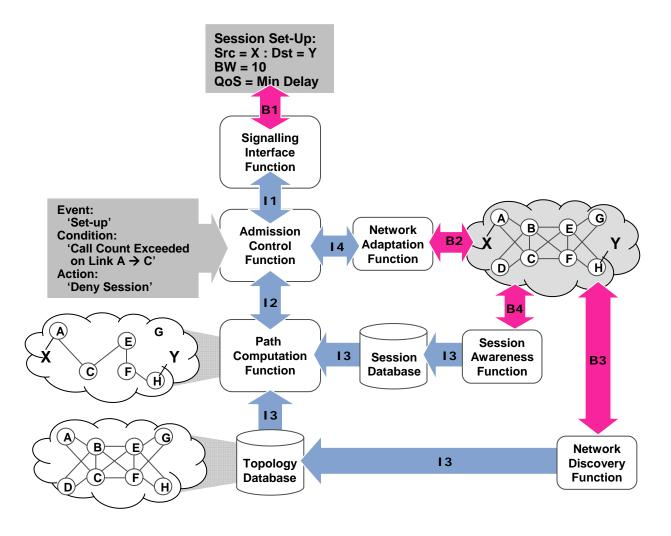
resentation\_ID © 2006 Cisco Systems, Inc. All rights reserved. Cisco Confidential 21

## **Cisco BPM: Carrier Class**



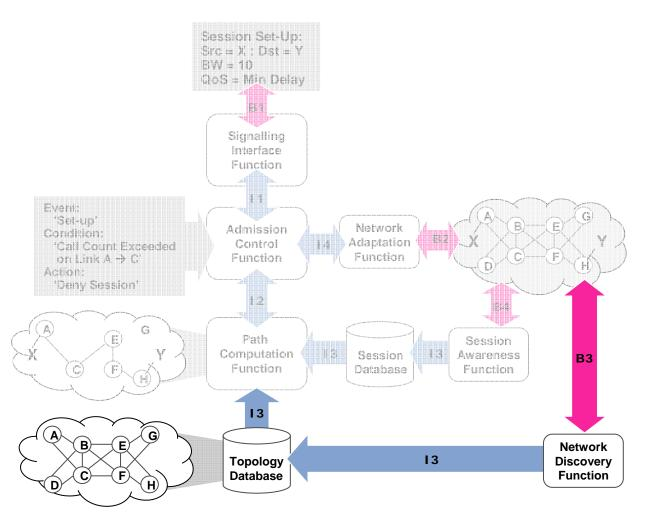
resentation\_ID © 2006 Cisco Systems, Inc. All rights reserved. Cisco Confidential 2

## **Cisco BPM:** Functional Architecture



esentation\_ID © 2006 Cisco Systems, Inc. All rights reserved. Cisco Confidential

## **Cisco BPM: Topology Discovery Function**



- Topology discovery agents depend upon specific deployment model
- Discovered topology may be an abstraction of the physical topology, e.g. TE tunnel topology
- Possible options:

Discovery: CLI, CDP, SNMP

External database: e.g. ISC:TEM for MPLS TE

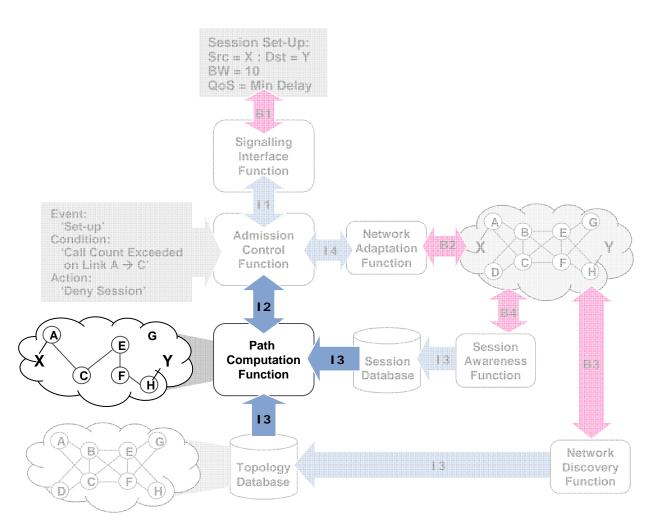
Routing protocols: IGP, BGP

Provisioning System API

Manually configured

entation\_ID © 2006 Cisco Systems, Inc. All rights reserved. Cisco Confidential 3U

## Cisco BPM: Path Computation Function



- Each CAC request is resolved to one or more underlying network components determined by one or more Path Computation Elements (PCE)
- PCE type/location depends upon the underlying network and resource management model
- An end-to-end CAC may require a combination of approaches

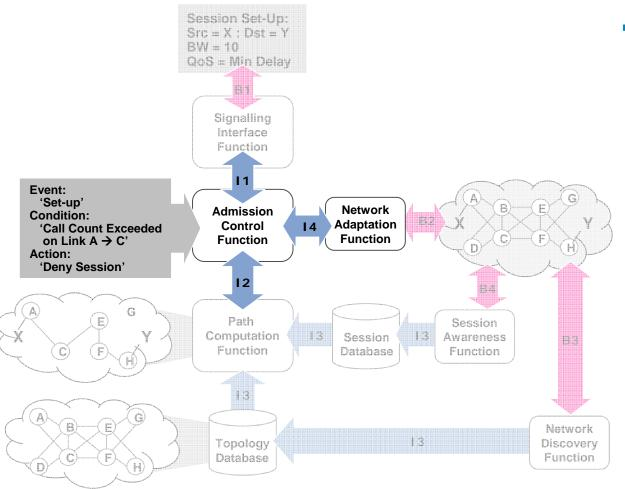
**IGP** 

MPLS TE

**Ethernet STP** 

ntation\_ID © 2006 Cisco Systems, Inc. All rights reserved. Cisco Confidential

## **Cisco BPM: Admission Control Function**



 Actual admission control decisions can be based upon a number of criteria and policies

Call counting

If current\_calls + new\_call < 8000, then PERMIT new\_call

Bandwidth accounting

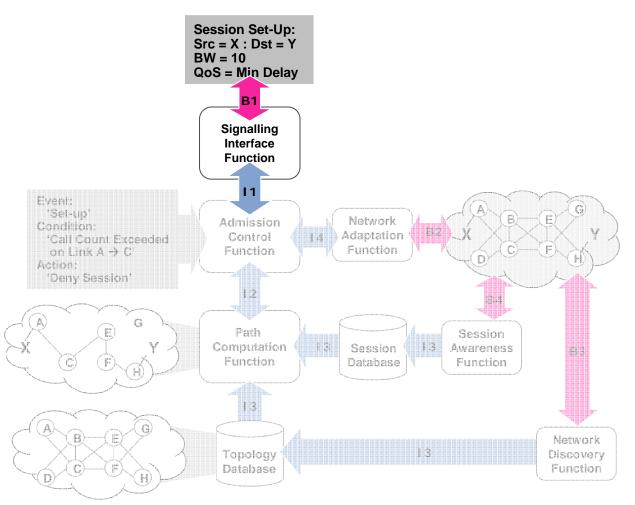
If accounted current\_bw + new\_call < 100Mbps, then PERMIT new\_call

Bandwidth / utilization measurement

If measured current\_utilisation + new\_call < 75%, then PERMIT new\_call

sentation\_ID © 2006 Cisco Systems, Inc. All rights reserved. Cisco Confidential

## **Cisco BPM: Application Interfaces**



 Multiple standards being pursued in different forums

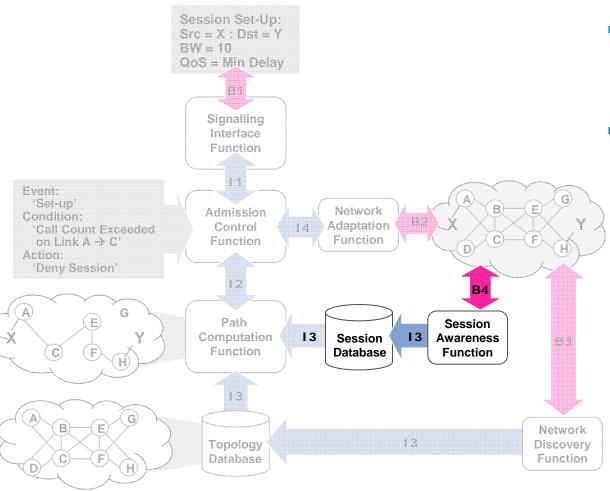
MSF - H.248

TISPAN – DIAMETER / Gq'

3GPP - Gq, Rx, Rx+

- Some applications require direct interface to BPM
- Some applications interface indirectly via Policy Decision and Charging Rules functions

## **Cisco BPM: Session Awareness Function**



- Tracks in real time the bindings between users, IP addresses and network resources
- Supports

**DHCP** 

**PPP** 

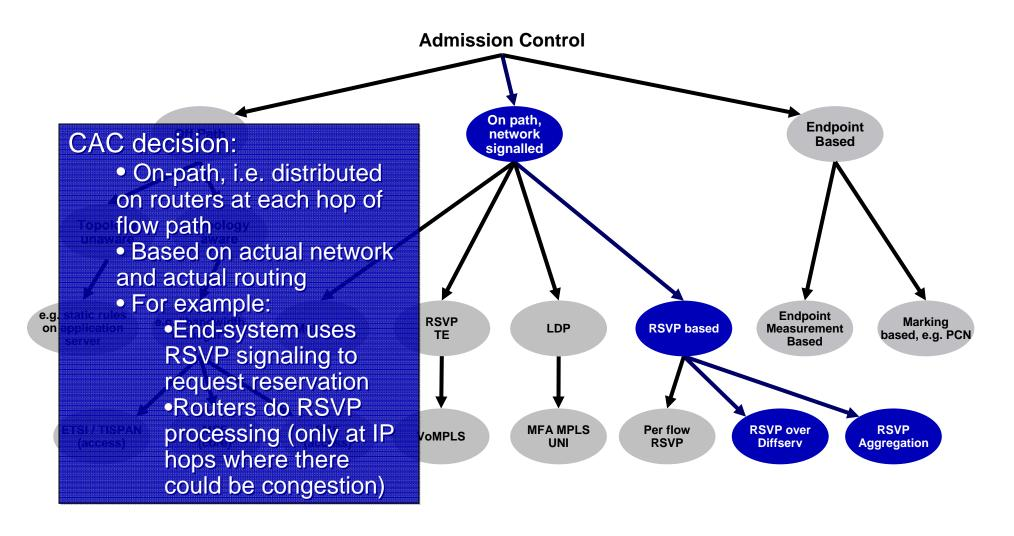
API

station\_ID © 2006 Cisco Systems, Inc. All rights reserved. Cisco Confidential 3

### **Cisco BPM: Summary**

- Industry leading off-path topology aware admission control system
   Carrier-Class, Custom policy definition
- Supports the MSF bandwidth manager architecture and ESTI / TISPAN RACS
- Integrated part of Cisco's policy control solution
- Can support CAC for access and core, L2 and L3, IP and MPLS
- Can be applied to heterogeneous service environments
- Integrated with Cisco IP/MPLS core network solution

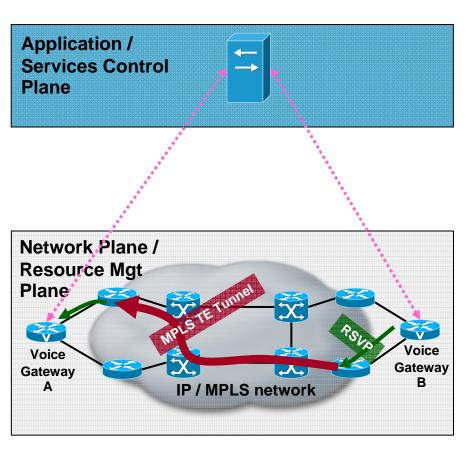
#### **On-Path RSVP CAC**



sentation\_ID © 2006 Cisco Systems, Inc. All rights reserved. Cisco Confidential

#### **On-Path RSVP CAC**

- No external device modeling the network
- Resource Management is done by the network itself
- Can be applied to access and core, L3 today (and MPLS in next phase)
- Can be applied to heterogeneous service environments (Voice, Video,...)
- policy control will be integrated (in next phases) through ISG/RSVP integration



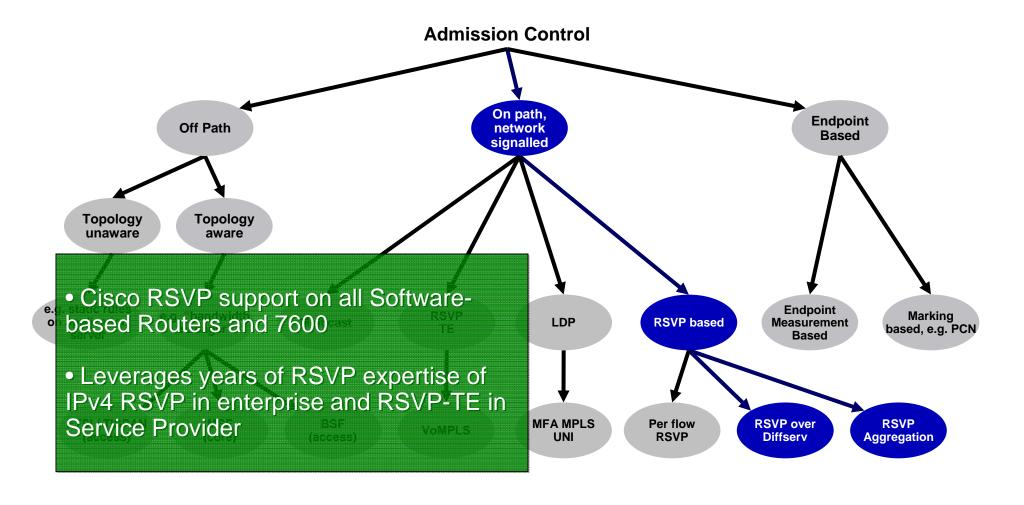
esentation\_ID © 2006 Cisco Systems, Inc. All rights reserved. Cisco Confidential

## Resource Management Standards Status

- Necessary RSVP extensions for IPTV & NGN being finalized in IETF
  - RSVP Proxy: draft-lefaucheur-tsvwg-rsvp-proxy
     See "Appendix A: RSVP-based VoD CAC in Broadband Aggregation Networks"
  - RSVP Aggregation over MPLS TE/DS-TE: draft-ietf-tsvwg-rsvp-dste
  - RSVP extensions for Emergency: draft-ietf-tsvwg-rsvp-emergency
- On-Path RSVP CAC now being considered/added into telco Standards bodies:
  - DSL Forum: incorporated in [WT-134]: Appendix A- Use Case describing On-Path CAC for VoD
  - ETSI TISPAN: contributions proposing specification of RSVP for VoD CAC in Rel 2 (which adds support for IPTV)
  - ITU [TR-RACS]: contributions proposing specification of RSVP for VoD CAC

- 38

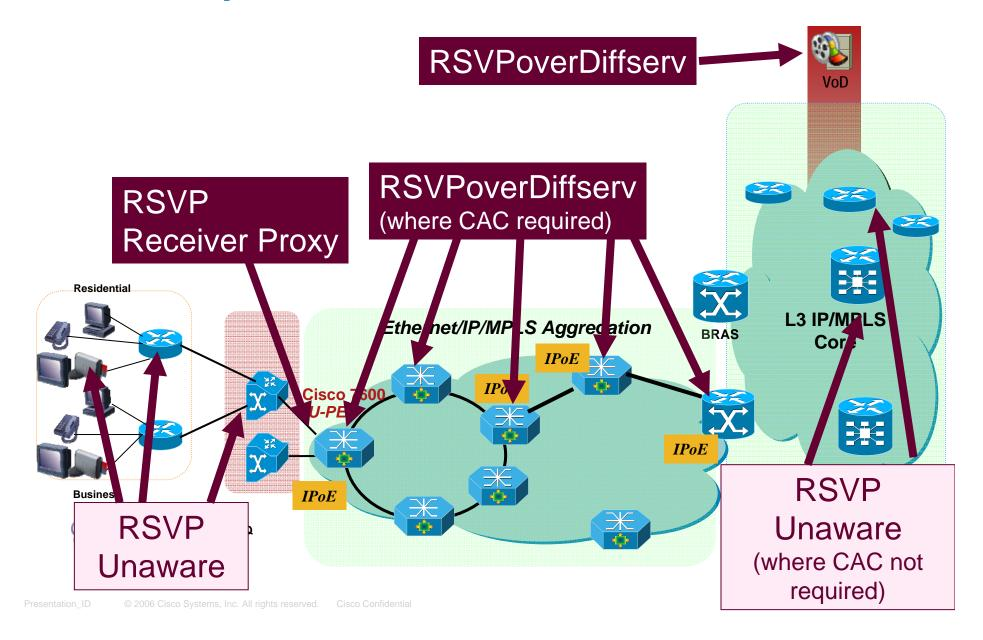
#### **On-Path RSVP CAC**



esentation\_ID © 2006 Cisco Systems, Inc. All rights reserved. Cisco Confidential

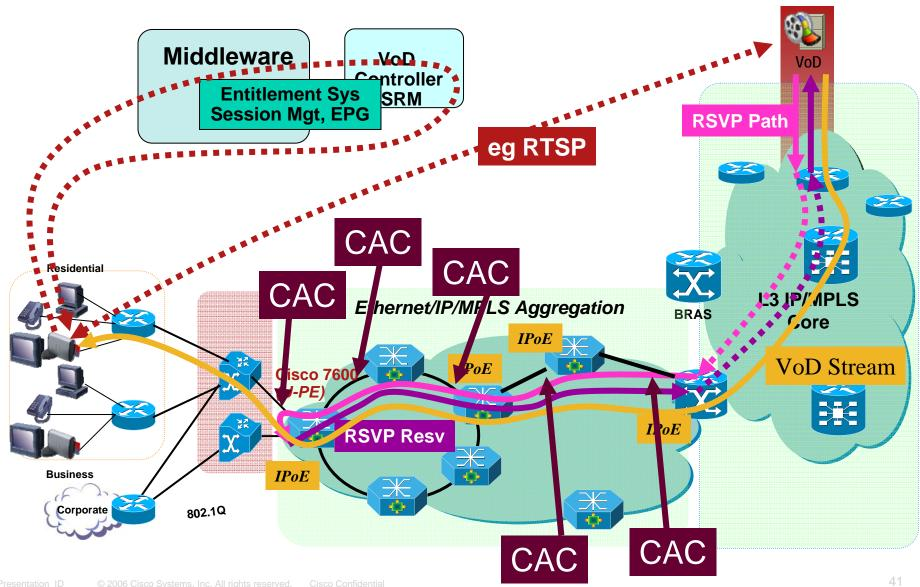
#### **RSVP-based VoD CAC:**

### **RSVP Components**

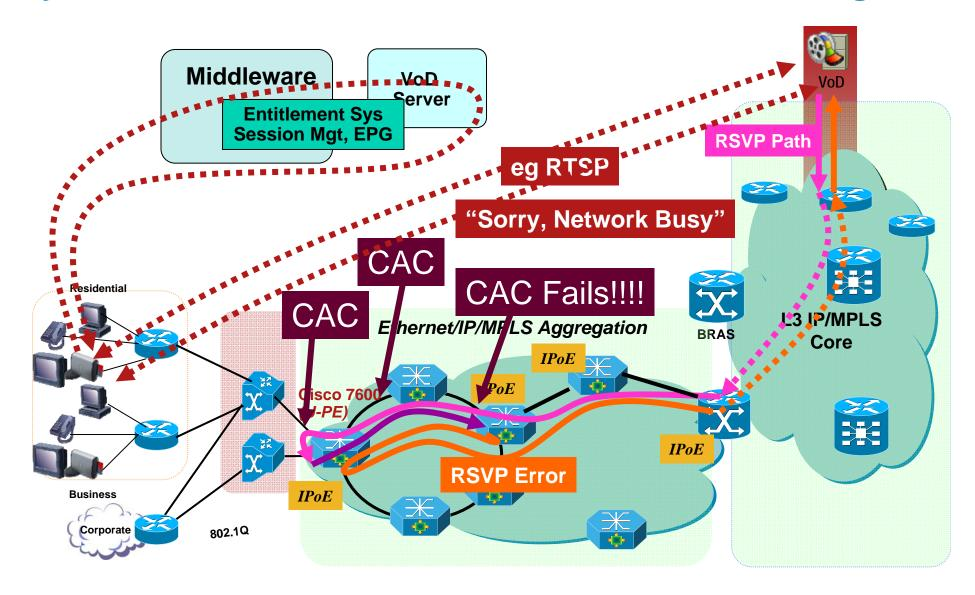


#### **RSVP-based VoD CAC:**

#### Synchronization between RSVP and VoD Streaming



#### RSVP-based VoD CAC: Synchronization between RSVP and VoD Streaming



sentation\_ID © 2006 Cisco Systems, Inc. All rights reserved. Cisco Confidential 42

### **RSVP-based VoD CAC:**

#### **RSVP** over Diffserv

RSVPoverDiffserv

SVP Path

"RSVPoverDiffserv" (not pure Intserv):

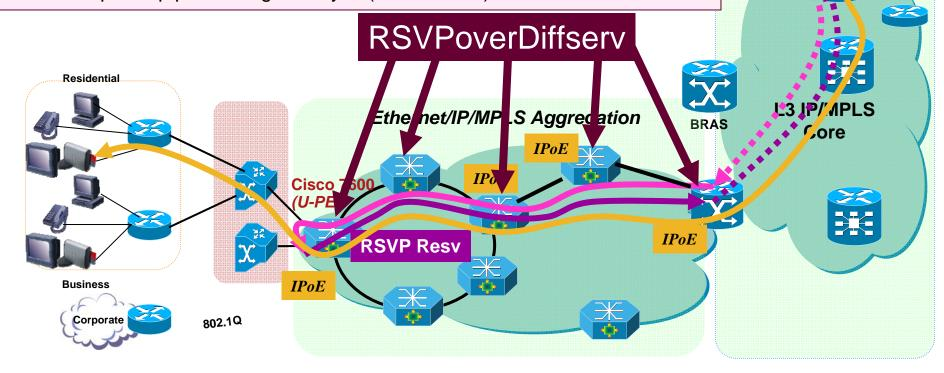
No per-VoD-Session state in datapath (purely Diffserv)

Just CAC of VoD Sessions over a Diffserv queue

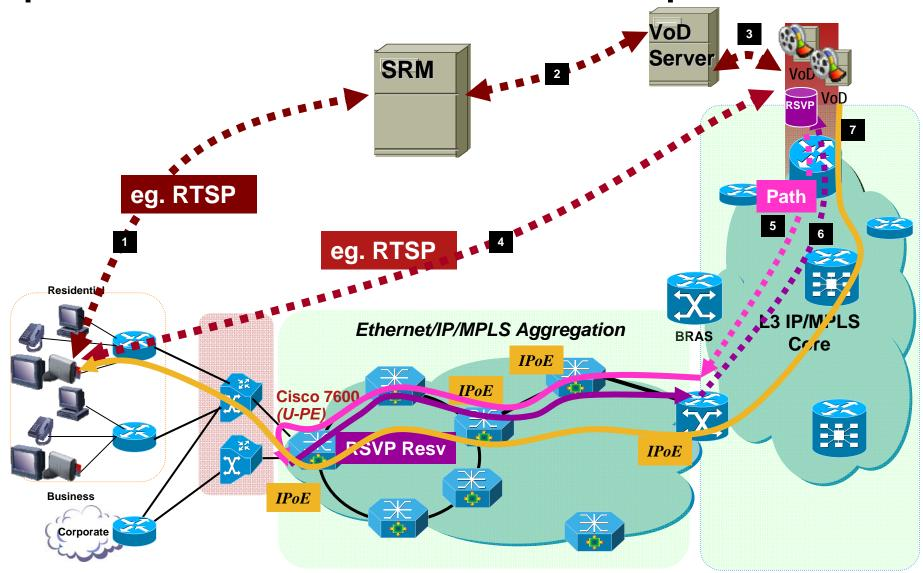
Modern Aggregation platforms handle

O(10,000s) reservations, ie O(10s-100s of Gb/s) worth of VoD traffic:

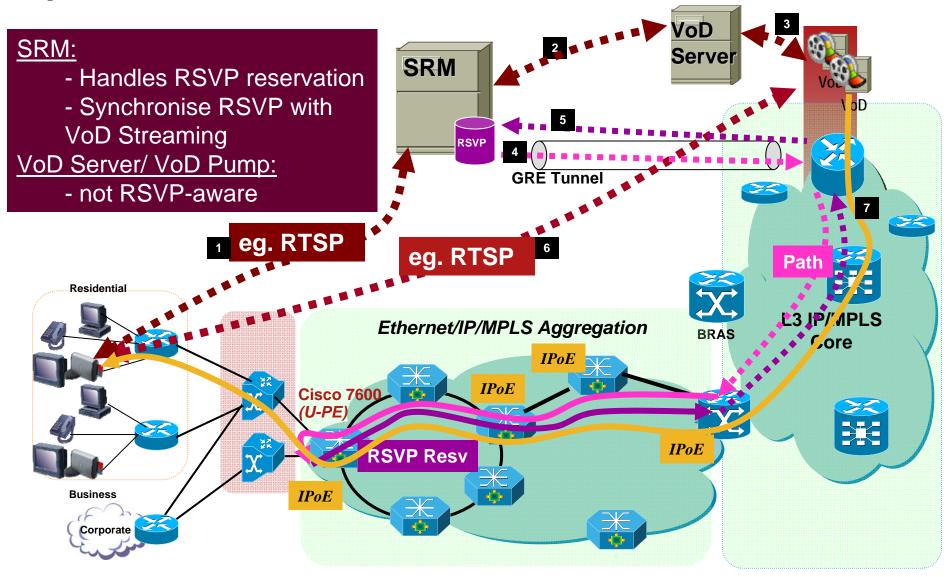
per-hop processing latency O (milliseconds)



### **RSVP Support on VoD Gear Option 1: RSVP on VoD Server/VoD Pump**



## RSVP Support on VoD Gear Option 2: RSVP on SRM/VoD Server



sentation\_ID © 2006 Cisco Systems, Inc. All rights reserved. Cisco Confidential 4

### **RSVP Implementation on VoD Gear**

- Cisco cooperates with VoD vendors to help them implement RSVP:
  - -Detailed Tech Spec for RSVP Implementation on VoD Gear
  - -Face-to-face meetings to discuss RSVP implementation details
- BitBand: have RSVP implementation on VoD Pump
- iMake: have implemented RSVP on their SRM for deployment by European Triple Play provider
- Seachange & Kasenna: have our RSVP Spec, could implement when they get customer request
- EMEA Customer Bespoke SRM: Planning to add RSVP

# RSVP-based VoD CAC: Status and Roadmap

- Target Platform is 7600
- 12.2SXF:

RSVP over DiffServ

RSVP Refresh Reduction & RSVP Reliable Messaging

Flexible RSVP Receiver Proxy

Sender Notification by Proxy in case of CAC failure

**RSVP Local Policy** 

Preemption

Can be used for Deployment with some restrictions (\*)

(\*) Validate Design first

#### 12.2 SRB:

RSVP Fast Local Repair (fast CAC recovery in case of link/node failure)

**RSVP** over ECMP

RSVP over Link Bundling (with dynamic bandwidth adjustments)

RSVP Local Policy Enhancement (Application-ID)

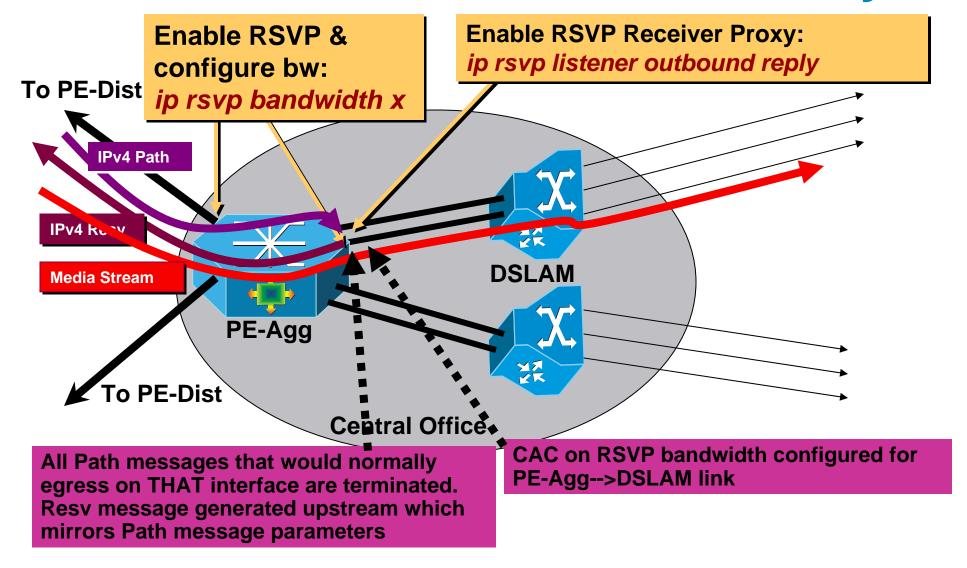
Recommended release for Deployment

# RSVP-based VoD CAC: Status and Roadmap

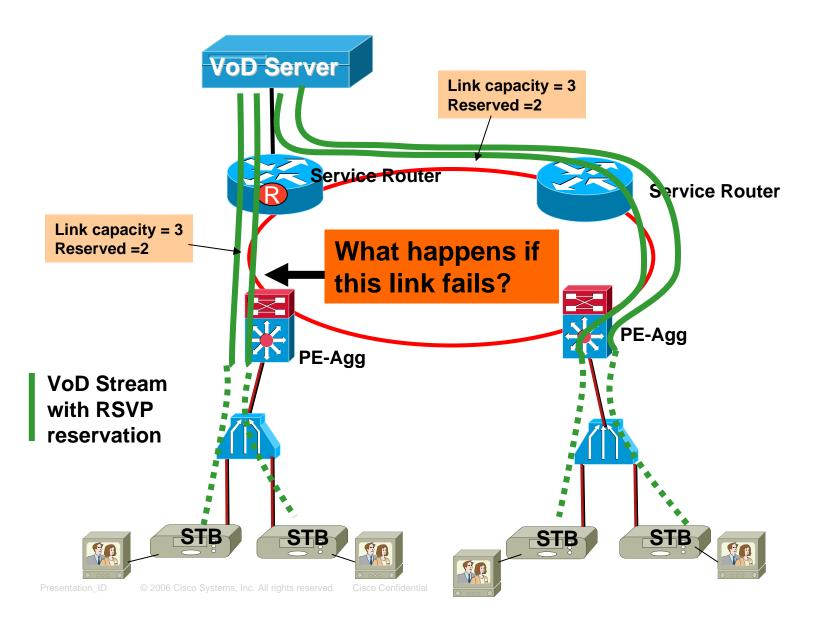
#### Next:

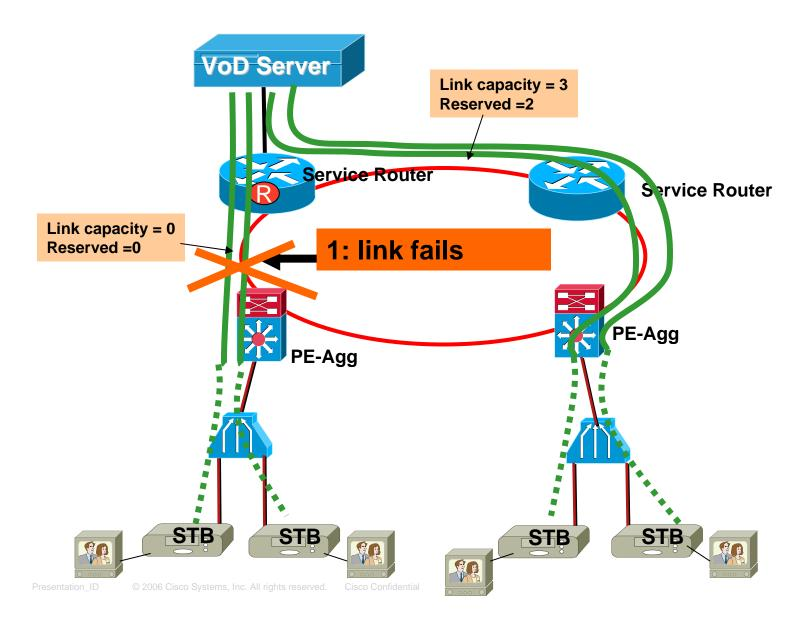
RSVP simultaneously with FRR
RSVP CAC for VoD with LinkP/NodeP for Business
TBAC (Tunnel Based Admission Control)
RSVP CAC over MPLS TE Tunnel
RSVP CAC for VoD with LinkP/NodeP for Business & VoD

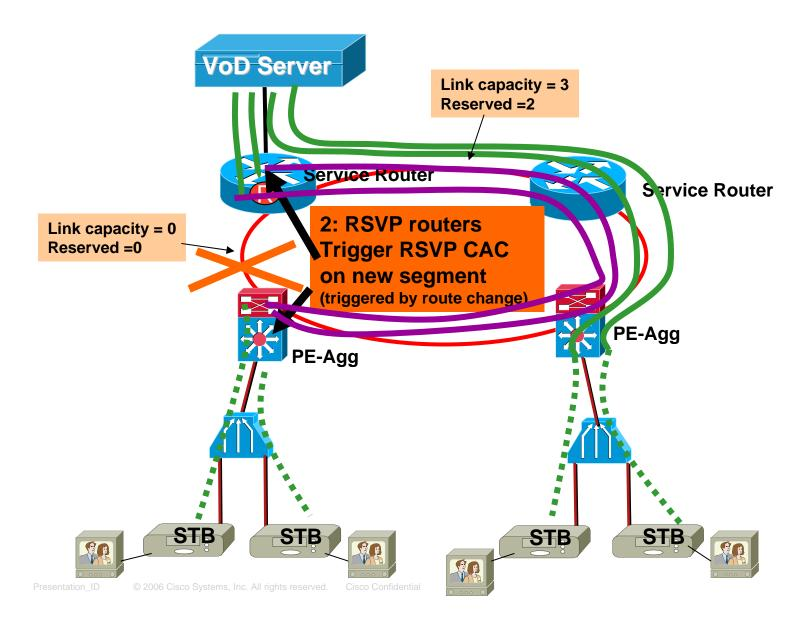
## **RSVP and RSVP Receiver Proxy**

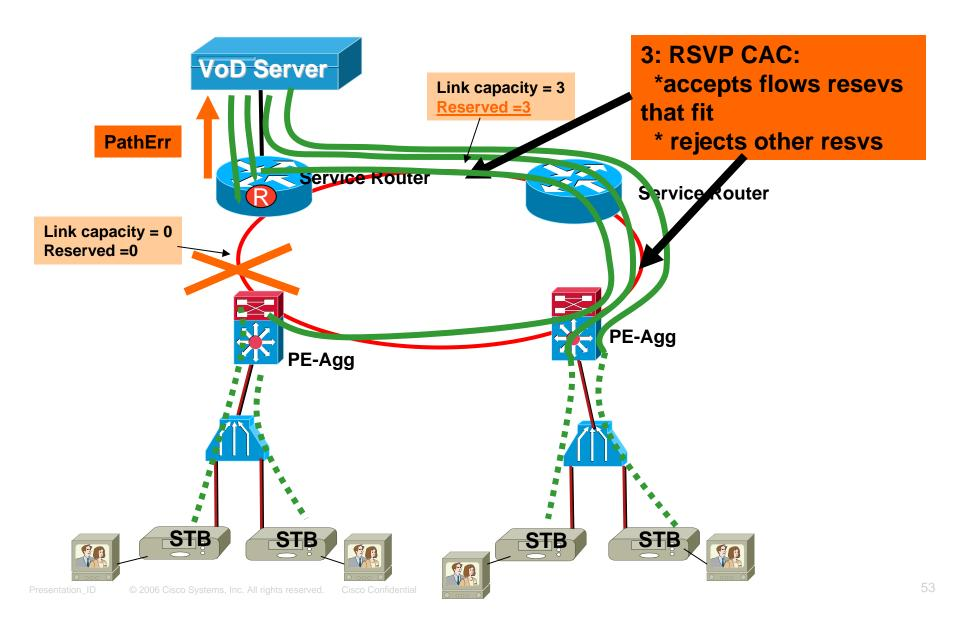


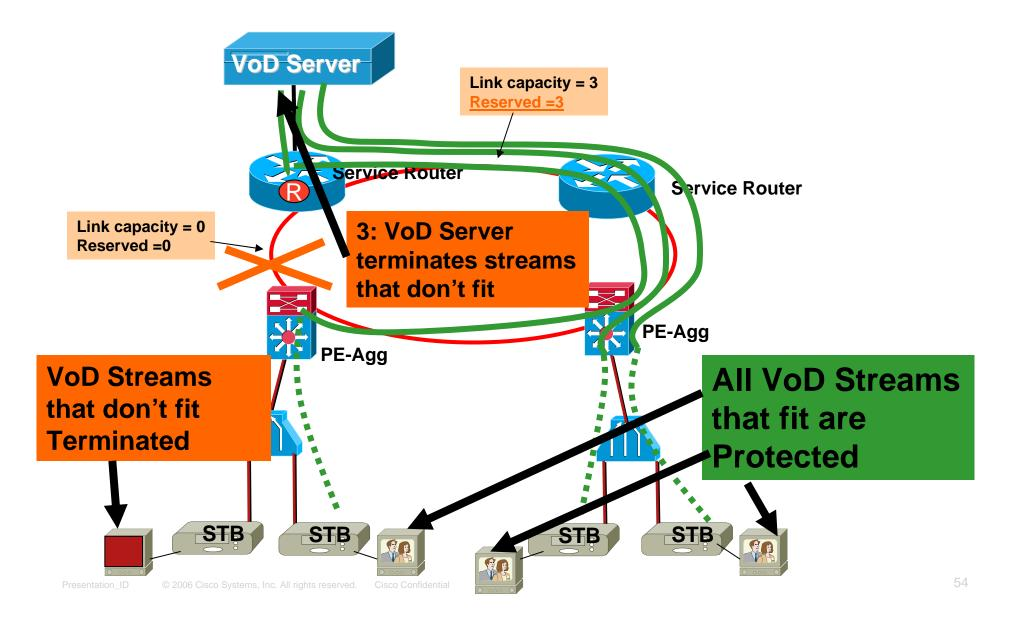
tion\_ID © 2006 Cisco Systems, Inc. All rights reserved. Cisco Confidential 4











In the Absence of Failure:

100% of capacity can be used to carry VoD streams

In the Presence of Failure:

Only VoD streams which (i) are affected by reroute and (ii) which no longer fit, are terminated

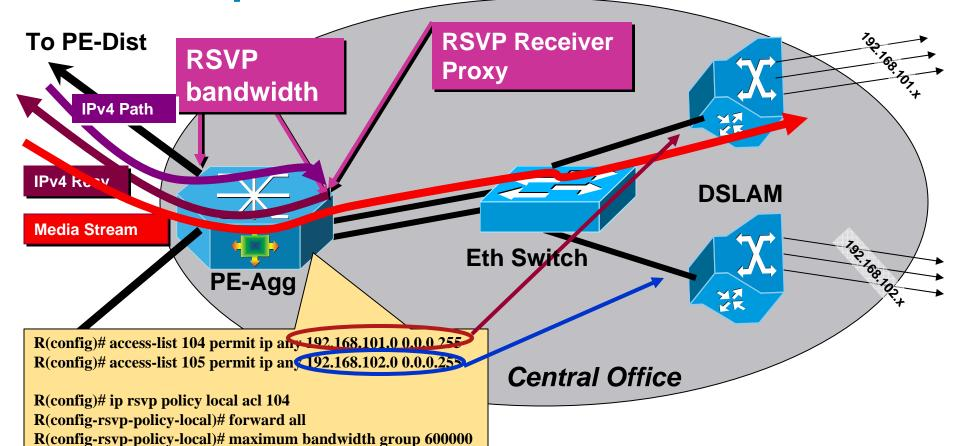
All other VoD streams have their QoS protected

100% of remaining capacity can be used to carry VoD

Shorted-live QoS degradation only in the transient period during which all rerouted VoD streams are re-subjected to RSVP CAC (ie the "FLR Convergence Time")

**Close to optimum CAC behavior** 

RSVP Local Policy: per-DSLAM Uplink CAC in presence of L2 Switch



R(config)# ip rsvp policy local acl 105

R(config-rsvp-policy-local)# forward all

 $R(config\text{-rsvp-policy-local}) \# \ maximum \ bandwidth \ group \ 600000$ 

R(config-rsvp-policy-local)# maximum bandwidth single 4000

R(config-rsvp-policy-local)# maximum bandwidth single 4000

R(config-rsvp-policy-local)# end

R(config-rsvp-policy-local)# end

Works when separate address-pools are used per-DSLAM

### **On-Path RSVP VoD Summary**

- Since RSVP message follow exact same path as flow, RSVP CAC: Is Accurate in any arbitrary topology (ring, mesh, star, hub, chain,...) Dynamically adjusts to reroute, failures, capacity increase eg from Nx1GE to (N+1)x1GE, from Nx1GE to 10 GE Is Completely independent of VoD Content Distribution
- RSVP CAC can cover all links in Aggregation
- RSVP CAC also covers DSLAM uplinks
- RSVP CAC brings a lot of value as soon as aggregation topology is non-trivial
- Requires VoD Transport over native IP or over LDP/Global (transport also over MPLS TE/VPN in next phases)

#### **On-Path RSVP VoD Summary**

- Reduced Capex: Maximum Utilization of bandwidth in Access & Aggregation
- Reduced Opex:

Dynamically adjusts to reduced capacity, new capacity, changed VoD Content distribution, etc ... without any CAC reconfiguration

High Quality of Experience

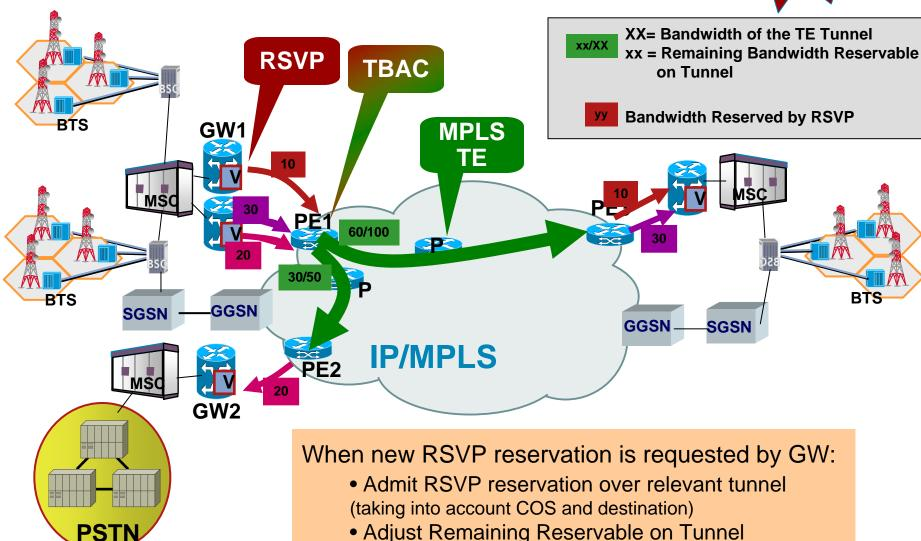
Very Fast reaction to network change → tight QoS guarantees

Time to Market and Capex Reduction

No Systems Integration

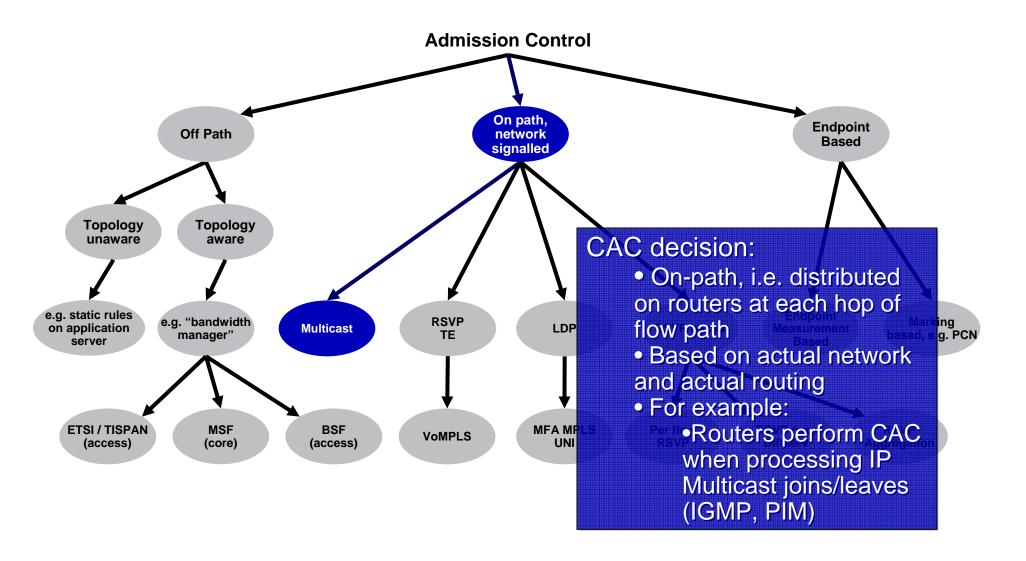
### **RSVP Aggregation over TE Tunnel** TBAC Feature (Tunnel Based Admission Control)





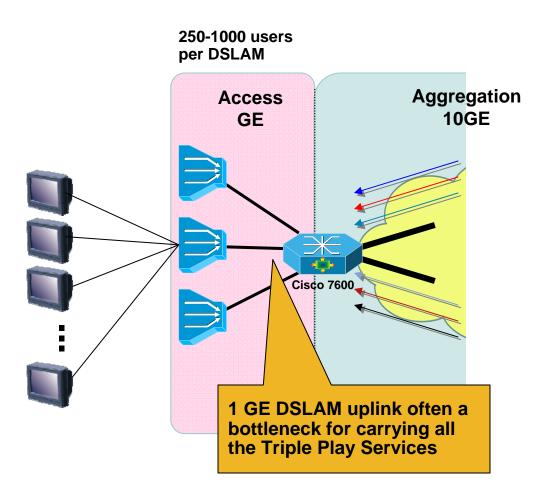
RSVP signalling encapsulated in TE Tunnel

#### **Multicast CAC**



resentation\_ID © 2006 Cisco Systems, Inc. All rights reserved. Cisco Confidential 60

## Multicast CAC Example Application: Managing Oversubscription of DSLAM uplink



250 – 1000 end users need to be supported on a 1 Gbps DSLAM uplink.

Triple Play Services need to support 250 – 1000 users

- 1. Voice : 2 IP phone connections per home
- 2. Broadcast TV : 200 500 channels
- 3. Data: Internet
- 4. VOD: 10 % users using VOD

If 250 homes on a single DSLAM are all watching a different channel, the total BW required for Broadcast video alone would be 250 x 4Mbps = 1Gbps!

Multicast CAC is the Solution to Manage Video Broadcast Oversubscription!

station\_ID © 2006 Cisco Systems, Inc. All rights reserved. Cisco Confidential

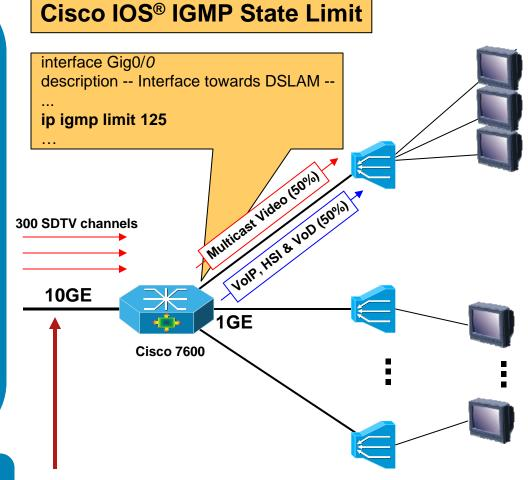
#### Cisco 7600 Multicast CAC

#### (Single) Per Interface IGMP State Limit

#### MCAC Use Case Phase 1 (Switched Digital Video)

- 1. Say the total number of SDTV channels offered by a Service Provider is 300.
- 2. Each SDTV channel is approximately 4Mbps.
- 3. 50% of each outgoing 1Gbps link (500Mbps) needs to be provisioned for Broadcast TV leaving the remaining 50% for Voice, Internet & VoD.
- 4. The required CAC needed per interface comes out to: 500Mbps/4Mbps = 125 mroutes

When limit is reached, router does not honor a new join
No explicit CAC-reject notification sent to user → black screen



300 channels offered

300 channels x 4Mbps = 1.2Gbps

entation\_ID © 2006 Cisco Systems, Inc. All rights reserved. Cisco Confidential

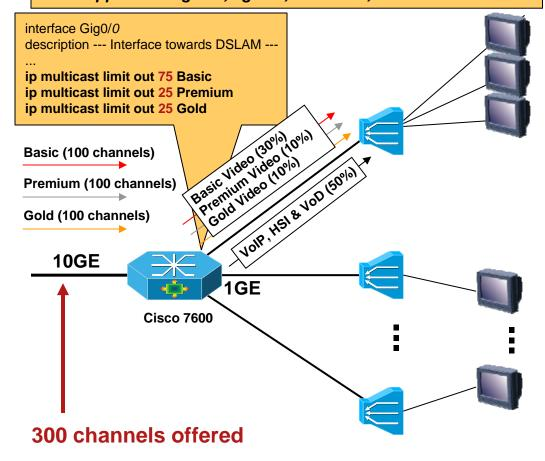
#### Cisco 7600 Multicast CAC

#### (Multiple) Per Interface Mroute State Limits

#### MCAC Use Case Phase 2

- 1. Say the total number of SDTV channels offered by a Service Provider is 300.
- 2. Each SDTV channel is ca. 4Mbps.
- 3. Service Provider will offer three TV bundles (Basic, Premium, Gold). Each bundle will have 100 channels.
- 4. 50% of each outgoing 1Gbps link (500Mbps) needs to be provisioned for Broadcast TV leaving the remaining 50% for Voice, Internet & VoD.
- 5. Within this provisioned 50%:
  - 60% will be for Basic (300Mbps)
  - 20% will be for Premium (100Mbps)
  - 20% will be for Gold (100Mbps)
- 6. The required CAC needed per interface comes out to:
  - Basic mroute limit = 300/4 = 75
  - Premium mroute limit = 100/4 = 25
  - Gold mroute limit = 100/4 = 25

Cisco IOS® Per Interface Mroute State Limit with support for ingress, egress, PIM/IGMP, ASM/SSM



300 channels x 4Mbps = 1.2Gbps

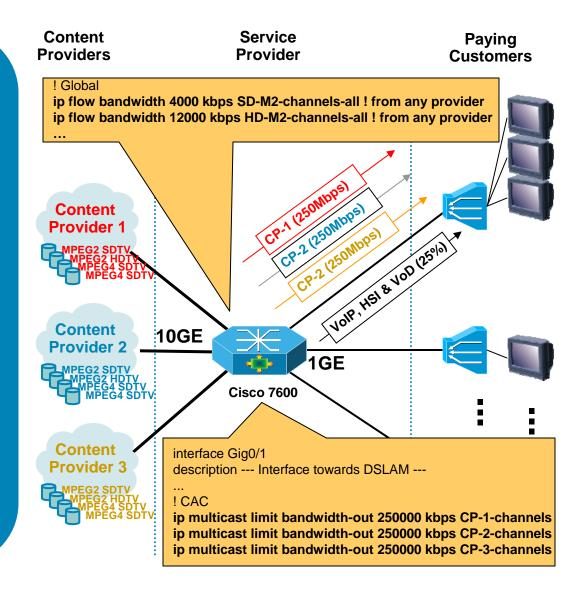
ntation\_ID © 2006 Cisco Systems, Inc. All rights reserved. Cisco Confidential 63

#### Cisco 7600 Multicast CAC

#### Cost factor for per-interface Mroute State Limits

#### MCAC Use Case Phase 3

- 1. Consider the following. Three Content Providers (CPs) are providing multicast content.
- 2. Multiple CP will have TV programs w/ different BW:
  - MPEG2 SDTV: 4 Mbps
  - MPEG2 HDTV: 12 Mbps
  - MPEG4 SDTV: 1.6 Mbps
  - MPEG4 HDTV: 6 Mbps
- 3. Service Provider (SP) would like to provision fair sharing of bandwidth between these three content providers to its consumers across 1Gbps links.
- 4. 250Mbps for each CP, 250 Mbps for Voice/Internet/VoD.
- 5. Simple extension of multicast limits: global cost factor config.



sentation\_ID © 2006 Cisco Systems, Inc. All rights reserved. Cisco Confidential 64

## Agenda

- Introduction and CAC Taxonomy
- Requirements and Business Case
- CAC Methods

Topology Unaware Off-Path Endpoint Measurement-Based Endpoint PCN-based Topology-Aware Off-Path On-Path RSVP On-Path Multicast

#### Case Studies

**Triple Play Provider: RSVP VoD CAC** 

Residential Broadband: BPM CAC for Voice and VoD

**PSTN Replacement: BPM CAC for Voice** 

Mobile Phone Trunking: RSVP Aggregation over MPLS TE

#### Conclusions

## Case Study EMEA Triple Play Provider: RSVP VoD CAC

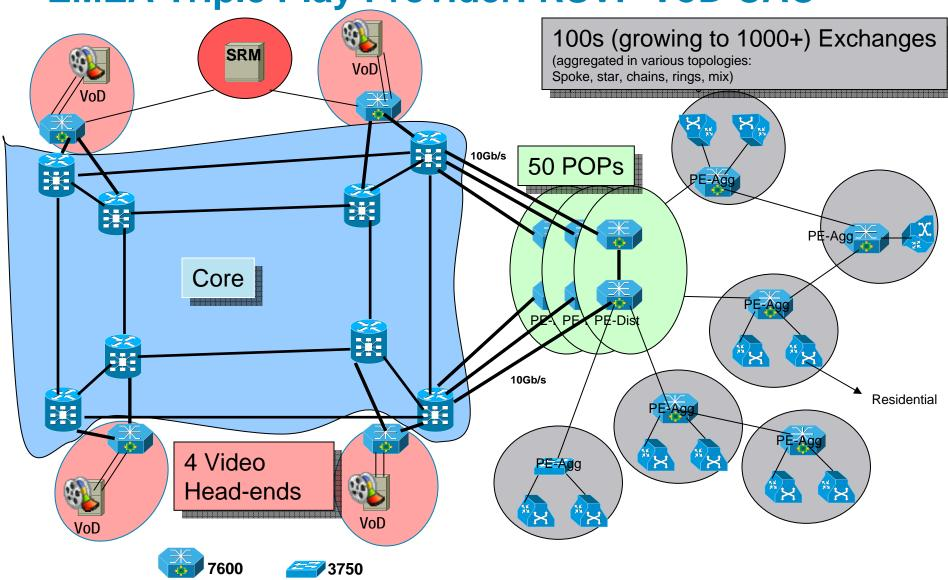
- 10 Gig/s National Core
- Extending own DSL Access Network via Local Loop Unbundling
- Upgrading Aggregation Network to cope with growth and new Triple Play services:

Metro links are a very important part of overall cost

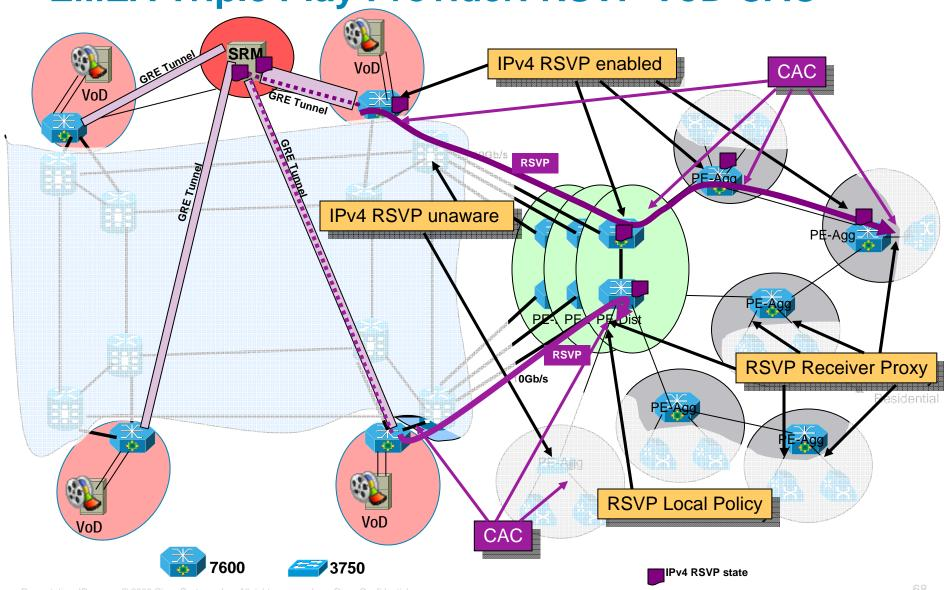
RSVP VoD CAC on 7600 allows controlled capacity planning and hence provides key savings

- VoD Service from 4 Video Head-ends
- Centralized Highly-Resilient Session Resource Manager (SRM)
- RSVP signaling handled by SRM

## **Case Study EMEA Triple Play Provider: RSVP VoD CAC**



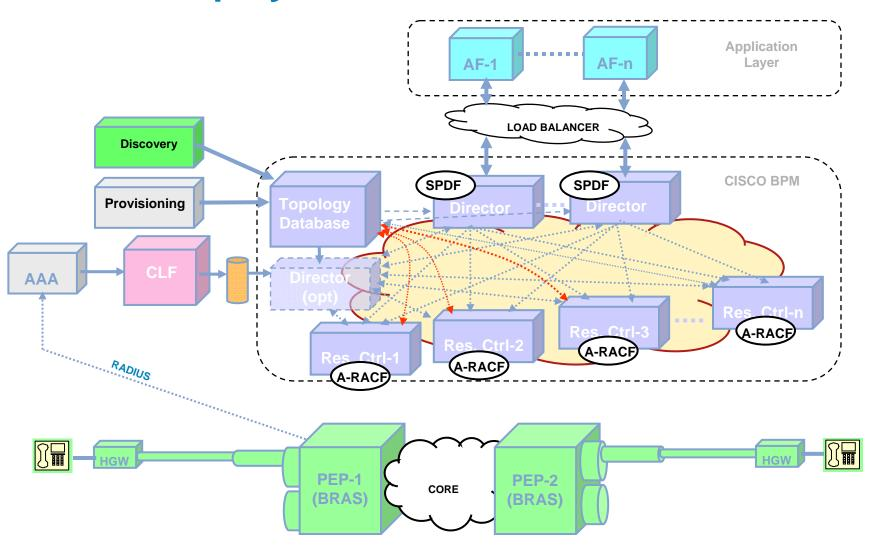
## **Case Study EMEA Triple Play Provider: RSVP VoD CAC**



### Case Study **EMEA Triple Play Provider: RSVP VoD CAC**

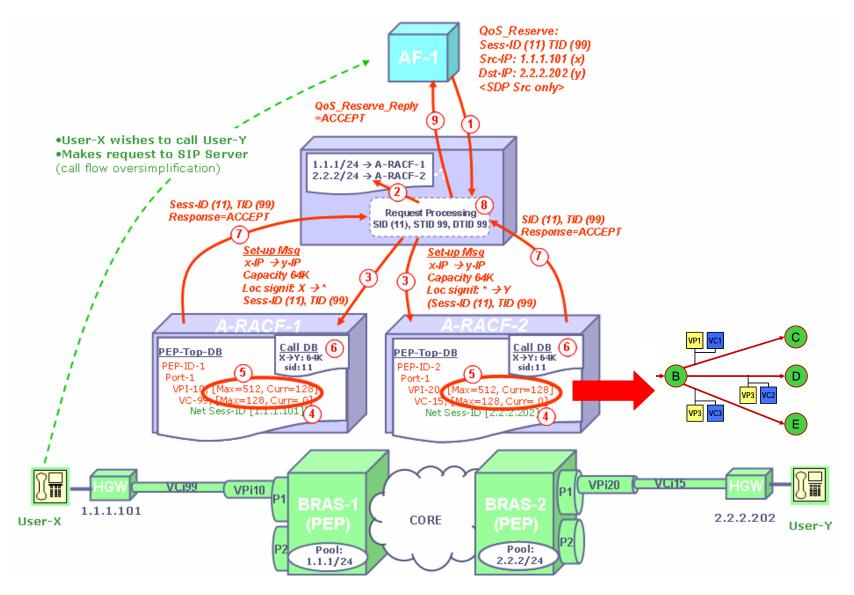
- Very strong business case for CAC for VoD on Aggregation
- RSVP on-path fitted best:
  - -Off-the box (no additional off-path server to operate, no systems integration for interfacing with Application)
  - -Easy operation in an evolving network (ie no reconfiguration when links added, topology changed, additional VoD Servers distributed in POPs)
  - -Solution ready for production deployment mid 07

## Case Study: BPM Residential Broadband CAC BPM Deployment Architecture



resentation\_ID © 2006 Cisco Systems, Inc. All rights reserved. Cisco Confidential

## Case Study: BPM Residential Broadband CAC VoIP CAC: ATM DSL access



resentation\_ID © 2006 Cisco Systems, Inc. All rights reserved. Cisco Confidential

## Case Study: BPM Residential Broadband CAC Abstract Representation of ATM Topology

 Topology stored as nodes and links – attributes may be associated with both

Stores capacity information for links and link hierarchies

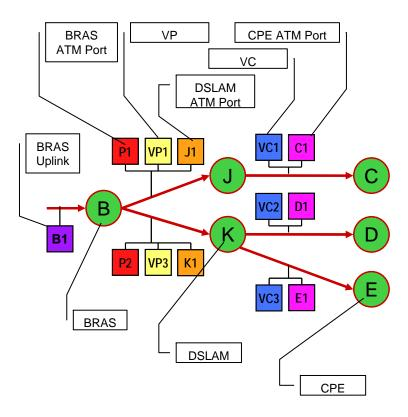
Captures relationships between nodes

- Associates physical topology (nodes, ports) to abstract topology (VP, VC)
- Number of ways of populating / modifying topology model

Discovery

External systems

Manually



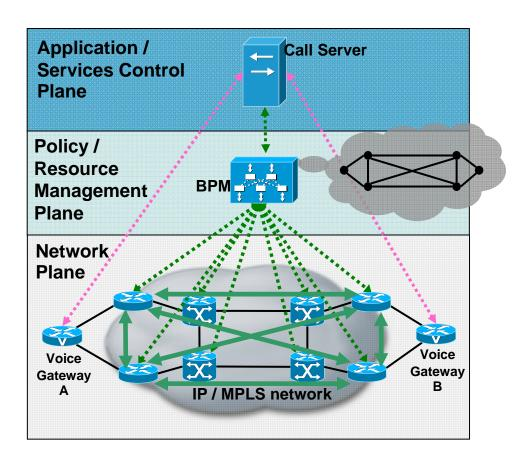
sentation\_ID © 2006 Cisco Systems, Inc. All rights reserved. Cisco Confidential

# Case Study: BPM Residential Broadband CAC

- Strong requirement for CAC in Aggregation because of overbooking of VP/VLAN
- BPM off-path best fit:
  - Can support CAC for L2 and L3, IP and MPLS
  - Can be applied to heterogeneous service environments
  - Can be integrated part of policy control solution
  - Supports ETSI / TISPAN requirements

# Case Study: BPM CAC for PSTN Replacement

- Based on core CAC work carried out by the MSF
- BPM tracks status of bandwidth resources (e.g. TE tunnels), interfaces to application/services and manages admission control decisions into available bandwidth
- MPLS TE tunnels provide an explicit routing and signalled CAC capability which can be used to keep core network behaviour and CAC decisions in lock step
- Available



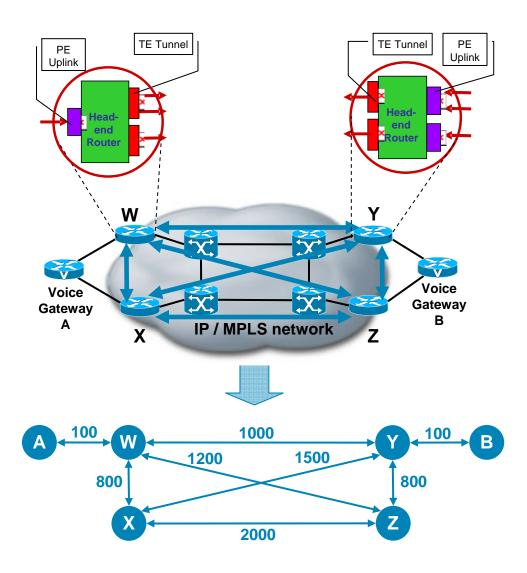
sentation\_ID © 2006 Cisco Systems, Inc. All rights reserved. Cisco Confidential

# Case Study: Off Path Core Admission Control TE Tunnel Modeling

BPM maintains an abstract view of network bandwidth resources:

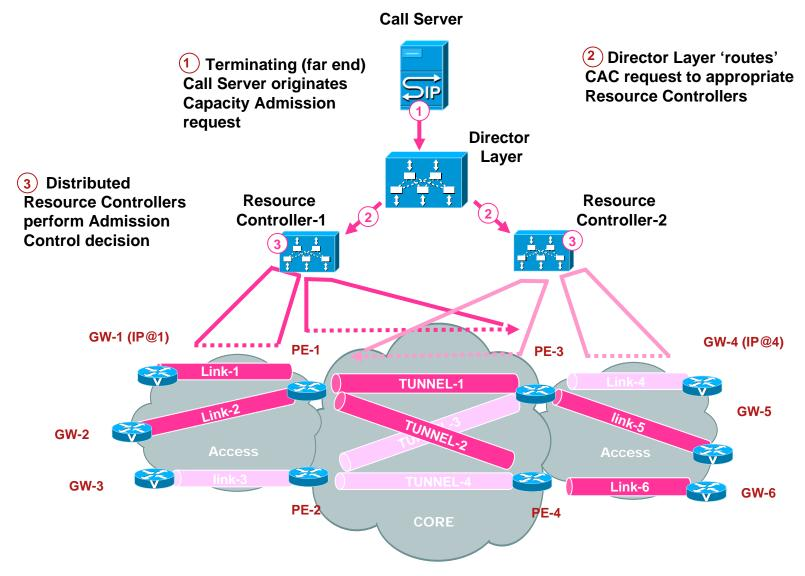
TE tunnel topology and

Access network bandwidth



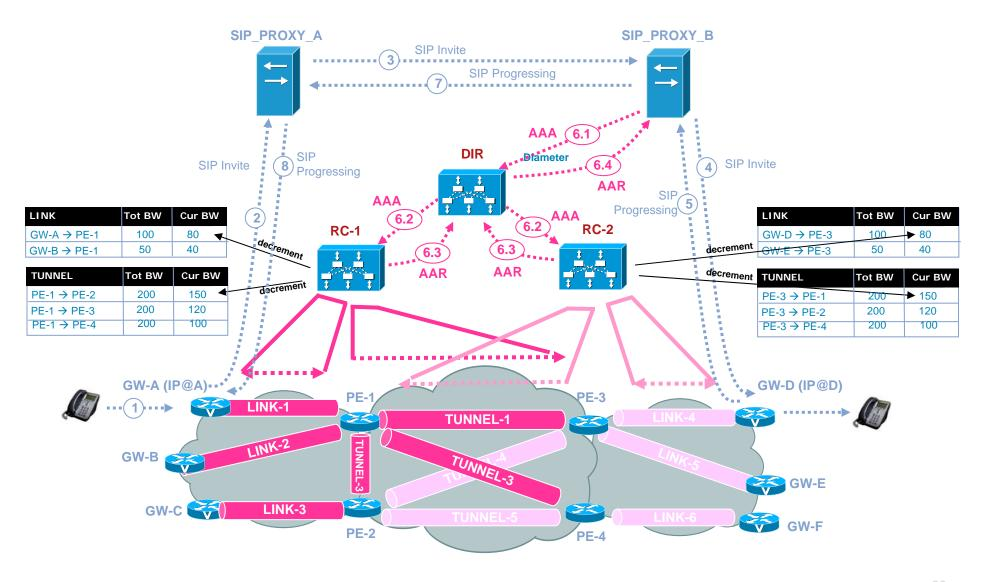
entation\_ID © 2006 Cisco Systems, Inc. All rights reserved. Cisco Confidential

# Case Study: BPM CAC for PSTN Replacement Hierarchical Deployment Architecture



tation\_ID © 2006 Cisco Systems, Inc. All rights reserved. Cisco Confidential

# Case Study: BPM CAC for PSTN Replacement MPLS TE for core CAC



esentation\_ID © 2006 Cisco Systems, Inc. All rights reserved. Cisco Confidential 80

# Case Study: BPM CAC for PSTN Replacement

#### TE Tunnel Sizing and Path Computation:

BPM is preconfigured with the size of statically configured, but dynamic signaled TE tunnels

BPM tracks tunnel status and controls admission decisions into available TE tunnel bandwidth accordingly

TE tunnel head-end routers are responsible for explicit path calculation, both for CAC and for bandwidth optimisation

In the future, will consider dynamic TE resizing by BPM based on current demand + global TE Tunnel reoptimization

# Case Study: BPM CAC for PSTN Replacement

- Strong requirement for CAC to cope for Multiple Failures scenarios
- BPM off-path best fit:

Does not require any special functionality on voice gateways

Could provide a solution for voice CAC with any Gq' compliant softswitch

Can be integrated part of policy control solution

Could apply policy in conjunction with admission control

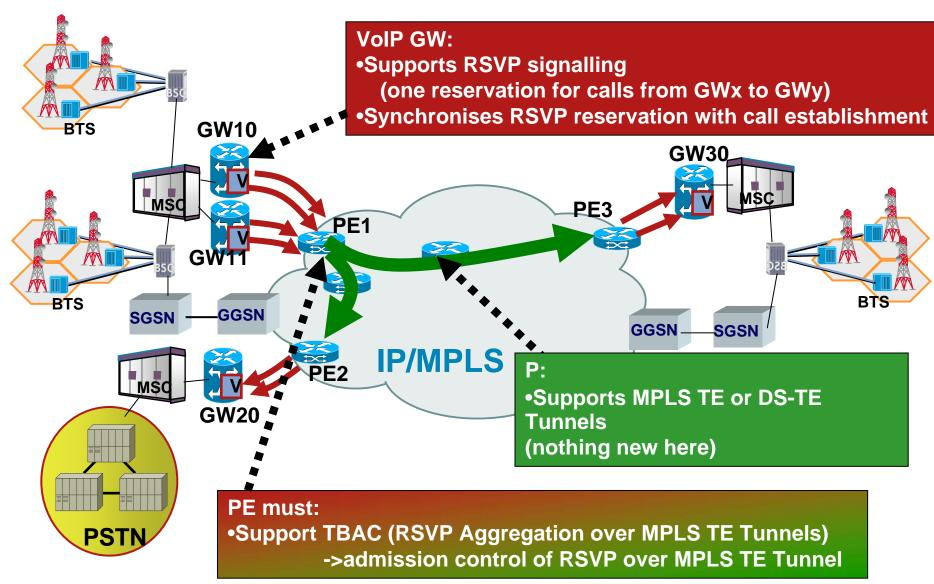
e.g. #1: if 90% of capacity used, only allow emergency calls

Supports MSF requirements

# Case Study: Mobile Phone Trunking

- Mobile Operator using Packet Core today
- Packetized Voice is transported over MPLS TE Tunnels which are dynamically resized by Head-ends based on measured load (Autobandwidth)
- In some cases, a given TE Tunnel can no longer be increased:
  - →Operator investigating methods to stop admitting new calls in that case
- Considering RSVP on-path solution:
  - RSVP pre-aggregate Signaling on Voice Trunk Gateways
  - RSVP Aggregation over TE Tunnels on PE (TBAC)
- Target deployment timeframe compatible with future implementation of RSVP on Voice GW and of TBAC on Cisco PEs

## **Case Study: Mobile Phone Trunking**



# Agenda

- Introduction and CAC Taxonomy
- Requirements and Business Case

#### CAC Methods

Topology Unaware Off-Path Endpoint Measurement-Based Endpoint PCN-based Topology-Aware Off-Path On-Path RSVP On-Path Multicast

#### Case Studies

**Triple Play Provider: RSVP VoD CAC** 

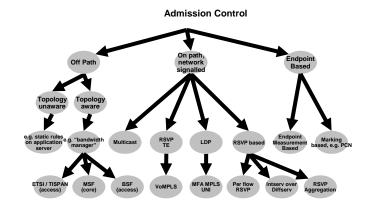
Residential Broadband: BPM CAC for Voice and VoD

**PSTN Replacement: BPM CAC for Voice** 

Mobile Phone Trunking: RSVP Aggregation over MPLS TE

#### Conclusions

### **Conclusions**



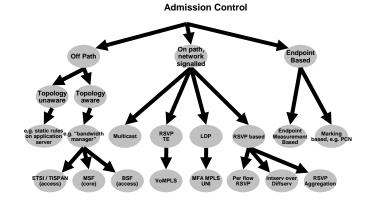
- Many potential methods to do CAC
- No single "one-size-fits-all" method
- Cisco aiming for industry leading implementation for the two main comprehensive methods:

On-Path (RSVP for unicast, Multicast Routing for Multicast)
Off-Path (Broadband Policy Manager)

Solutions ready for deployment in Production networks

### **Conclusions**

- Best method depends on actual environment
- Considerations include:



If pure Cisco IP/LDP based aggregation network architecture, on-path is well suited (TE based aggregation coming in next phase)

If RSVP-incapable 3rd party aggregation network equipment, or non-IP/LDP based access (eg pure L2 Ethernet Switching, VPLS), off-path approach may be better suited

If off-the box solution is important, on-path is attractive

If integration with Policy Management is important, off-path may be better suited at present

If topology is non-resilient, off-path may be well suited

. . .

### **Meet the Experts** IP and MPLS Infrastructure Evolution

- Andy Kessler **Technical Leader**
- Beau Williamson Consulting Engineer
- Benoit Lourdelet IP services Product manager
- Bertrand Duvivier Consulting Systems Engineer
- Bruce Davie Cisco Fellow
- Bruce Pinsky Distinguished Support Engineer













# **Meet the Experts IP and MPLS Infrastructure Evolution**

- Gunter Van de Velde Technical Leader
- John EvansDistinguished Systems Engineer
- Oliver BoehmerNetwork Consulting Engineer
- Patrice Bellagamba
   Consulting Engineer
- Shannon McFarland
   Technical Leader











### **Meet the Experts** IP and MPLS Infrastructure Evolution

Andres Gasson Consulting Systems Engineer



Steve Simlo **Consulting Engineer** 



Toerless Eckert Technical Leader




Dino Farinacci Cisco Fellow & Senior Software Engineer



# **Recommended Reading**

**BRKIPM -3007** 

MPLS **Fundamentals** 



**Available in the Cisco Company Store** 

Q & A



Presentation\_ID © 2006 Cisco Systems, Inc. All rights reserved. Cisco Confidential



sentation\_ID © 2006 Cisco Systems, Inc. All rights reserved. Cisco Confidential 93